TIPS VENDOR AGREEMENT

Between Federal Signal Corporation

and

(Company Name)

THE INTERLOCAL PURCHASING SYSTEM (TIPS),

a Department of Texas Education Service Center Region 8 for TIPS RFP 220105 Technology Solutions, Products and Services

General Information

The Vendor Agreement ("Agreement") made and entered into by and between The Interlocal Purchasing System (hereinafter "TIPS") a government cooperative purchasing program authorized by the Region 8 Education Service Center, having its principal place of business at 4845 US Hwy 271 North, Pittsburg, Texas 75686 and the TIPS Vendor. This Agreement consists of the provisions set forth below, including provisions of all attachments referenced herein. In the event of a conflict between the provisions set forth below and those contained in any attachment, the provisions set forth shall control unless otherwise agreed by the parties in writing and by signature and date on the attachment.

A Purchase Order ("PO"), Agreement or Contract is the TIPS Member's approval providing the authority to proceed with the negotiated delivery order under the Agreement. Special terms and conditions as agreed between the Vendor and TIPS Member should be added as addendums to the Purchase Order, Agreement or Contract. Items such as certificate of insurance, bonding requirements, small or disadvantaged business goals are some, but not all, of the possible addendums.

Terms and Conditions

Freight

All quotes to Members shall provide a line item for cost for freight or shipping regardless if there is a charge or not. If no charge for freight or shipping, indicate by stating "No Charge", "\$0", "included in price" or other similar indication. Otherwise, all shipping, freight or delivery changes shall be passed through to the TIPS Member at cost with no markup and said charges shall be agreed by the TIPS Member unless alternative shipping terms are agreed by TIPS as a result of the proposal award.

Warranty Conditions

All new supplies equipment and services shall include <u>manufacturer's minimum standard warranty</u> unless otherwise agreed to in writing. Vendor shall be legally permitted to sell all products offered for sale to TIPS Members if the offering is included in the Request for Proposal ("RFP") category. All goods proposed and sold shall be new unless clearly stated in writing.

Customer Support

The Vendor shall provide timely and accurate customer support for orders to TIPS Members as agreed by the Parties. Vendors shall respond to such requests within a commercially reasonable time after receipt of the request. If support and/or training is a line item sold or packaged with a sale, support shall be as agreed with the TIPS Member.

Agreements

Agreements for purchase will normally be put into effect by means of a contract, agreement, or purchase order(s) executed by authorized agents of the TIPS Member participating government entities, but other means of placing an order may be used at the Member's discretion. Vendor accepts and understands that when a purchase order or similar purchase document is sent from a customer through TIPS to the Vendor, TIPS is recording the purchase and verifying whether the purchase is within the parameters of the TIPS Contract only. Vendor agrees that TIPS is not a legal party to the purchase order or similar purchase document and TIPS is not responsible for identifying fraud, mistakes, or misrepresentations for the specific order. Vendor agrees that any purchase order or similar purchase document issued from a customer to Vendor, even when processed through TIPS, constitutes a legal contract between the customer and Vendor only. A Vendor that accepts a purchase order or similar purchase document and fulfills an order, even when processed through TIPS, is representing that the vendor has carefully reviewed the purchase order or similar purchase document for legality, authenticity, and accuracy.

Tax exempt status

Most TIPS Members are tax exempt and the related laws and/or regulations of the controlling jurisdiction(s) of the TIPS Member shall apply.

Assignments of Agreements

No assignment of this Agreement may be made without the prior notification of TIPS. Written approval of TIPS shall not be unreasonably withheld. Payment for delivered goods and services can only be made to the awarded Vendor, Vendor designated reseller or vendor assigned company.

Disclosures

- Vendor and TIPS affirm that he/she, or any authorized employees or agents, has not given, offered to
 give, nor intends to give at any time hereafter any economic opportunity, future employment, gift,
 loan, gratuity, special discount, trip, favor or service to a public servant in connection with this
 Agreement.
- Vendor shall attach, in writing, a complete description of any and all relationships that might be considered a conflict of interest in doing business with the TIPS program.
- The Vendor affirms that, to the best of his/her knowledge, the offer has been arrived at
 independently, and is submitted without collusion with anyone to obtain information or gain any
 favoritism that would in any way limit competition or give an unfair advantage over other vendors in
 the award of this Agreement.

Term of Agreement and Renewals

The Agreement with TIPS is for approximately five (5) years with an option for renewal for an additional one (1) consecutive year. If TIPS offers the renewal extension year, the Vendor will be notified by email to the primary contact of the awarded Vendor and shall be deemed accepted by the Vendor unless the awarded Vendor notifies TIPS of its objection to the additional term. TIPS may or may not exercise the available extension(s) provided in the original solicitation beyond the base five-year term. Whether or not to offer the extension is at the sole discretion of TIPS.

"Start Date" for Term Calculation Purposes Only: Regardless of actual award/effective date of Contract, for Agreement "term" calculation purposes only, the Agreement "start date" is the last day of the month that

Award Notifications are anticipated as published in the Solicitation.

Example: If the anticipated award date published in the Solicitation is May 22, 2020 but extended negotiations delay award until June 27, 2020 the end date of the resulting initial "five-year" term Agreement, (which is subject to an extension(s)) will still be May 31, 2025 in this example.

"Termination Date": The scheduled Agreement "termination date" shall be the last day of the month of the month of the Original Solicitation's Anticipated Award Date plus five years.

Example: If the original term is approximately five years, and the solicitation provides an anticipated award date of May 22, 2020, the expiration date of the original five-year term shall be May 31, 2025 in this example.

Extensions: Any extensions of the original term shall begin on the next day after the day the original term expires.

Example Following the Previous Example: If TIPS offers a one-year extension, the expiration of the extended term shall be May 31, 2026 in this example.

TIPS may offer to extend Vendor Agreements to the fullest extent the original Solicitation permits.

TIPS reserves the right to solicit proposals at any time it is in the best interest of TIPS and/or its members.

Automatic Renewal Clauses Incorporated in Awarded Vendor Agreements with TIPS Members Resulting from the Solicitation and with the Vendor Named in this Agreement.

No Agreement for goods or services with a TIPS Member by the awarded vendor named in this Agreement that results from the solicitation award named in this Agreement, may incorporate an automatic renewal clause that exceeds month to month terms with which the TIPS Member must comply. All renewal terms incorporated in an Agreement by the vendor with the TIPS Member shall only be valid and enforceable when the vendor receives written confirmation by purchase order, executed Agreement or other written instruction issued by the TIPS Member for any renewal period. The purpose of this clause is to avoid a TIPS Member inadvertently renewing an Agreement during a period in which the governing body of the TIPS Member has not properly appropriated and budgeted the funds to satisfy the Agreement renewal. This term is not negotiable and any Agreement between a TIPS Member and a TIPS awarded vendor with an automatic renewal clause that conflicts with these terms is rendered void and unenforceable.

Shipments

The Vendor shall ship, deliver or provide ordered products or services within a commercially reasonable time after the receipt of the order from the TIPS Member. If a delay in said delivery is anticipated, the Vendor shall notify TIPS Member as to why delivery is delayed and shall provide an estimated time for completion of the order. TIPS or the requesting entity may cancel the order if estimated delivery time is not acceptable or not as agreed by the parties.

Invoices

Each invoice or pay request shall include the TIPS Member's purchase order number or other identifying designation as provided in the order by the TIPS Member. If applicable, the shipment tracking number or pertinent information for verification of TIPS Member receipt shall be made available upon request.

Payments

The TIPS Member will make payments directly to the Vendor, the Vendor Assigned Dealer or as agreed by the Vendor and the TIPS Member after receiving invoice and in compliance with applicable payment statute(s), whichever is the greater time or as otherwise provided by an agreement of the parties.

Pricing

Price increases will be honored according to the terms of the solicitation. All pricing submitted to TIPS shall include the participation fee, as provided in the solicitation, to be remitted to TIPS by the Vendor will not show adding the fee to the invoice presented to TIPS Member customer.

Participation Fees and Reporting of Sales to TIPS by Vendor

The Participation Fee that was published as part of the Solicitation and the fee published is the legally effective fee, along with any fee conditions stated in the Solicitation. Collection of the fees by TIPS is required under Texas Government Code §791.011 Et seq. Fees are due on all TIPS purchases reported by either Vendor or Member. Fees are due to TIPS upon payment by the Member to the Vendor, Reseller or Vendor Assigned Dealer. Vendor, Reseller or Vendor Assigned Dealer agrees that the participation fee is due to TIPS for all Agreement sales immediately upon receipt of payment including partial payment, from the Member Entity and must be paid to TIPS at least on a monthly basis, specifically within 31 calendar days of receipt of payment, if not more frequently, or as otherwise agreed by TIPS in writing and signed by an authorized signatory of TIPS. Thus, when an awarded Vendor, Reseller or Vendor Assigned Dealer receives any amount of payment, even partial payment, for a TIPS sale, the legally effective fee for that amount is immediately due to TIPS from the Vendor and fees due to TIPS should be paid at least on a monthly basis, specifically within 31 calendar days of receipt of payment, if not more frequently.

Reporting of Sales to TIPS by Vendor

Vendor is required to report all sales under the TIPS contract to TIPS. When a public entity initiates a purchase with a TIPS Awarded Vendor, if the Member inquires verbally or in writing whether the Vendor holds a TIPS Contract, it is the duty of the Vendor to verify whether or not the Member is seeking a TIPS purchase. Once verified, the Vendor must include the TIPS Contract number on any communications and related sales documents exchanged with the TIPS Member entity. To report sales, the Vendor must login to the TIPS Vendor Portal online at https://www.tips-usa.com/vendors_form.cfm and click on the PO's and Payments tab. Pages 3-7 of the Vendor Portal User Guide will walk you through the process of reporting sales to TIPS. Please refer to the TIPS Accounting FAQ's for more information about reporting sales and if you have further questions, contact the Accounting Team at accounting@tips-usa.com. The Vendor or vendor assigned dealers are responsible for keeping record of all sales that go through the TIPS Agreement and submitting same to TIPS. Failure to render the participation fee to TIPS shall constitute a breach of this agreement with our parent governmental entity, Texas Education Service Center Region 8, as established by the Texas legislature and shall be grounds for termination of this agreement and any other agreement held with TIPS and possible legal action. Any overpayment of participation fees to TIPS by a Vendor will be refunded to the Vendor within ninety (90) days of receipt of notification if TIPS receives written notification of the overpayment not later than the expiration of six (6) months from the date of overpayment and TIPS determines that the amount was not legally due to TIPS pursuant to this agreement and applicable law. It is the Vendor's responsibility to identify which sales are TIPS Agreement sales and pay the correct participation fee due for TIPS Agreement sales. Any notification of overpayment received by TIPS after the expiration of six (6) months from the date of overpayment will be non-refundable. Region 8 ESC and TIPS reserve the right to extend the six (6) month deadline to notify if approved by the Region 8 ESC Board of Directors. TIPS reserves all rights under the law to collect the fees due. Please contact TIPS at tips@tips-usa.com or call (866) 839-8477 if you have questions about paying fees.

Indemnity

The Vendor agrees to indemnify and hold harmless and defend TIPS, TIPS Member(s), officers and employees from and against all claims and suits by third parties for damages, injuries to persons (including death), property damages, losses, and expenses including court costs and reasonable attorney's fees, arising out of, or resulting from, Vendor's performance under this Agreement, including all such causes of action based upon common, constitutional, or statutory law, or based in whole or in part, upon allegations of negligent or intentional acts on the part of the Vendor, its officers, employees, agents, subcontractors, licensees, or invitees. Parties found liable shall pay their proportionate share of damages as agreed by the parties or as ordered by a court of competent jurisdiction over the case. NO LIMITATION OF LIABILITY FOR DAMAGES FOR PERSONAL INJURY OR PROPERTY DAMAGE ARE PERMITTED OR AGREED BY TIPS/ESC REGION 8. Per Texas Education Code §44.032(f), and pursuant to its requirements only, reasonable Attorney's fees are recoverable by the prevailing party in any dispute resulting in litigation.

State of Texas Franchise Tax

By signature hereon, the Vendor hereby certifies that he/she is not currently delinquent in the payment of any franchise taxes owed the State of Texas under Chapter 171, Tax Code.

Miscellaneous

The Vendor acknowledges and agrees that continued participation in TIPS is subject to TIPS sole discretion and that any Vendor may be removed from the participation in the Program at any time with or without cause. Nothing in the Agreement or in any other communication between TIPS and the Vendor may be construed as a guarantee that TIPS or TIPS Members will submit any orders at any time. TIPS reserves the right to request additional proposals for items or services already on Agreement at any time.

Purchase Order Pricing/Product Deviation

If a deviation of pricing/product on a Purchase Order or contract modification occurs between the Vendor and the TIPS Member, TIPS must be notified within five (5) business days of receipt of change order.

Termination for Convenience of TIPS Agreement Only

TIPS reserves the right to terminate this agreement for cause or no cause for convenience with a thirty (30) days prior written notice. Termination for convenience is conditionally required under Federal Regulations 2 CFR part 200 if the customer is using federal funds for the procurement. All purchase orders presented to the Vendor, but not fulfilled by the Vendor, by a TIPS Member prior to the actual termination of this agreement shall be honored at the option of the TIPS Member. The awarded Vendor may terminate the agreement with ninety (90) days prior written notice to TIPS 4845 US Hwy North, Pittsburg, Texas 75686. The vendor will be paid for goods and services delivered prior to the termination provided that the goods and services were delivered in accordance with the terms and conditions of the terminated agreement. This termination clause does not affect the sales agreements executed by the Vendor and the TIPS Member customer pursuant to this agreement. TIPS Members may negotiate a termination for convenience clause that meets the needs of the transaction based on applicable factors, such as funding sources or other needs.

TIPS Member Purchasing Procedures

Usually, purchase orders or their equal are issued by participating TIPS Member to the awarded vendor and should indicate on the order that the purchase is per the applicable TIPS Agreement Number. Orders are typically emailed to TIPS at tipspo@tips-usa.com.

- Awarded Vendor delivers goods/services directly to the participating member.
- Awarded Vendor invoices the participating TIPS Member directly.

- Awarded Vendor receives payment directly from the participating member.
- Fees are due to TIPS upon payment by the Member to the Vendor. Vendor agrees to pay the participation fee to TIPS for all Agreement sales upon receipt of payment including partial payment, from the Member Entity or as otherwise agreed by TIPS in writing and signed by an authorized signatory of TIPS.

Licenses

Awarded Vendor shall maintain, in current status, all federal, state and local licenses, bonds and permits required for the operation of the business conducted by awarded Vendor. Awarded Vendor shall remain reasonably fully informed of and in compliance with all ordinances and regulations pertaining to the lawful provision of goods or services under the Agreement. TIPS and TIPS Members reserves the right to stop work and/or cancel an order or terminate this or any other sales Agreement of any awarded Vendor whose license(s) required for performance under this Agreement have expired, lapsed, are suspended or terminated subject to a 30-day cure period unless prohibited by applicable statue or regulation.

Novation

If awarded Vendor sells or transfers all assets, rights or the entire portion of the assets or rights required to perform this Agreement, a successor in interest must guarantee to perform all obligations under this Agreement. A simple change of name agreement will not change the Agreement obligations of awarded vendor. TIPS will consider Contract Assignments on a case by case basis. TIPS must be notified within five (5) business days of the transfer of assets or rights.

Site Requirements (only when applicable to service or job)

Cleanup: When performing work on site at a TIPS Member's property, awarded Vendor shall clean up and remove all debris and rubbish resulting from their work as required or directed by TIPS Member or as agreed by the parties. Upon completion of work, the premises shall be left in good repair and an orderly, neat, clean and unobstructed condition.

Preparation: Awarded Vendor shall not begin a project for which TIPS Member has not prepared the site, unless awarded Vendor does the preparation work at no cost, or until TIPS Member includes the cost of site preparation in a purchase order. Site preparation includes, but is not limited to: moving furniture, installing wiring for networks or power, and similar pre-installation requirements.

Registered sex offender restrictions: For work to be performed at schools, awarded Vendor agrees that no employee of a subcontractor who has been adjudicated to be a registered sex offender will perform work at any time when students are, or reasonably expected to be, present unless otherwise agreed by the TIPS Member. Awarded Vendor agrees that a violation of this condition shall be considered a material breach and may result in the cancellation of the purchase order at the TIPS Member's discretion. Awarded Vendor must identify any additional costs associated with compliance of this term. If no costs are specified, compliance with this term will be provided at no additional charge. Safety measures: Awarded Vendor shall take all reasonable precautions for the safety of employees on the worksite, and shall erect and properly maintain all necessary safeguards for protection of workers and the public. Awarded Vendor shall post warning signs against all hazards created by the operation and work in progress. Proper precautions shall be taken pursuant to state law and standard practices to protect workers, general public and existing structures from injury or damage.

Safety Measures

Awarded Vendor shall take all reasonable precautions for the safety of employees on the worksite, and shall erect and properly maintain all necessary safeguards for protection of workers and the public. Awarded vendor shall post warning signs against all hazards created by the operation and work in progress. Proper precautions shall be taken pursuant to state law and standard practices to protect workers, general public

and existing structures from injury or damage.

Smoking

Persons working under Agreement shall adhere to the TIPS Member's or local smoking statutes, codes or policies.

Marketing

Awarded Vendor agrees to allow TIPS to use their name and logo within TIPS website, marketing materials and advertisement subject to any reasonable restrictions provided to TIPS in the Proposal to the Solicitation. The Vendor may submit an acceptable use directive for Vendor's names and logos with which TIPS agrees to comply. Any use of TIPS name and logo or any form of publicity, inclusive of press release, regarding this Agreement by awarded vendor must have prior approval from TIPS which will not be unreasonably withheld. Request may be made by email to TIPS@TIPS-USA.COM.

Supplemental Agreements

The TIPS Member entity participating in the TIPS Agreement and awarded Vendor may enter into a separate Supplemental Agreement or contract to further define the level of service requirements over and above the minimum defined in this Agreement such as but not limited to, invoice requirements, ordering requirements, specialized delivery, etc. Any Supplemental Agreement or contract developed as a result of this Agreement is exclusively between the TIPS Member entity customer and the Vendor. TIPS, its agents, TIPS Members and employees not a party to the Supplemental Agreement with the TIPS Member customer, shall not be made party to any claim for breach of such agreement unless named and agreed by the Party in question in writing in the agreement. If a Vendor submitting a Proposal requires TIPS and/or TIPS Member to sign an additional agreement, those agreements shall comply with the award made by TIPS to the Vendor. Supplemental Vendor's Agreement documents may not become part of TIPS' Agreement with Vendor unless and until an authorized representative of TIPS reviews and approves it. TIPS review and approval may be at any time during the life of this Vendor Agreement. TIPS permits TIPS Members to negotiate additional terms and conditions with the Vendor for the provision of goods or services under the Vendor's TIPS Agreement so long as they do not materially conflict with this Agreement.

Survival Clause

All applicable sales, leases, Supplemental Agreements, contracts, software license agreements, warranties or service agreements that were entered into between Vendor and TIPS or the TIPS Member Customer under the terms and conditions of this Agreement shall survive the expiration or termination of this Agreement. All Orders, Purchase Orders issued or contracts executed by TIPS or a TIPS Member and accepted by the Vendor prior to the expiration or termination of this agreement, shall survive expiration or termination of the Agreement, subject to previously agreed terms and conditions agreed by the parties or as otherwise specified herein relating to termination of this agreement.

Legal obligations

It is the responding Vendor's responsibility to be aware of and comply with all local, state and federal laws governing the sale of products/services identified in the applicable Solicitation that resulted in this Vendor Agreement and any awarded Agreement thereof. Applicable laws and regulations must be followed even if not specifically identified herein.

Audit rights

Due to transparency statutes and public accountability requirements of TIPS and TIPS Members', the awarded Vendor shall, at their sole expense, maintain appropriate due diligence of all purchases made by

TIPS Member that utilizes this Agreement. TIPS and Region 8 ESC each reserve the right to audit the accounting of TIPS related purchases for a period of three (3) years from the time such purchases are made. This audit right shall survive termination of this Agreement for a period of one (1) year from the effective date of termination. In order to ensure and confirm compliance with this agreement, TIPS shall have authority to conduct audits of Awarded Vendor's pricing or TIPS transaction documentation with TIPS Members with 30 days' notice unless the audit is ordered by a Court Order or by a Government Agency with authority to do so without notice. Notwithstanding the foregoing, in the event that TIPS is made aware of any pricing being offered to eligible entities that is materially inconsistent with the pricing under this agreement, TIPS shall have the ability to conduct the audit internally or may engage a third-party auditing firm to investigate any possible non-compliant conduct or may terminate the Agreement according to the terms of this Agreement. In the event of an audit, the requested materials shall be reasonably provided in the time, format and at the location acceptable to Region 8 ESC or TIPS. TIPS agrees not to perform a random audit the TIPS transaction documentation more than once per calendar year, but reserves the right to audit for just cause or as required by any governmental agency or court with regulatory authority over TIPS or the TIPS Member.

Force Majeure

If by reason of Force Majeure, either party hereto shall be rendered unable wholly or in part to carry out its obligations under this Agreement then such party shall give notice and full particulars of Force Majeure in writing to the other party within a reasonable time after occurrence of the event or cause relied upon, and the obligation of the party giving such notice, so far as it is affected by such Force Majeure, shall be suspended during the continuance of the inability then claimed, except as hereinafter provided, but for no longer period, and such party shall endeavor to remove or overcome such inability with all reasonable dispatch.

Choice of Law

The Agreement between the Vendor and TIPS/ESC Region 8 and any addenda or other additions resulting from this procurement process, however described, shall be governed by, construed and enforced in accordance with the laws of the State of Texas, regardless of any conflict of laws principles.

Venue, Jurisdiction and Service of Process

Any Proceeding arising out of or relating to this procurement process or any contract issued by TIPS resulting from or any contemplated transaction shall be brought in a court of competent jurisdiction in Camp County, Texas and each of the parties irrevocably submits to the exclusive jurisdiction of said court in any such proceeding, waives any objection it may now or hereafter have to venue or to convenience of forum, agrees that all claims in respect of the Proceeding shall be heard and determined only in any such court, and agrees not to bring any proceeding arising out of or relating to this procurement process or any contract resulting from or any contemplated transaction in any other court. The parties agree that either or both of them may file a copy of this paragraph with any court as written evidence of the knowing, voluntary and freely bargained for agreement between the parties irrevocably to waive any objections to venue or to convenience of forum. Process in any Proceeding referred to in the first sentence of this Section may be served on any party anywhere in the world. Venue for any dispute resolution process, other than litigation, between TIPS and the Vendor shall be located in Camp or Titus County, Texas.

Project Delivery Order Procedures

The TIPS Member having approved and signed an interlocal agreement, or other TIPS Membership document, may make a request of the awarded Vendor under this Agreement when the TIPS Member desires goods or services awarded to the Vendor. Notification may occur via phone, the web, courier, email, fax, or

in person. Upon notification of a pending request, the awarded Vendor shall acknowledge the TIPS Member's request as soon as possible, but must make contact with the TIPS Member within two working days.

Status of TIPS Members as Related to This Agreement

TIPS Members stand in the place of TIPS as related to this agreement and have the same access to the proposal information and all related documents. TIPS Members have all the same rights under the awarded Agreement as TIPS.

Vendor's Resellers as Related to This Agreement

Vendor's Named Resellers ("Resellers") under this Agreement shall comply with all terms and conditions of this agreement and all addenda or incorporated documents. All actions related to sales by Authorized Vendor's Resellers under this Agreement are the responsibility of the awarded Vendor. If Resellers fail to report sales to TIPS under your Agreement, the awarded Vendor is responsible for their contractual failures and shall be billed for the fees. The awarded Vendor may then recover the fees from their named reseller.

Support Requirements

If there is a dispute between the awarded Vendor and TIPS Member, TIPS or its representatives may, at TIPS sole discretion, assist in conflict resolution if requested by either party. TIPS, or its representatives, reserves the right to inspect any project and audit the awarded Vendor's TIPS project files, documentation and correspondence related to the requesting TIPS Member's order. If there are confidentiality requirements by either party, TIPS shall comply to the extent permitted by law.

Incorporation of Solicitation

The TIPS Solicitation which resulted in this Vendor Agreement, whether a Request for Proposals, the Request for Competitive Sealed Proposals or Request for Qualifications solicitation, or other, the Vendor's response to same and all associated documents and forms made part of the solicitation process, including any addenda, are hereby incorporated by reference into this Agreement as if copied verbatim.

SECTION HEADERS OR TITLES

THE SECTON HEADERS OR TITLES WITHIN THIS DOCUMENT ARE MERELY GUIDES FOR CONVENIENCE AND ARE NOT FOR CLASSIFICATION OR LIMITING OF THE RESPONSIBILITES OF THE PARTIES TO THIS DOCUMENT.

STATUTORY REQUIREMENTS

Texas governmental entities are prohibited from doing business with companies that fail to certify to this condition as required by Texas Government Code Sec. 2270.

By executing this agreement, you certify that you are authorized to bind the undersigned Vendor and that your company (1) does not boycott Israel; and (2) will not boycott Israel during the term of the Agreement.

You certify that your company is not listed on and does not and will not do business with companies that are on the Texas Comptroller of Public Accounts list of Designated Foreign Terrorists Organizations per Texas Gov't Code 2270.0153 found at https://comptroller.texas.gov/purchasing/docs/foreign-terrorist.pdf

You certify that if the certified statements above become untrue at any time during the life of this Agreement that the Vendor will notify TIPS within three (3) business day of the change by a letter on Vendor's letterhead from and signed by an authorized representative of the Vendor stating the non-compliance decision and the

TIPS Agreement number and description at:

Attention: General Counsel ESC Region 8/The Interlocal Purchasing System (TIPS) 4845 Highway 271 North Pittsburg, TX,75686 And by an email sent to bids@tips-usa.com

Insurance Requirements

The undersigned Vendor agrees to maintain the below minimum insurance requirements for TIPS Contract Holders:

General Liability
Automobile Liability
Workers' Compensation

Umbrella Liability

\$1,000,000 each Occurrence/ Aggregate \$300,000 Includes owned, hired & non-owned Statutory limits for the jurisdiction in which the Vendor performs under this Agreement.

\$1,000,000

When the Vendor or its subcontractors are liable for any damages or claims, the Vendor's policy, when the Vendor is responsible for the claim, must be primary over any other valid and collectible insurance carried by the Member. Any immunity available to TIPS or TIPS Members shall not be used as a defense by the contractor's insurance policy. The coverages and limits are to be considered minimum requirements and in no way limit the liability of the Vendor(s). Insurance shall be written by a carrier with an A-; VII or better rating in accordance with current A.M. Best Key Rating Guide. Only deductibles applicable to property damage are acceptable, unless proof of retention funds to cover said deductibles is provided. "Claims made" policies will not be accepted. Vendor's required minimum coverage shall not be suspended, voided, cancelled, non-renewed or reduced in coverage or in limits unless replaced by a policy that provides the minimum required coverage except after thirty (30) days prior written notice by certified mail, return receipt requested has been given to TIPS or the TIPS Member if a project or pending delivery of an order is ongoing. Upon request, certified copies of all insurance policies shall be furnished to the TIPS or the TIPS Member.

Special Terms and Conditions

- Orders: All Vendor orders received from TIPS Members must be emailed to TIPS at tipspo@tips-usa.com. Should a TIPS Member send an order directly to the Vendor, it is the Vendor's responsibility to forward a copy of the order to TIPS at the email above within 3 business days and confirm its receipt with TIPS.
- Vendor Encouraging Members to bypass TIPS agreement: Encouraging TIPS Members to purchase
 directly from the Vendor or through another agreement, when the Member has requested using the
 TIPS cooperative Agreement or price, and thereby bypassing the TIPS Agreement is a violation of the
 terms and conditions of this Agreement and will result in removal of the Vendor from the TIPS
 Program.
- Order Confirmation: All TIPS Member Agreement orders are approved daily by TIPS and sent to the Vendor. The Vendor should confirm receipt of orders to the TIPS Member (customer) within 3 business days.
- Vendor custom website for TIPS: If Vendor is hosting a custom TIPS website, updated pricing when

- effective. TIPS shall be notified when prices change in accordance with the award.
- Back Ordered Products: If product is not expected to ship within the time provided to the TIPS Member by the Vendor, the Member is to be notified within 3 business days and appropriate action taken based on customer request.

The TIPS Vendor Agreement Signature Page is inserted here.

TIPS Vendor Agreement Signature Form

RFP 220105 Technology Solutions, Products and Services

Company Name Federal Signal Corporation				
Address 2645 Federal Signal Drive				
City University Park State IL Zip 60484				
Phone 708-534-3400 Fax				
Email of Authorized Representative bgambrel@fedsig.com				
Name of Authorized Representative Brent Gambrel				
Title VP/GM Systems				
Signature of Authorized Representative But Hambul				
Date				
TIPS Authorized Representative Name				
Title Executive Director				
TIPS Authorized Representative Signature				
TIPS Authorized Representative Signature				
Date 5-25-2022				

NOTICE TO MEMBERS REGARDING ATTRIBUTE RESPONSES

TIPS VENDORS RESPOND TO ATTRIBUTE QUESTIONS AS PART OF TIPS COMPETITIVE SOLICITATION PROCESS. THE VENDOR'S RESPONSES TO ATTRIBUTE QUESTIONS ARE INCLUDED HEREIN AS "SUPPLIER RESPONSE." PLEASE BE ADVISED THAT DEVIATIONS, IF ANY, IN VENDOR'S RESPONSE TO ATTRIBUTE QUESTIONS MAY NOT REFLECT VENDOR'S FINAL ATTRIBUTE RESPONSE, WHICH IS SUBJECT TO NEGOTIATIONS PRIOR TO AWARD. PLEASE CONTACT THE TIPS OFFICE AT 866-839-8477 WITH QUESTIONS OR CONCERNS REGARDING VENDOR ATTRIBUTE RESPONSE DEVIATIONS. PLEASE KEEP IN MIND THAT TIPS DOES NOT PROVIDE LEGAL COUNSEL TO MEMBERS. TIPS RECOMMENDS THAT YOU CONSULT YOUR LEGAL COUNSEL WHEN EXECUTING CONTRACTS WITH OR MAKING PURCHASES FROM TIPS VENDORS.



220105 Addendum 1 Federal Signal Corporation Supplier Response

Event Information

Number: 220105 Addendum 1

Title: Technology Solutions, Products and Services

Type: Request for Proposal

Issue Date: 1/6/2022

Deadline: 2/18/2022 03:00 PM (CT)

Notes: IF YOU ALREADY HOLD TIPS CONTRACT 200105

TECHNOLOGY SOLUTIONS, PRODUCTS AND SERVICES ("200105") OR 210101 TECHNOLOGY SOLUTIONS, PRODUCTS AND SERVICES ("210101"), YOU DO NOT NEED TO RESPOND TO THIS SOLICITATION UNLESS YOU WISH TO REPLACE 200105 OR 210101 AT THIS TIME. IF YOU HOLD 200105 OR 210101, CHOOSE TO RESPOND HEREIN, AND ARE AWARDED ON THIS CONTRACT, YOUR 200105 OR 2101101 WILL BE TERMINATED AND REPLACED BY THIS CONTRACT.

IF YOU HOLD ANY OF THE FOLLOWING TIPS CONTRACTS AND YOU DO NOT HOLD 200105 OR 2101101, PER TIPS PRIOR NOTIFICATION, YOU MUST RESPOND TO THIS SOLICITATION BECAUSE YOUR SPECIFIC CONTRACT IS BEING CONSOLIDATED INTO OR REPLACED BY THIS CONTRACT.

TIPS 190103 Web and Cloud Computing Services

TIPS 181203 Management Software and Services

TIPS 181204 Notification Systems

TIPS RESERVES THE RIGHT TO ISSUE, REBID, OR CANCEL ANY PLANNED SOLICITATIONS AT ANY TIME AS NECESSARY FOR THE NEEDS OF TIPS, TIPS VENDORS, AND TIPS MEMBERS.

Contact Information

Address: Region 8 Education Service Center

4845 US Highway 271 North

Pittsburg, TX 75686

Phone: +1 (866) 839-8477 Email: bids@tips-usa.com

Page 2 of 29 pages Vendor: Federal Signal Corporation 220105 Addendum 1

Federal Signal Corporation Information

Address: 2645 Federal Signal Drive

University Park, IL 60484

Phone: (708) 534-3400 Fax: (708) 534-4874 Toll Free: (800) 548-7229

Web Address: www.federalsignal.com

By submitting your response, you certify that you are authorized to represent and bind your company.

Katelyn Roe kroe@fedsig.com
Signature Email

Submitted at 2/17/2022 9:51:39 AM

Requested Attachments

Agreement Signature Form

Executed_220105 Agreement Signature Form.pdf

If you have not taken exception or deviation to the agreement language in the solicitation attributes, download the AGREEMENT SIGNATURE FORM from the "ATTACHMENTS" tab. This PDF document is a fillable form. Download the document to your computer, fill in the requested company information, print the file, SIGN the form, SCAN the completed and signed AGREEMENT SIGNATURE FORM, and upload here.

If you have taken exception to any of the agreement language and noted the exception in the deviations section of the attributes for the agreement, complete the AGREEMENT SIGNATURE FORM, but DO NOT SIGN until those deviations have been negotiated and resolved with TIPS management. Upload the unsigned form here, because this is a required document.

All Other Certificates No response

All Other Certificates (if applicable) must be scanned and uploaded. If vendor has more than one other certification scan into one document. (PDF Format ONLY)

DO NOT UPLOAD encrypted or password protected files.

Pricing Form 2 220105 Pricing Form 2.xlsx

The vendor must download the PRICING SPREADSHEET SHEET from the attachment tab, fill in the requested information and upload the completed spreadsheet.

DO NOT UPLOAD encrypted or password protected files.

Reference Form 220105 Reference_Form.xls

The vendor must download the References spreadsheet from the attachment tab, fill in the requested information and upload the completed spreadsheet. DO NOT UPLOAD encrypted or password protected files.

Conflict of Interest Form CIQ- ONLY REQUIRED IF A CONFLICT EXISTS PER THE INSTRUCTIONS

No response

ONLY REQUIRED IF A CONFLICT EXISTS PER THE INSTRUCTIONS

Conflict of Interest Form for Vendors that are required to submit the form. The Conflict of Interest Form is included in the Base documents or can be found at https://www.tips-usa.com/assets/documents/docs/CIQ.pdf.

Proposed Goods and Services

Federal Signal_TIPS_Overview Proposed Goods and Services.pdf

Please upload one or more documents or sheets describing your offerings, line cards, catalogs, links to offerings OR list links to your offerings that illustrate the catalog of proposed lines of goods and or services you carry and offer under this proposal. It does not have to be exhaustive but should, at a minimum tell us what you are offering. It could be as simple as a sheet with your link to your online catalog of goods and services.

Page 3 of 29 pages Vendor: Federal Signal Corporation 220105 Addendum 1

D/M/WBE Certification OPTIONAL

No response

D/M/WBE Certification documentation may be scanned and uploaded if you desire to claim your status as one of the identified enterprises. (Disadvantaged Business Enterprise, Minority Business Enterprise and/or Woman Business Enterprise) If vendor has more than one certification scan into one document. (PDF Format ONLY) DO NOT UPLOAD encrypted or password protected files.

Warranty

FS Limited Warranty 11-22-2021.pdf

Warranty information (if applicable) must be scanned and uploaded. (PDF Format ONLY) DO NOT UPLOAD encrypted or password protected files.

Vendor Agreement

Executed 220105 Vendor Agreement.pdf

The vendor must download the Vendor Agreement from the attachment tab, fill in the requested information and upload the completed agreement.

DO NOT UPLOAD encrypted or password protected files.

Pricing Form 1

220105 Pricing Form 1.xlsx

The vendor must download the PRICING SPREADSHEET SHEET from the attachment tab, fill in the requested information and upload the completed spreadsheet.

DO NOT UPLOAD encrypted or password protected files.

Supplementary

No response

Supplementary information may be scanned and uploaded. (Company information, brochures, catalogs, etc.) (PDF Format ONLY)

DO NOT UPLOAD encrypted or password protected files.

Logo and Other Company Marks

FSLogo.png

If you desire, please upload your company logo to be added to your individual profile page on the TIPS website. If any particular specifications are required for use of your company logo, please upload that information under the Supplementary section or another non-required section under the "Response Attachment" tab. Preferred Logo Format: 300 x 225 px - .png, .eps, .jpeg preferred

Certification of Corporate Offerer Form- COMPLETE ONLY IF

Executed Certification by Corp Officer.pdf

OFFERER IS A CORPORATION

COMPLETE AND UPLOAD FORM IN ATTACHMENTS SECTION ONLY IF OFFERER IS A CORPORATION

Disclosure of Lobbying Activities Standard Form LLL

No response

ONLY IF you answered "I HAVE Lobbied per above" to attribute #66, please download and complete and upload the Standard Form-LLL, "disclosure Form to Report Lobbying," in the Response attachments section.

Confidentiality Claim Form

Executed CONFIDENTIALITY CLAIM FORM.pdf

REQUIRED CONFIDENTIALITY FORM. Complete the form according to your company requirements, make any desired attachments and upload to the appropriate section under "Response Attachments" THIS FORM DETERMINES HOW ESC8/TIPS RESPONDS TO LEGAL PUBLIC INFORMATION REQUESTS.

Current W-9 Tax Form

W9 January 2022.pdf

You are required by TIPS to upload a current W-9 Internal Revenue Service (IRS) Tax Form for your entity. This form will be utilized by TIPS to properly identify your entity.

Bid Attributes

Yes - No

Disadvantaged/Minority/Women Business Enterprise - D/M/WBE/Federal HUBZone (Required by some participating governmental entities). Vendor certifies that their firm is a D/M/WBE or HUBZone? Vendor must upload proof of certification to the "Response Attachments" D/M/WBE CERTIFICATES section.

R I	\sim
IVI	()
1 1	v

2	Yes -	No
-	163 -	\mathbf{I}

Historically Underutilized Business - HUB (Required by some participating governmental entities) Vendor certifies that their firm is a HUB as defined by the State of Texas at https://comptroller.texas.gov/purchasing/vendor/hub/.

Proof may be submitted. Vendor must upload proof of certification to the "Response Attachments" HUB CERTIFICATES section.

No

3 Yes - No

The Vendor can provide services and/or products to all 50 US States?

No

4 States Served:

If answer is NO to question #3, please list which states can be served. (Example: AR, OK, TX)

Systems/Warning and Mass Notification includes every state except Hawaii and Wisconsin, Signaling, Work Truck/Heavy Duty, and Police includes all 50 states.

5 Company and/or Product Description:

This information will appear on the TIPS website in the company profile section, if awarded a TIPS contract. (Limit 750 characters.)

Federal Signal is the world leader in innovative equipment, signaling products and communication and security systems that keep workers, first responders and our communities safe and secure. Since our first outdoor siren in 1917 to our first police car beacon in 1948, we've never stopped seeking better ways to improve safety and reduce the risk for our customers. Today, a combination of product innovation, expertise, and a commitment to deliver superior service and support is what we work towards to make us unique.

Federal Signal offers Mass Notification Systems and Software, Signaling Devices, Police and Work Truck audible and visual equipment.

Warning and Mass Notification: Our market-leading software, equipment, and services deliver global solutions that integrate outdoor, indoor, and personal notification systems over a redundant networked platform.

Signaling Systems: When it comes to safety, security and effective communications for hazardous environments and demanding applications, Federal Signal stands out as the best source for complete critical communication solutions.

Police: Reducing risk for police officers is at the forefront of everything we do. We start with developing innovative, patented technologies found in our light bars, exterior and interior warning lights, siren & speakers and directional lighting. Pair one of these products with our push-bumpers, and tire deflation devices, and you will have a driving force for a safe and secure police car solution. Find all your police lights and sirens with Federal Signal.

Work Truck/Heavy Duty: Federal Signal's light bars, mini-light bars, beacons, directional warning lights, exterior perimeter lights, interior warning lights, area/flood lights, back-up alarms and camera systems, and compartment lights to provide safe and reliable emergency warning for municipal, utility, tow and recovery of DOT vehicles and work truck operators in work zones. It is our commitment to engineer the most reliable and high-performing products for your work trucks.

6 Primary Contact Name

Primary Contact Name

Glenn Wayman

7 Primary Contact Title

Primary Contact Title

ISD Application Engineering Manager

8 Primary Contact Email

Primary Contact Email

gwayman@fedsig.com

9 Primary Contact Phone

Enter 10 digit phone number. (No dashes or extensions)

Example: 8668398477

7085873195

1 Primary Contact Fax

Enter 10 digit phone number. (No dashes or extensions)

Example: 8668398477

No response

1 Primary Contact Mobile

Enter 10 digit phone number. (No dashes or extensions)

Example: 8668398477

No response

1 Secondary Contact Name

Secondary Contact Name

Katelyn Roe

1 Secondary Contact Title

Secondary Contact Title

Proposal Specialist

1 Secondary Contact Email

Secondary Contact Email

kroe@fedsig.com

1 Secondary Contact Phone

Enter 10 digit phone number. (No dashes or extensions)

Example: 8668398477

7085873367

Secondary Contact Fax

Enter 10 digit phone number. (No dashes or extensions)

Example: 8668398477

No response

1 Secondary Contact Mobile

Enter 10 digit phone number. (No dashes or extensions)

Example: 8668398477

No response

1 Admin Fee Contact Name

Admin Fee Contact Name. This person is responsible for paying the admin fee to TIPS.

Jennifer Lotz

1 Admin Fee Contact Email

Admin Fee Contact Email

jlotz@fedsig.com

2 Admin Fee Contact Phone

Enter 10 digit phone number. (No dashes or extensions)

Example: 8668398477

7085873051

2 Purchase Order Contact Name

Purchase Order Contact Name. This person is responsible for receiving Purchase Orders from TIPS.

Erin Peterson

Purchase Order Contact Email

Purchase Order Contact Email

Warning and Matt Notification and Signaling - iordersup@fedsig.com; Police - policefireorders@fedsig.com; Work Truck - amberorders@fedsig.com

2 Purchase Order Contact Phone

Enter 10 digit phone number. (No dashes or extensions)

Example: 8668398477

7085343400

2 Company Website

Company Website (Format - www.company.com)

www.fedsig.com

Entity D/B/A's and Assumed Names

Please identify all of your entity's assumed names and D/B/A's. Please note that you will be identified publicly by the legal name under which you responded to this solicitation unless you organize otherwise with TIPS after award.

No response

2 Primary Address

Primary Address

2645 Federal Signal Drive

2 Primary Address City

Primary Address City

UNIVERSITY PARK

2	Primary Address State Primary Address State (2 Digit Abbreviation) Illinois
2	Primary Address Zip Primary Address Zip 60484
3	Search Words: Please list search words to be posted in the TIPS database about your company that TIPS website users might search. Words may be product names, manufacturers, or other words associated with the category of award. YOU MAY NOT LIST NON-CATEGORY ITEMS. (Limit 500 words) (Format: product, paper, construction, manufacturer name, etc.) Federal Signal Corporation, Siren, Outdoor Warning, Indoor Warning, Modulator, Controller, Tornado Siren,
	Tsunami Siren, Mass Notification, Notification Equipment, Warning, Warning System
3	Do you want TIPS Members to be able to spend Federal grant funds with you if awarded? Is it your intent to be able to sell to our members regardless of the fund source, whether it be local, state or federal?
	Most of our members receive Federal Government grants or other funding and they make up a significant portion of their budgets. The Members need to know if your company is willing to sell to them when they spend federal budget funds on their purchase. There are attributes that follow that include provisions from the federal regulations in 2 CFR part 200, etc. Your answers will determine if your award will be designated as eligible for TIPS Members to utilize federal funds with your company.
	Do you want TIPS Members to be able to spend Federal funds, at the Member's discretion, with you? Yes
3	Yes - No Certification of Residency (Required by the State of Texas) The vendor's ultimate parent company or majority owner:
	(A) has its principal place of business in Texas;
	OR
	(B) employs at least 500 persons in Texas?
	This question is required as a data gathering function for information to our members making purchases with awarded vendors. It does not affect scoring with TIPS. No
3	Company Residence (City)
3	Vendor's principal place of business is in the city of?
	University Park

3 Company Residence (State)

Vendor's principal place of business is in the state of?

Illinois

Discount Offered - CAUTION READ CAREFULLY BECAUSE VENDORS FREQUENTLY MAKE MISTAKES ON THIS ATTRIBUTE QUESTION

Remember this is a **MINIMUM** discount percentage. So, be sure that the discount percentage inserted here can be applied to ANY OFFERING OF GOODS OR SERVICES THROUGHOUT THE LIFE OF THE CONTRACT.

CAUTION: BE CERTAIN YOU CAN HONOR THIS <u>MINIMUM</u> DISCOUNT PERCENTAGE ON ANY OFFERED SERVICE OR GOOD NOW OR DURING THE LIFE OF THE CONTRACT.

What is the *MINIMUM* percentage discount off of any item or service you offer to TIPS Members that is in your regular catalog (as defined in the solicitation specifications document), website, store or shelf pricing or when adding new goods or services to your offerings during the life of the contract? The resulting price of any goods or services Catalog list prices after this discount is applied is a ceiling on your pricing and not a floor because, in order to be more competitive in the individual circumstance, you may offer a larger discount depending on the items or services purchased and the quantity at time of sale. Please note that any specific greater discount offered for a particular product, brand, or service listed in Vendor's proposal will control and Vendor will be required to honor that greater specific discount, in excess of the minimum discount, for that particular product, brand, or service for the life of the contract.

Must answer with a number between 0% and 100%.

20%

MINIMUM Discount Term

Does the vendor agree to at least offer, for the life of the Agreement, the Minimum Discount Percentage off list or catalog proposed by Vendor in response to the Attribute entitled "Discount Offered - CAUTION READ CAREFULLY BECAUSE VENDORS FREQUENTLY MAKE MISTAKES ON THIS ATTRIBUTE QUESTION"? TIPS will utilize this response to satisfy the Long Term Cost scoring evaluation criteria. A "YES" answer will be awarded the maximum 10 points for this criterion out of the 100 total points and a "NO" answer is awarded 0 points.

YES

Yes - No

If awarded on this TIPS Contract, for the duration of the Contract, Vendor agrees to provide, upon request, their then current catalog pricing, as defined in the solicitation and below, to TIPS upon request for any goods and services offered on Vendor's TIPS Contract.

"Catalog" means the available list of tangible personal property or services, in the most current listing, regardless of date, during the life of the contract, that takes the form of a catalog, price list, schedule, shelf price or other form that:

- A. is regularly maintained by the manufacturer or Vendor of an item; and
- B. is either published or otherwise available for inspection by a customer during the purchase process;
- C. to which the minimum discount proposed by the proposing Vendor may be applied.

YES

3 TIPS Administration Fee

By submitting a proposal, I agree that all pricing submitted to TIPS shall include the Administration Fee, as designated in the solicitation or as otherwise agreed in writing which shall be remitted to TIPS by the Vendor, or the vendor's named resellers, and as agreed to in the Vendor Agreement. I agree that the fee shall not and will not be added by the Vendor as a separate line item on a TIPS member invoice, quote, proposal or any other written communications with the TIPS member.

Page 9 of 29 pages Vendor: Federal Signal Corporation 220105 Addendum 1

3	Yes	-	N

Vendor agrees to remit to TIPS the required administration fee or, if resellers are named, Vendor agrees to guarantee the fee remittance by or for the reseller named by the vendor?

TIPS/ESC Region 8 is required by Texas Government Code § 791 to be compensated for its work and thus, failure to agree shall render your response void and it will not be considered.

Agreed

4 TIPS Administration Fee Paid by Vendor - Not Charged to Customer

Vendor understands and agrees that it owes TIPS a TIPS Administration Fee (published in the RFP/RCSP document) on every TIPS sale made under an awarded TIPS Contract. Vendor further understands and agrees that Vendor shall submit pricing with this proposal which includes and accounts for the TIPS Administration Fee and **shall never** separately charge the TIPS Member Customer the TIPS fee or add the TIPS Administration Fee line item to an invoice or similar purchase document. Submission of this proposal is Vendor's certification that Vendor agrees to this mandatory term.

Additional Discounts?

Do you offer additional discounts to TIPS members for large order quantities or large scope of work?

No

Years in Business as Proposing Company

Years in business as proposing company?

121

Resellers:

Does the vendor have resellers that it will name under this contract? Resellers are defined as other companies that sell your products under an agreement with you, the awarded vendor of TIPS.

EXAMPLE: BIGmart is a reseller of ACME brand televisions. If ACME were a TIPS awarded vendor, then ACME would list BIGmart as a reseller.

(If applicable, Vendor should add all Authorized Resellers within the TIPS Vendor Portal upon award).

No

Right of Refusal

The proposing vendor has the right not to sell under the awarded agreement with a TIPS member at vendor's discretion unless required by law.

NON-COLLUSIVE BIDDING CERTIFICATE

By submission of this bid or proposal, the Bidder certifies that:

- 1) This bid or proposal has been independently arrived at without collusion with any other Bidder or with any Competitor;
- 2) This bid or proposal has not been knowingly disclosed and will not be knowingly disclosed, prior to the opening of bids, or proposals for this project, to any other Bidder, Competitor or potential competitor:
- 3) No attempt has been or will be made to induce any other person, partnership or corporation to submit or not to submit a bid or proposal;
- 4) The person signing this bid or proposal certifies that he has fully informed himself regarding the accuracy of the statements contained in this certification, and under the penalties being applicable to the Bidder as well as to the person signing in its behalf.

Not a negotiable term. Failure to agree will render your proposal non-responsive and it will not be considered.

CONFLICT OF INTEREST QUESTIONNAIRE - FORM CIQ - Do you have any CONFLICT OF INTEREST TO REPORT OR DISCLOSE under this statutory requirement?

Do you have any CONFLICT OF INTEREST TO REPORT OR DISCLOSE under this statutory requirement? YES or NO

If you have a conflict of interest as described in this form or the Local Government Code Chapter 176, cited thereinyou are required to complete and file with TIPS.

The Form CIQ is one of the attachments to this solicitation.

There is an optional upload for this form provided if you have a conflict and must file the form

No

4 Filing of Form CIQ

If yes (above), have you filed a form CIQ by uploading the form to this RFP as directed above?

No response

4 Regulatory Standing

I certify to TIPS for the proposal attached that my company is in good standing with all governmental agencies Federal or state that regulate any part of our business operations. If not, please explain in the next attribute question.

Yes

4 Regulatory Standing

Regulatory Standing explanation of no answer on previous question.

No response

Antitrust Certification Statements (Tex. Government Code § 2155.005)

By submission of this bid or proposal, the Bidder certifies that:

I affirm under penalty of perjury of the laws of the State of Texas that:

- (1) I am duly authorized to execute this contract on my own behalf or on behalf of the company, corporation, firm, partnership or individual (Company) listed below;
- (2) In connection with this bid, neither I nor any representative of the Company has violated any provision of the Texas Free Enterprise and Antitrust Act, Tex. Bus. & Comm. Code Chapter 15;
- (3) In connection with this bid, neither I nor any representative of the Company has violated any federal antitrust law;
- (4) Neither I nor any representative of the Company has directly or indirectly communicated any of the contents of this bid to a competitor of the Company or any other company, corporation, firm, partnership or individual engaged in the same line of business as the Company.

Page 12 of 29 pages Vendor: Federal Signal Corporation 220105 Addendum 1

Suspension or Debarment Instructions

Instructions for Certification:

- 1. By answering yes to the next Attribute question below, the vendor and prospective lower tier participant is providing the certification set out herein in accordance with these instructions.
- 2. The certification in this clause is a material representation of fact upon which reliance was placed when this transaction was entered into. If it is later determined that the prospective lower tier participant knowingly rendered an erroneous certification in addition to other remedies available to the federal government, the department or agency with which this transaction originated may pursue available remedies, including suspension and / or debarment.
- 3. The prospective lower tier participant shall provide immediate written notice to the person to which this proposal is submitted if at any time the prospective lower tier participant learns that its certification was erroneous when submitted or has become erroneous by reason of changed circumstances.
- 4. The terms "covered transaction," "debarred," "suspended," "ineligible," "lower tier covered transaction," "participants," "person," "primary covered transaction," "principal," "proposal" and "voluntarily excluded," as used in this clause, have the meanings set out in the Definitions and Coverage sections of rules implementing Executive Order 12549. You may contact the person to which this proposal is submitted for assistance in obtaining a copy of those regulations.
- 5. The prospective lower tier participant agrees by submitting this form that, should the proposed covered transaction be entered into, it shall not knowingly enter into any lower tier covered transaction with a person who is debarred, suspended, declared ineligible or voluntarily excluded from participation in this covered transaction, unless authorized by the department or agency with which this transaction originated.
- 6. The prospective lower tier participant further agrees by submitting this form that it will include this clause titled "Certification Regarding Debarment, Suspension, Ineligibility and Voluntary Exclusion-Lower Tier Covered Transaction" without modification in all lower tier covered transactions and in all solicitations for lower tier covered transactions.
- 7. A participant in a covered transaction may rely upon a certification of a prospective participant in a lower tier covered transaction that it is not debarred, suspended, ineligible or voluntarily excluded from the covered transaction, unless it knows that the certification is erroneous. A participant may decide the method and frequency by which it determines the eligibility of its principals. Each participant may, but is not required to, check the Nonprocurement List.
- 8. Nothing contained in the foregoing shall be construed to require establishment of a system of records in order to render in good faith the certification required by this clause. The knowledge and information of a participant is not required to exceed that which is normally possessed by a prudent person in the ordinary course of business dealings.
- 9. Except for transactions authorized under paragraph 5 of these instructions, if a participant in a covered transaction knowingly enters into a lower tier covered transaction with a person who is suspended, debarred, ineligible or voluntarily excluded from participation in this transaction, in addition to other remedies available to the federal government, the department or agency with which this transaction originated may pursue available remedies, including suspension and / or debarment.

Suspension or Debarment Certification

By answering yes, you certify that no federal suspension or debarment is in place, which would preclude receiving a federally funded contract as described above.

Yes		
100		

53

Non-Discrimination Statement and Certification

In accordance with Federal civil rights law, all U.S. Departments, including the U.S. Department of Agriculture (USDA) civil rights regulations and policies, the USDA, its Agencies, offices, and employees, and institutions participating in or administering USDA programs are prohibited from discriminating based on race, color, national origin, religion, sex, gender identity (including gender expression), sexual orientation, disability, age, marital status, family/parental status, income derived from a public assistance program, political beliefs, or reprisal or retaliation for prior civil rights activity, in any program or activity conducted or funded by USDA (not all bases apply to all programs). Remedies and complaint filing deadlines vary by program or incident.

Persons with disabilities who require alternative means of communication for program information (e.g., Braille, large print, audiotape, American Sign Language, etc.) should contact the responsible Agency or USDA's TARGET Center at (202) 720-2600 (voice and TTY) or contact USDA through the Federal Relay Service at (800) 877-8339. Additionally, program information may be made available in languages other than English.

To file a program discrimination complaint, complete the USDA Program Discrimination Complaint Form, AD-3027, found online at How to File a Program Discrimination Complaint and at any USDA office or write a letter addressed to USDA and provide in the letter all of the information requested in the form. To request a copy of the complaint form, call (866) 632-9992. Submit your completed form or letter to USDA by: (1) mail: U.S. Department of Agriculture, Office of the Assistant Secretary for Civil Rights, 1400 Independence Avenue, SW, Washington, D.C. 20250-9410; (2) fax: (202) 690-7442; or (3) email: program.intake@usda.gov.

(Title VI of the Education Amendments of 1972; Section 504 of the Rehabilitation Act of 1973; the Age Discrimination Act of 1975; Title 7 CFR Parts 15, 15a, and 15b; the Americans with Disabilities Act; and FNS Instruction 113-1, Civil Rights Compliance and Enforcement – Nutrition Programs and Activities)

All U.S. Departments, including the USDA are equal opportunity provider, employer, and lender.

Not a negotiable term. Failure to agree by answering YES will render your proposal non-responsive and it will not be considered. I certify that in the performance of a contract with TIPS or its members, that our company will conform to the foregoing anti-discrimination statement and comply with the cited and all other applicable laws and regulations.

Yes, I certify (Yes)

5

2 CFR PART 200 Contract Provisions Explanation

Required Federal contract provisions of Federal Regulations for Contracts for contracts with ESC Region 8 and TIPS Members:

The following provisions are required to be in place and agreed if the procurement is funded in any part with federal funds.

The ESC Region 8 and TIPS Members are the subgrantee or Subrecipient by definition. Most of the provisions are located in 2 CFR PART 200 - Appendix II to Part 200—Contract Provisions for Non-Federal Entity Contracts Under Federal Awards at 2 CFR PART 200. Others are included within 2 CFR part 200 et al.

In addition to other provisions required by the Federal agency or non-Federal entity, all contracts made by the non-Federal entity under the Federal award must contain provisions covering the following, as applicable.

55

2 CFR PART 200 Contracts

Contracts for more than the simplified acquisition threshold currently set at \$250,000, which is the inflation adjusted amount determined by the Civilian Agency Acquisition Council and the Defense Acquisition Regulations Council (Councils) as authorized by 41 U.S.C. 1908, must address administrative, contractual, or legal remedies in instances where contractors violate or breach contract terms, and provide for such sanctions and penalties as appropriate.

Notice: Pursuant to the above, when federal funds are expended by ESC Region 8 and TIPS Members, ESC Region 8 and TIPS Members reserves all rights and privileges under the applicable laws and regulations with respect to this procurement in the event of breach of contract by either party.

Does vendor agree?

Yes

5

2 CFR PART 200 Termination

Termination for cause and for convenience by the grantee or subgrantee including the manner by which it will be effected and the basis for settlement. (All contracts in excess of \$10,000)

Pursuant to the above, when federal funds are expended by ESC Region 8 and TIPS Members, ESC Region 8 and TIPS Members reserves the right to terminate any agreement in excess

of \$10,000 resulting from this procurement process for cause after giving the vendor an appropriate opportunity and up to 30 days, to cure the causal breach of terms and conditions. ESC Region 8 and

TIPS Members reserves the right to terminate any agreement in excess of \$10,000 resulting from this procurement process for convenience with 30 days notice in writing to the awarded vendor. The vendor

would be compensated for work performed and goods procured as of the termination date if for convenience of the ESC Region 8 and TIPS Members. Any award under this procurement process is not exclusive and the ESC Region 8 and TIPS reserves the right to purchase goods and services from other vendors when it is in the best interest of the ESC Region 8 and TIPS.

Does vendor agree?

Yes

5

2 CFR PART 200 Clean Air Act

Clean Air Act (42 U.S.C. 7401-7671q.) and the Federal Water Pollution Control Act (33 U.S.C. 1251-1387), as amended—Contracts and subgrants of amounts in excess of \$150,000 must contain a provision that requires the non-Federal award to agree to comply with all applicable standards, orders or regulations issued pursuant to the Clean Air Act (42 U.S.C. 7401-7671q) and the Federal Water Pollution Control Act as amended (33 U.S.C. 1251-1387). Violations must be reported to the Federal awarding agency and the Regional Office of the Environmental Protection Agency (EPA).

Pursuant to the Clean Air Act, et al above, when federal funds are expended by ESC Region 8 and TIPS Members, ESC Region 8 and TIPS Members requires that the proposer certify that during the term of an award by the ESC Region 8 and TIPS Members resulting from this procurement process the vendor agrees to comply with all of the above regulations, including all of the terms listed and referenced therein.

Does vendor agree?

Yes

2 CFR PART 200 Byrd Anti-Lobbying Amendment

Byrd Anti-Lobbying Amendment (31 U.S.C. 1352)—Contractors that apply or bid for an award exceeding \$100,000 must file the required certification. Each tier certifies to the tier above that it will not and has not used Federal appropriated funds to pay any person or organization for influencing or attempting to influence an officer or employee of any agency, a member of Congress, officer or employee of Congress, or an employee of a member of Congress in connection with obtaining any Federal contract, grant or any other award covered by 31 U.S.C. 1352. Each tier must also disclose any lobbying with non-Federal funds that takes place in connection with obtaining any Federal award. Such disclosures are forwarded from tier to tier up to the non-Federal award.

Pursuant to the above, when federal funds are expended by ESC Region 8 and TIPS Members, ESC Region 8 and TIPS Members requires the proposer certify that during the term and during the life of any contract with ESC Region 8 and TIPS Members resulting from this procurement process the vendor certifies to the terms included or referenced herein.

Does vendor agree?

Yes

2 CFR PART 200 Federal Rule

Compliance with all applicable standards, orders, or requirements issued under section 306 of the Clean Air Act (42 U.S.C. 1857(h)), section 508 of the Clean Water Act (33 U.S.C. 1368), Executive Order 11738, and Environmental Protection Agency regulations (40 CFR part 15). (Contracts, subcontracts, and subgrants of amounts in excess of \$250,000)

Pursuant to the above, when federal funds are expended by ESC Region 8 and TIPS Members, ESC Region 8 and TIPS Members requires the proposer certify that in performance of the contracts, subcontracts, and subgrants of amounts in excess of \$250,000, the vendor will be in compliance with all applicable standards, orders, or requirements issued under section 306 of the Clean Air Act (42 U.S.C. 1857(h)), section 508 of the Clean Water Act (33 U.S.C. 1368), Executive Order 11738, and Environmental Protection Agency regulations (40 CFR part 15).

Does vendor certify that it is in compliance with the Clean Air Act?

Yes

2 CFR PART 200 Procurement of Recovered Materials

A non-Federal entity that is a state agency or agency of a political subdivision of a state and its contractors must comply with section 6002 of the Solid Waste Disposal Act, as amended by the Resource Conservation and Recovery Act. The requirements of Section 6002 include procuring only items designated in guidelines of the Environmental Protection Agency (EPA) at 40 CFR part 247 that contain the highest percentage of recovered materials practicable, consistent with

maintaining a satisfactory level of competition, where the purchase price of the item exceeds \$10,000 or the value of the quantity acquired during the preceding fiscal year exceeded \$10,000; procuring solid waste management services in a manner that maximizes energy and resource recovery; and establishing an affirmative procurement program for procurement of recovered materials identified in the EPA guidelines.

Does vendor certify that it is in compliance with the Solid Waste Disposal Act as described above?

Yes

If the Federal award meets the definition of "funding agreement" under 37 CFR §401.2 (a) and the recipient or subrecipient wishes to enter into a contract with a small business firm or nonprofit organization regarding the substitution of parties, assignment or performance of experimental, developmental, or research work under that "funding agreement," the recipient or subrecipient must comply with the requirements of 37 CFR Part 401, "Rights to Inventions Made by Nonprofit Organizations and Small Business Firms Under Government Grants, Contracts and Cooperative Agreements," and any implementing regulations issued by the awarding agency.

Pursuant to the above, when the foregoing applies to ESC Region 8 and TIPS Members, Vendor certifies that during the term of an award resulting from this procurement process, Vendor agrees to comply with all applicable requirements as referenced in the Federal rule above.

Does vendor agree?

Yes	
-----	--

2 CFR PART 200 Domestic Preferences for Procurements

As appropriate and to the extent consistent with law, the non-Federal entity should, to the greatest extent practicable under a Federal award, provide a preference for the purchase, acquisition, or use of goods, products, or materials produced in the United States (including but not limited to iron, aluminum, steel, cement, and other manufactured products). The requirements of this section must be included in all subawards including all contracts and purchase orders for work or products under this award. For purposes of 2 CFR Part 200.322, "Produced in the United States" means, for iron and steel products, that all manufacturing processes, from the initial melting stag through the application of coatings, occurred in the United States. Moreover, for purposes of 2 CFR Part 200.322, "Manufactured products" means items and construction materials composed in whole or in part of non-ferrous metals such as aluminum, plastics and polymer-based products such as polyvinyl chloride pipe, aggregates such as concrete, glass, including optical fiber, and lumber.

Pursuant to the above, when federal funds are expended by ESC Region 8 and TIPS Members, Vendor certifies that to the greatest extent practicable Vendor will provide a preference for the purchase, acquisition, or use of goods, products, or materials produced in the United States (including but not limited to iron, aluminum, steel, cement, and other manufactured products).

Does vendor agree?

Yes	

2 CFR PART 200 Ban on Foreign Telecommunications

Federal grant funds may not be used to purchase equipment, services, or systems that use "covered telecommunications" equipment or services as a substantial or essential component of any system, or as critical technology as part of any system. "Covered telecommunications" means purchases from Huawei Technologies Company or ZTE Corporation (or any subsidiary or affiliate of such entities), and video surveillance and telecommunications equipment produced by Hytera Communications Corporation, Hangzhou Hikvision Digital Technology Company, or Dahua Technology Company (or any subsidiary or affiliate of such entities).

Pursuant to the above, when federal funds are expended by ESC Region 8 and TIPS Members, Vendor certifies that Vendor will not purchase equipment, services, or systems that use "covered telecommunications", as defined by 2 CFR §200.216 equipment or services as a substantial or essential component of any system, or as critical technology as part of any system.

Does vendor agree?

6	2 CFR	PART	200	Contract	Cost 8	& Price

For contracts more than the simplified acquisition threshold currently set at \$250,000, a TIPS Member may, in very rare circumstances, be required to negotiate profit as a separate element of the price pursuant to 2 C.F.R. 200.324(b). Under those circumstances, Vendor agrees to provide information and negotiate with the TIPS Member regarding profit as a separate element of the price. However, Vendor certifies that the total price charged by the Vendor shall not exceed the Vendor's TIPS pricing and pricing terms proposed.

Does Vendor Agree?

FEMA Fund Certifications

Submission of this proposal is Vendor's certification that Vendor agrees to this term. Vendor certifies that **IF and when** Vendor accepts a TIPS purchase paid for in full or part with FEMA funds, Vendor certifies that:

- (1) Vendor agrees to provide the TIPS Member, the FEMA Administrator, the Comptroller General of the United States, or any of their authorized representatives access to and rights to reproduce any books, documents, papers, and records of the Contractor which are directly pertinent to this contract for the purposes of making audits, examinations, excerpts, and transcriptions. The Vendor agrees to provide the FEMA Administrator or an authorized representatives access to construction or other work sites pertaining to the work being completed under the contract. Vendor acknowledges and agrees that no language in this contract or the contract with the TIPS Member is intended to prohibit audits or internal reviews by the FEMA Administrator or the Comptroller General of the United States.
- (2) The Vendor shall not use the Department of Homeland Security's seal(s), logos, crests, or reproductions of flags or likenesses of DHS agency officials without specific FEMA pre-approval.
- (3) The Vendor will comply with all applicable Federal law, regulations, executive orders, FEMA policies, procedures, and directives.
- (4) The Federal Government is not a party to this contract and is not subject to any obligations or liabilities to the non-Federal entity, contractor, or any other party pertaining to any matter resulting from the contract.
- (5) The Vendor acknowledges that 31 U.S.C. Chap. 38 (Administrative Remedies for False Claims and Statements) applies to the Vendor's actions pertaining to this contract.

Certification of Compliance with the Energy Policy and Conservation Act

When appropriate and to the extent consistent with the law, Vendor certifies that it will comply with the Energy Policy and Conservation Act (42 U.S.C. 6321 et seq; 49 C.F.R. Part 18) and any mandatory standards and policies relating to energy efficiency which are contained in applicable state energy conservation plans issued in compliance with the Act.

Vendor: Federal Signal Corporation

Does Vendor agree?

6 Certification Regarding Lobbying

Applicable to Grants, Subgrants, Cooperative Agreements, and Contracts Exceeding \$100,000 in Federal Funds

Submission of this certification is a prerequisite for making or entering into this transaction and is imposed by section 1352, Title 31, U.S. Code. This certification is a material representation of fact upon which reliance was placed when this transaction was made or entered into. Any person who fails to file the required certification shall be subject to a civil penalty of not less than \$10,000 and not more than \$100,000 for each such failure.

The undersigned certifies, to the best of his or her knowledge and belief, that:

- (1) No Federal appropriated funds have been paid or will be paid by or on behalf of the undersigned, to any person for influencing or attempting to influence an officer or employee of any agency, a Member of Congress, an officer or employee of congress, or an employee of a Member of Congress in connection with the awarding of a Federal contract, the making of a Federal grant, the making of a Federal loan, the entering into a cooperative agreement, and the extension, continuation, renewal, amendment, or modification of a Federal contract, grant, loan, or cooperative agreement.
- (2) If any funds other than Federal appropriated funds have been paid or will be paid to any person for influencing or attempting to influence an officer or employee of any agency, a Member of Congress, an officer or employee of congress, or an employee of a Member of Congress in connection with this Federal grant or cooperative agreement, the undersigned shall complete and submit Standard Form-LLL, "disclosure Form to Report Lobbying," in accordance with its instructions.
- (3) The undersigned shall require that the language of this certification be included in the award documents for all covered subawards exceeding \$100,000 in Federal funds at all appropriate tiers and that all subrecipients shall certify and disclose accordingly.

I HAVE NOT Lobbied per above

If you answered "I HAVE lobbied" to the above Attribute Question

If you answered "I HAVE lobbied" to the above Attribute question, you must download the Lobbying Report "Standard From LLL, disclosure Form to Report Lobbying" which includes instruction on completing the form, complete and submit it in the Response Attachments section as a report of the lobbying activities you performed or paid others to perform.

Subcontracting with Small and Minority Businesses, Women's Business Enterprises, and Labor Surplus Area Firms.

Do you ever anticipate the possibility of subcontracting any of your work under this award if you are successful?

IF NO, DO NOT ANSWER THE NEXT ATTRIBUTE QUESTION. . IF YES, and ONLY IF YES, you must answer the next question YES if you want a TIPS Member to be authorized to spend Federal Grant Funds for Procurement.

NO

ONLY IF YES TO THE PREVIOUS QUESTION OR if you ever do subcontract any part of your performance under the TIPS Agreement, do you agree to comply with the following federal requirements?

ONLY IF YES TO THE PREVIOUS QUESTION OR if you ever do subcontract any part of your performance under the TIPS Agreement,

do you agree to comply with the following federal requirements?

Federal Regulation 2 CFR §200.321 Contracting with small and minority businesses, women's business enterprises, and labor surplus area firms. (a)The non-Federal entity must take all necessary affirmative steps to assure that minority businesses, women's business enterprises, and labor surplus area firms are used when possible.

- (b) Affirmative steps must include:
- (1) Placing qualified small and minority businesses and women's business enterprises on solicitation lists;
- (2) Assuring that small and minority businesses, and women's business enterprises are solicited whenever they are potential sources;
- (3) Dividing total requirements, when economically feasible, into smaller tasks or quantities to permit maximum participation by small and minority businesses, and women's business enterprises;
- (4) Establishing delivery schedules, where the requirement permits, which encourage participation by small and minority businesses, and women's business enterprises;
- (5) Using the services and assistance, as appropriate, of such organizations as the Small Business Administration and the Minority Business Development Agency of the Department of Commerce; and
- (6) Requiring the prime contractor, if subcontracts are to be let, to take the affirmative steps listed in paragraphs(1) through (5) of this section.

No response

Indemnification

The ESC Region 8 and TIPS is a Texas Political Subdivision and a local governmental entity; therefore, is prohibited from

indemnifying third parties pursuant to the Texas Constitution (Article 3, Section 52) except as specifically provided by law or as

ordered by a court of competent jurisdiction. A provision in a contract to indemnify or hold a party harmless is a promise to pay for

any expenses the indemnified party incurs, if a specified event occurs, such as breaching the terms of the contract or negligently

performing duties under the contract. Article III, Section 49 of the Texas Constitution states that "no debt shall be created by or on

behalf of the State ... " The Attorney General has counseled that a contractually imposed obligation of indemnity creates a "debt" in

the constitutional sense. Tex. Att'y Gen. Op. No. MW-475 (1982). Contract clauses which require the System or institutions to

indemnify must be deleted or qualified with "to the extent permitted by the Constitution and Laws of the State of Texas." Liquidated

damages, attorney's fees, waiver of vendor's liability, and waiver of statutes of limitations clauses should also be deleted or qualified

with "to the extent permitted by the Constitution and laws of State of Texas."

Not a negotiable term. Failure to agree will render your proposal non-responsive and it will not be considered. Do you agree

to these terms?

✓ Yes, I Agree (Yes)

Page 20 of 29 pages Vendor: Federal Signal Corporation 220105 Addendum 1

7 Remedies

The parties shall be entitled to exercise any right or remedy available to it either at law or in equity, subject to the choice of law, venue

and service of process clauses limitations agreed herein. Nothing in this agreement shall commit the TIPS to an arbitration resolution

of any disagreement under any circumstances. Any Claim arising out of or related to the Contract, except for those specifically waived

under the terms of the Contract, may, after denial of the Board of Directors, be subject to mediation at the request of either party. Any

issues not resolved hereunder MAY be referred to non-binding mediation to be conducted by a mutually agreed upon mediator as a

prerequisite to the filing of any lawsuit over such issue(s). The parties shall share the mediator's fee and any associated filing fee

equally. Mediation shall be held in Camp or Titus County, Texas. Agreements reached in mediation shall be reduced to writing, and

will be subject to the approval by the District's Board of Directors, signed by the Parties if approved by the Board of Directors, and, if

signed, shall thereafter be enforceable as provided by the laws of the State of Texas.

Do you agree to these terms?

Yes, I Agree

Remedies Explanation of No Answer

No response

3

Choice of Law

The agreement between the Vendor and TIPS/ESC Region 8 and any addenda or other additions resulting from this procurement process, however described, shall be governed by, construed and enforced in accordance with the laws of the State of Texas, regardless of any conflict of laws principles.

THIS DOES NOT APPLY to a vendor's agreement entered into with a TIPS Member, as the Member may be located outside Texas.

Do you agree to these terms?

Agreed

Venue, Jurisdiction and Service of Process

Any proceeding, involving Region 8 ESC or TIPS, arising out of or relating to this procurement process or any contract issued by TIPS resulting from or any contemplated transaction shall be brought in a court of competent jurisdiction in Camp County, Texas and each of the parties irrevocably submits to the exclusive jurisdiction of said court in any such proceeding, waives any objection it may now or hereafter have to venue or to convenience of forum, agrees that all claims in respect of the Proceeding shall be heard and determined only in any such court, and agrees not to bring any proceeding arising out of or relating to this procurement process or any contract resulting from or any contemplated transaction in any other court. The parties agree that either or both of them may file a copy of this paragraph with any court as written evidence of the knowing, voluntary and freely bargained for agreement between the parties irrevocably to waive any objections to venue or to convenience of forum. Process in any Proceeding referred to in the first sentence of this Section may be served on any party anywhere in the world. Any dispute resolution process other than litigation shall have venue in Camp County or Titus County Texas.

Do you agree to these terms?

Agreed

7 Infringement(s)

The successful vendor will be expected to indemnify and hold harmless the TIPS and its employees, officers, agents, representatives, contractors, assignees and designees from any and all third party claims and judgments involving infringement of patent, copyright, trade secrets, trade or service marks, and any other intellectual or intangible property rights attributed to or claims based on the Vendor's proposal or Vendor's performance of contracts awarded and approved.

Do you agree to these terms?

Yes, I Agree

7 Infringement(s) Explanation of No Answer

No response

Contract Governance

Any contract made or entered into by the TIPS is subject to and is to be governed by Section 271.151 et seq, Tex Loc Gov't Code. Otherwise, TIPS does not waive its governmental immunities from suit or liability except to the extent expressly waived by other applicable laws in clear and unambiguous language.

✓ Yes, I Agree (Yes)

Payment Terms and Funding Out Clause

Payment Terms:

TIPS or TIPS Members shall not be liable for interest or late payment fees on past-due balances at a rate higher than permitted by the laws or regulations of the jurisdiction of the TIPS Member.

Funding Out Clause:

Vendor agrees to abide by the laws and regulations, including Texas Local Government Code § 271.903, or any statutory or regulatory limitations of the jurisdiction of any TIPS Member which governs contracts entered into by the Vendor and TIPS or a TIPS Member that requires all contracts approved by TIPS or a TIPS Member are subject to the budgeting and appropriation of currently available funds by the entity or its governing body.

See statute(s) for specifics or consult your legal counsel.

Not a negotiable term. Failure to agree will render your proposal non-responsive and it will not be considered.

Do you agree to these terms?

✓ Yes, I Agree (Yes)

Insurance and Fingerprint Requirements Information

Insurance

If applicable and your staff will be on TIPS member premises for delivery, training or installation etc. and/or with an automobile, you must carry automobile insurance as required by law. You may be asked to provide proof of insurance.

Fingerprint

It is possible that a vendor may be subject to Chapter 22 of the Texas Education Code. The Texas Education Code, Chapter 22, Section 22.0834 & 22.08341. Statutory language may be found at: http://www.statutes.legis.state.tx.us/

If the vendor has staff that meet both of these criterion:

- (1) will have continuing duties related to the contracted services; and
- (2) has or will have direct contact with students

Then you have "covered" employees for purposes of completing the attached form.

TIPS recommends all vendors consult their legal counsel for guidance in compliance with this law. If you have questions on how to comply, see below. If you have questions on compliance with this code section, contact the Texas Department of Public Safety Non-Criminal Justice Unit, Access and Dissemination Bureau, FAST-FACT at NCJU@txdps.state.tx.us and you should send an email identifying you as a contractor to a Texas Independent School District or ESC Region 8 and TIPS. Texas DPS phone number is (512) 424-2474.

See form in the next attribute to complete entitled:
Texas Education Code Chapter 22 Contractor Certification for Contractor Employees

Page 23 of 29 pages Vendor: Federal Signal Corporation 220105 Addendum 1

8

Texas Education Code Chapter 22 Contractor Certification for Contractor Employees

Introduction: Texas Education Code Chapter 22 requires entities that contract with school districts to provide services to obtain criminal history record information regarding covered employees. Contractors must certify to the district that they have complied. Covered employees with disqualifying criminal histories are prohibited from serving at a school district.

Definitions: Covered employees: Employees of a contractor or subcontractor who have or will have continuing duties related to the service to be performed at the District and have or will have direct contact with students. The District will be the final arbiter of what constitutes direct contact with students. Disqualifying criminal history: Any conviction or other criminal history information designated by the District, or one of the following offenses, if at the time of the offense, the victim was under 18 or enrolled in a public school:

(a) a felony offense under Title 5, Texas Penal Code; (b) an offense for which a defendant is required to register as a sex offender under Chapter 62, Texas Code of Criminal Procedure; or (c) an equivalent offense under federal law or the laws of another state.

I certify that:

NONE (Section A) of the employees of Contractor and any subcontractors are covered employees, as defined above. If this box is checked, I further certify that Contractor has taken precautions or imposed conditions to ensure that the employees of Contractor and any subcontractor will not become covered employees. Contractor will maintain these precautions or conditions throughout the time the contracted services are provided.

<u>OR</u>

SOME (Section B) or all of the employees of Contractor and any subcontractor are covered employees. If this box is checked, I further certify that:

- (1) Contractor has obtained all required criminal history record information regarding its covered employees. None of the covered employees has a disqualifying criminal history.
- (2) If Contractor receives information that a covered employee subsequently has a reported criminal history, Contractor will immediately remove the covered employee from contract duties and notify the District in writing within 3 business days.
- (3) Upon request, Contractor will provide the District with the name and any other requested information of covered employees so that the District may obtain criminal history record information on the covered employees.
- (4) If the District objects to the assignment of a covered employee on the basis of the covered employee's criminal history record information, Contractor agrees to discontinue using that covered employee to provide services at the District.

oncompliance (

None	

Texas Business and Commerce Code § 272 Requirements as of 9-1-2017

SB 807 prohibits construction contracts to have provisions requiring the contract to be subject to the laws of another state, to be required to litigate the contract in another state, or to require arbitration in another state. A contract with such provisions is voidable. Under this new statute, a "construction contract" includes contracts, subcontracts, or agreements with (among others) architects, engineers, contractors, construction managers, equipment lessors, or materials suppliers. "Construction contracts" are for the design, construction, alteration, renovation, remodeling, or repair of any building or improvement to real property, or for furnishing materials or equipment for the project. The term also includes moving, demolition, or excavation. BY RESPONDING TO THIS SOLICITATION, AND WHEN APPLICABLE, THE PROPOSER AGREES TO COMPLY WITH THE TEXAS BUSINESS AND COMMERCE CODE § 272 WHEN EXECUTING CONTRACTS WITH TIPS MEMBERS THAT ARE TEXAS GOVERNMENT ENTITIES.

Texas Government Code 2270 & 2271 Verification Form

Texas Government Code 2270 & 2271 Verification Form

If (a) Vendor is not a sole proprietorship; (b) Vendor has ten (10) or more full-time employees; and (c) this Agreement has a value of \$100,000 or more, the following certification shall apply; otherwise, this certification is not required. Pursuant to Chapter 2271 of the Texas Government Code, the Vendor hereby certifies and verifies that neither the Vendor, nor any affiliate, subsidiary, or parent company of the Vendor, if any (the "Vendor Companies"), boycotts Israel, and the Vendor agrees that the Vendor and Vendor Companies will not boycott Israel during the term of this Agreement. For purposes of this Agreement, the term "boycott" shall mean and include refusing to deal with, terminating business activities with, or otherwise taking any action that is intended to penalize, inflict economic harm on, or limit commercial relations with Israel, or with a person or entity doing business in Israel or in an Israelicontrolled territory, but does not include an action made for ordinary business purposes.

Our entity further certifies that it is is not listed on and we do not do business with companies prohibited by Texas Government Code 2270 or that are on the Texas Comptroller of Public Accounts list of Designated Foreign Terrorists Organizations per Texas Gov't Code 2270.0153 found at https://comptroller.texas.gov/purchasing/docs/foreign-terrorist.pdf

I swear and affirm that the above is true and correct.

YES

Logos and other company marks

Please upload your company logo to be added to your individual profile page on the TIPS website. If any particular specifications are required for use of your company logo, please upload that information under the "Logo and Other Company Marks" section under the "Response Attachment" tab. Preferred Logo Format: 300 x 225 px - .png, .eps, .ipeg preferred

Potential uses of company logo:

- * Your Vendor Profile Page of TIPS website
- * Potentially on TIPS website scroll bar for Top Performing Vendors
- * TIPS Quarterly eNewsletter sent to TIPS Members
- * Co-branding Flyers and or email blasts to our TIPS Members (Permission and approval will be obtained before publishing)

Page 25 of 29 pages Vendor: Federal Signal Corporation 220105 Addendum 1

8	Solicitation	Deviation/Compliance
		•

Does the vendor agree with the General Conditions Standard Terms and Conditions or Item Specifications listed in this proposal invitation?

Yes

Solicitation Exceptions/Deviations Explanation

If the bidder intends to deviate from the General Conditions Standard Terms and Conditions or Item Specifications listed in this proposal invitation, all such deviations must be listed on this attribute, with complete and detailed conditions and information included or attached.

TIPS will consider any deviations in its proposal award decisions, and TIPS reserves the right to accept or reject any bid based upon any deviations indicated below or in any attachments or inclusions.

In the absence of any deviation entry on this attribute, the proposer assures TIPS of their full compliance with the Standard Terms and Conditions, Item Specifications, and all other information contained in this Solicitation.

No response

Agreement Deviation/Compliance

Does the vendor agree with the language in the Vendor Agreement?

Yes

Agreement Exceptions/Deviations Explanation

If the proposing Vendor desires to deviate form the Vendor Agreement language, all such deviations must be listed on this attribute, with complete and detailed conditions and information included. TIPS will consider any deviations in its proposal award decisions, and TIPS reserves the right to accept or reject any proposal based upon any deviations indicated below. In the absence of any deviation entry on this attribute, the proposer assures TIPS of their full compliance with the Vendor Agreement.

No response

Felony Conviction Notice

Texas Education Code, Section 44.034, Notification of Criminal History, Subsection (a), states "a person or business entity that enters into a contract with a school district must give advance notice to the district if the person or an owner or operator of the business entity has been convicted of a felony. The notice must include a general description of the conduct resulting in the conviction of a felony." Subsection (b) states "a school district may terminate a contract with a person or business entity if the district determines that the person or business entity failed to give notice as required by Subsection (a) or misrepresented the conduct resulting in the conviction. The district must compensate the person or business entity for services performed before the termination of the contract." (c) This section does not apply to a publicly held corporation. The person completing this proposal certifies that they are authorized to provide the answer to this question.

Select A., B. or C.

A. My firm is a publicly held corporation; therefore, this reporting requirement is not applicable.

OR B.My firm is not owned nor operated by anyone who has been convicted of a felony, OR

C. My firm is owned or operated by the following individual(s) who has/have been convicted of a felony. (if you answer C below, you are required to provide information in the next attribute.

Vendor: Federal Signal Corporation

A. Firm is a publicly held corporation.

If you answered C. My Firm is owned or operated by a felon to the previous question, you are REQUIRED TO ANSWER THE FOLLOWING QUESTIONS.

If you answered C. My Firm is owned or operated by a felon to the previous question, you must provide the following information.

- 1. Name of Felon(s)
- 2. The named person's role in the firm, and
- 3. Details of Conviction(s).

No response

Required Confidentiality Claim Form

Required Confidentiality Claim Form

This completed form is required by TIPS. By submitting a response to this solicitation you agree to download from the "Attachments" section, complete according to the instructions on the form, then upload the completed form, with any confidential attachments, if applicable, to the "Response Attachments" section titled "Confidentiality Form" in order to provide to TIPS the completed form titled, "CONFIDENTIALITY CLAIM FORM". THIS REQUIRED PROCESS IS THE ONLY WAY TO DEEM PROPOSAL DOCUMENTATION CONFIDENTIAL ANY OTHER CONFIDENTIAL DESIGNATION WILL BE DISREGARDED UNLESS THE DOCUMENT IS IDENTIFIED BY AND ATTACHED TO THE REQUIRED FORM. By completing this process, you provide us with the information we require to comply with the open record laws of the State of Texas as they may apply to your proposal submission. If you do not provide the form with your proposal, an award will not be made if your proposal is qualified for an award, until TIPS has an accurate, completed form from you.

Read the form carefully before completing and if you have any questions, email bids@tips-usa.com.

9 Member Access to Vendor Proposal

Notwithstanding any other information provided in this solicitation or Vendor designation of certain documentation as confidential or proprietary, Vendor's acceptance of this TIPS Contract constitutes Vendor's consent to the disclosure of Vendor's comprehensive proposal, including any information deemed confidential or proprietary, **to TIPS Members**. The proposing Vendor agrees that TIPS shall not be responsible or liable for any use or distribution of information or documentation by TIPS Members or any other party. By submitting this proposal, Vendor certifies the foregoing.

9 Choice of Law clauses with TIPS Members

If the vendor is awarded a contract with TIPS under this solicitation, the vendor agrees to make any Choice of Law clauses in any contract or agreement entered into between the awarded vendor and with a TIPS member entity to read as follows: "Choice of law shall be the laws of the state where the customer resides" or words to that effect.

Agreed

Venue of dispute resolution with a TIPS Member

In the event of litigation or use of any dispute resolution model when resolving disputes with a TIPS member entity as a result of a transaction between the vendor and TIPS or the TIPS member entity, the Venue for any litigation or other agreed upon model shall be in the state and county where the customer resides unless otherwise agreed by the parties at the time the dispute resolution model is decided by the parties.

Agreed

Automatic renewal of contracts or agreements with TIPS or a TIPS member entity

This clause **DOES NOT** prohibit multiyear contracts or agreements with TIPS member entities.

Because TIPS and TIPS members are governmental entities subject to laws that control appropriations of funds during their fiscal years for contracts and agreements to provide goods and services, does the Vendor agree to limit any automatic renewal clauses of a contract or agreement executed as a result of this TIPS solicitation award to not longer than "month to month" and at the TIPS contracted rate.

Agreed

Indemnity Limitation with TIPS Members

Texas and other states restrict by law or state Constitution the ability of a governmental entity to indemnify others. TIPS requires that any contract entered into between a vendor and TIPS or a TIPS Member as a result of an award under this Solicitation limit the requirement that the Customer indemnify the Vendor by either eliminating any such indemnity requirement clauses in any agreements, contracts or other binding documents <u>OR</u> by prefacing all indemnity clauses required of TIPS or the TIPS Member entity with the following: "To the extent permitted by the laws or the Constitution of the state where the customer resides, ".

Agreement is a required condition to award of a contract resulting from this Solicitation.

Agreed

Arbitration Clauses

Except for certain circumstances, TIPS forbids a mandatory arbitration clause in any contract or agreement entered into between the awarded vendor with TIPS or a TIPS member entity. Does the vendor agree to exclude any arbitration requirement in any contracts or agreement entered into between TIPS or a TIPS member entity through an awarded contract with TIPS?

Agreed

Required Vendor Sales Reporting

By responding to this Solicitation, you agree to report to TIPS all sales made under any awarded Agreement with TIPS. Vendor is required to report all sales under the TIPS contract to TIPS. If the TIPS Member entity requesting a price from the awarded Vendor requests the TIPS contract, Vendor must include the TIPS Contract number on any communications with the TIPS Member entity. If awarded, you will be provided access to the Vendor Portal. To report sales, login to the TIPS Vendor Portal and click on the PO's and Payments tab. Pages 3-7 of the <u>Vendor Portal User Guide</u> will walk you through the process of reporting sales to TIPS. Please refer to the TIPS <u>Accounting FAQ's</u> for more information about reporting sales and if you have further questions, contact the Accounting Team at <u>accounting@tips-usa.com</u>. The Vendor or vendor assigned dealers are responsible for keeping record of all sales that go through the TIPS Agreement and submitting same to TIPS.

Upload of Current W-9 Required

Please note that you are required by TIPS to upload a current W-9 Internal Revenue Service (IRS) Tax Form for your entity. This form will be utilized by TIPS to properly identify your entity.

CERTIFICATION REGARDING BOYCOTTING CERTAIN ENERGY COMPANIES (Texas law as of September 1, 2021)

By submitting a proposal to this Solicitation, you certify that you agree, when it is applicable, to the following required by Texas law as of September 1, 2021:

If (a) company is not a sole proprietorship; (b) company has ten (10) or more full-time employees; and (c) this contract has a value of \$100,000 or more that is to be paid wholly or partly from public funds, the following certification shall apply; otherwise, this certification is not required. Pursuant to Tex. Gov't Code Ch. 2274 of SB 13 (87th session), the company hereby certifies and verifies that the company, or any wholly owned subsidiary, majority-owned subsidiary, parent company, or affiliate of these entities or business associations, if any, does not boycott energy companies and will not boycott energy companies during the term of the contract. For purposes of this contract, the term "company" shall mean an organization, association, corporation, partnership, joint venture, limited partnership, limited liability partnership, or limited liability company, that exists to make a profit. The term "boycott energy company" shall mean "without an ordinary business purpose, refusing to deal with, terminating business activities with, or otherwise taking any action intended to penalize, inflict economic harm on, or limit commercial relations with a company because the company (a) engages in the exploration, production, utilization, transportation, sale, or manufacturing of fossil fuel-based energy and does not commit or pledge to meet environmental standards beyond applicable federal and state law, or (b) does business with a company described by paragraph (a)." See Tex. Gov't Code § 809.001(1).

Page 28 of 29 pages Vendor: Federal Signal Corporation 220105 Addendum 1

0

CERTIFICATION PROHIBITING DISCRIMINATION AGAINST FIREARM AND AMMUNITION INDUSTRIES (Texas law as of September 1, 2021)

By submitting a proposal to this Solicitation, you certify that you agree, when it is applicable, to the following required by Texas law as of September 1, 2021:

If (a) company is not a sole proprietorship; (b) company has at least ten (10) full-time employees; (c) this contract has a value of at least \$100,000 that is paid wholly or partly from public funds; (d) the contract is not excepted under Tex. Gov't Code § 2274.003 of SB 19 (87th leg.); and (e) governmental entity has determined that company is not a sole-source provider or governmental entity has not received any bids from a company that is able to provide this written verification, the following certification shall apply; otherwise, this certification is not required. Pursuant to Tex. Gov't Code Ch. 2274 of SB 19 (87th session), the company hereby certifies and verifies that the company, or association, corporation, partnership, joint venture, limited partnership, limited liability partnership, or limited liability company, including a wholly owned subsidiary, majority-owned subsidiary parent company, or affiliate of these entities or associations, that exists to make a profit, does not have a practice, policy, guidance, or directive that discriminates against a firearm entity or firearm trade association and will not discriminate during the term of this contract against a firearm entity or firearm trade association. For purposes of this contract, "discriminate against a firearm entity or firearm trade association" shall mean, with respect to the entity or association, to: "(1) refuse to engage in the trade of any goods or services with the entity or association based solely on its status as a firearm entity or firearm trade association; (2) refrain from continuing an existing business relationship with the entity or association based solely on its status as a firearm entity or firearm trade association; or (3) terminate an existing business relationship with the entity or association based solely on its status as a firearm entity or firearm trade association. See Tex. Gov't Code § 2274.001(3) of SB 19. "Discrimination against a firearm entity or firearm trade association" does not include: "(1) the established policies of a merchant, retail seller, or platform that restrict or prohibit the listing or selling of ammunition, firearms, or firearm accessories; and (2) a company's refusal to engage in the trade of any goods or services, decision to refrain from continuing an existing business relationship, or decision to terminate an existing business relationship to comply with federal, state, or local law, policy, or regulations or a directive by a regulatory agency, or for any traditional business reason that is specific to the customer or potential customer and not based solely on an entity's or association's status as a firearm entity or firearm trade association." See Tex. Gov't Code § 2274.001(3) of SB 19.

0 2

CERTIFICATION REGARDING CERTAIN FOREIGN-OWNED COMPANIES IN CONNECTION WITH CRITICAL INFRASTRUCTURE (Texas law as of September 1, 2021)

By submitting a proposal to this Solicitation, you certify that you agree to the following required by Texas law as of September 1, 2021:

Proposing Company is prohibited from entering into a contract or other agreement relating to critical infrastructure that would grant to the company direct or remote access to or control of critical infrastructure in this state, excluding access specifically allowed by the Proposing Company for product warranty and support purposes. Company, certifies that neither it nor its parent company nor any affiliate of company or its parent company, is (1) owned by or the majority of stock or other ownership interest of the company is held or controlled by individuals who are citizens of China, Iran, North Korea, Russia, or a designated country; (2) a company or other entity, including governmental entity, that is owned or controlled by citizens of or is directly controlled by the government of China, Iran, North Korea, Russia, or a designated country; or (3) headquartered in China, Iran, North Korea, Russia, or a designated country. For purposes of this contract, "critical infrastructure" means "a communication infrastructure system, cybersecurity system, electric grid, hazardous waste treatment system, or water treatment facility." See Tex. Gov't Code § 2274.0101(2) of SB 1226 (87th leg.). The company verifies and certifies that company will not grant direct or remote access to or control of critical infrastructure, except for product warranty and support purposes, to prohibited individuals, companies, or entities, including governmental entities, owned, controlled, or headquartered in China, Iran, North Korea, Russia, or a designated country, as determined by the Governor.

10

Acknowledgement

By submitting this proposal, Vendor certifies that it has read, examined, and understands all portions of this solicitation including but not limited to all attribute questions, attachments, solicitation documents, bid notes, and the Vendor Agreement(s). Vendor certifies that, if found to be necessary by the proposing vendor, vendor has sought the advice of counsel in understanding all portions of the solicitation.

ADDENDUM NO. 1 TIPS 220105 TECHNOLOGY SOLUTIONS, PRODUCTS AND SERVICES

This Addendum #1 <u>does not</u> require action from responding Vendors and <u>does not</u> require resubmission for Vendors who have already submitted. It is only to correct a misstatement originally included in Page 7 of the solicitation attachment entitled "220105 RFP Specifications." The original Page 7 of the solicitation attachment entitled "220105 RFP Specifications" mistakenly stated at the top of the page that, "This solicitation is seeking providers for: Safety Equipment, Supplies and Services." This Addendum No. 1 corrects it to properly state, "This solicitation is seeking providers for: Technology Solutions, Products and Services."

TIPS RFP 220105 Technology Solutions, Products and Services

REFERENCES	

Please provide three (3) references from three different entities, preferably from school districts or other governmental enthe last three years. Additional references may be required. <u>DO NOT INCLUDE TIPS EMPLOYEES AS A REFERENCE.</u>

Verify your references emails are

deliverable and that they agree to provide

a reference. Failure to do this may delay

the evaluation process.

You may provide more than three (3) references.

Entity Name	Contact Person	VALID EMAIL IS REQUIRED	Phone
Clemson University	Sarah Cluster	sarahmc@clemson.edu	478-714-9741
Sevier County, TN	Joey Ayers	jayers@seviercountytn.gov	865-453-4919
Nashville-Davidson County EMA, TN	Jody Clinard	jody.clinard@nashville.gov	615-250-4272
Richardson, TX	Alisha Gimbel	alisha.gimbel@cor.gov	972-744-0900
Hawaii Emergency Management Agency	Ryan Hirae	Ryan.j.hirae@hawaii.gov	808-733-4300 ext. 531

CERTIFICATION BY CORPORATE OFFERER

COMPLETE ONLY IF OFFERER IS A CORPORATION,
THE FOLLOWING CERTIFICATE SHOULD BE EXECUTED AND INCLUDED AS PART OF PROPOSAL FORM/PROPOSAL FORM.

OFFERER:	Federal Signal Corporation	
	(Name of Corporation	
Daniel A. D I, (Name of	OuPre Corporate Secretary)	_certify that I am the Secretary of the Corporation
named as O	FFERER herein above; that	
Brent Gamb	rel	
(Name of per	son who completed proposal docume	nt)
who signed th acting as	e foregoing proposal on behalf of the	corporation offerer is the authorized person that is
VP/GM Sys	stems	
(Title/Position	n of person signing proposal/offer doc	ument within the corporation)
of the said Co authority of it CORPORATE SIGNATURE	Incorporation: State of SEAL if available	s duly signed for and in behalf of said corporation by cope of its corporate powers.

Required Confidential Information Status Form

Name of company				
Brent Gambrel, VP/C			6.1	
	Authorized Company Officer declar	ring below the c	confidential s	status of material
2645 Federal Signal Drive, Universit				
Address	City	State	ZIP	Phone
	ALL VENDORS MUST COMPLETE TH	E ABOVE SECTION	<u>ON</u>	
CONFIDENTIAL INFORMATION SUBMITT	ED IN RESPONSE TO COMPETITIVE PROCUREMEN (ESC8) IS GOVERNED BY TEXAS GOVERNMEN	•		CENTER REGION 8 AND TIPS
ne combined, confidential documents with the sole indicator of which material receives a request, any responsive documential by you in this manner, ESC8 are any release of information required by a Vendor designation of certain documents.	th your proposal submission. If a document is not in your proposal, if any, you deem confidential mentation not deemed confidential by you in the TIPS will follow procedures of controlling stallaw, including Attorney General determination entation as confidential or proprietary, Vendor prehensive proposal, including any information insible or liable for any use or distribution of information of information in the proposal in the proposal including any information in the proposal including any information of information in the proposal including any information of information in the proposal including any including any information in the proposal including any information in the proposal includ	ot attached, it will no in the event TIPS/ES this manner will be a atute(s) regarding ar . Notwithstanding ar 's acceptance of thi deemed confidential	t be considered of C 8 receives a Pulutomatically relay claim of confidery other informations of TIPS Vendor A or proprietary, t	confidential. The copy uploade ablic Information Request. If ES eased. For documents deemed entiality and shall not be liablition provided in this solicitation greement constitutes Vendor o TIPS Members. The proposing
ALL VE	NDORS MUST COMPLETE ONE OF T	HE TWO OPTION	NS BELOW	
all information contained within classify and deem confidential confidential treatment of the en	PROPOSAL CONFIDENTIAL, YOU MUST	attached contains other law(s) an	s material froi d I invoke m	m our proposal that I y statutory rights to
WE DEEM TO BE NOT PUBLIC INI	PAGES OF CLAIMED (FORMATION AND WILL DEFEND THAT C REQUEST IS MADE FOR OUR PROPOSA	LAIM TO THE TEX		
Signature_		Date		
	OR			

Date 2-10-2022

Confidentiality Claim Form Rev 10292021SR

this sheet with our response to Education Service Center Region 8 and TIPS.



LIMITED WARRANTY TERMS AND CONDITIONS

Effective October 11, 2021

Federal Signal Corporation ("Federal Signal"), subject to the terms, conditions and exceptions contained herein, warrants each NEW product to be free from defects in material and workmanship, under normal and proper use, care, maintenance and required service only. Start of Warranty, Warranty periods and exceptions to the foregoing Limited Warranty are contained on the Schedule of Products included in this document and are subject to change at the sole discretion of Federal Signal.

SPECIFIC EXCLUSIONS AND EXCEPTIONS

This Limited Warranty does NOT apply nor is it extended to products that are not manufactured by Federal Signal. These products may be covered by a separate limited warranty provided by the particular manufacturer and all claims and questions regarding the same are to be directed to the particular manufacturer. Goods sourced by Seller from a third party for resale to Buyer shall carry only the warranty extended by the original manufacturer.

Domes, lenses, lamps and batteries installed on Federal Signal products are specifically excluded. Repair or replacement of a ny product(s) or part(s) under this warranty does NOT extend the term of this warranty, and such product(s) or part(s) shall remain covered by the unexpired portion of the warranty period or for ninety (90) days from the date of return to Federal Signal, whichever is late r. This limited warranty applies ONLY to the initial or first installation of the product. This limited warranty shall not apply to products (1) that have been subjected to neglect, abuse, misuse, improper installation, inadequate maintenance, or damage due to improper use of cleaning or cleaning materials or chemicals, or non-compliance with Federal Signal's storage, installation, operation, maintenance or environmental requirements; (2) that have undergone any modification or repair not previously authorized by Federal Signal in writing, or service, repair or modification by or from any facility other than an authorized Federal Signal service center or technician, or that use non-authorized software or spare or replacement parts; or (3) that fail due to reasonable and normal use or wear and tear, or materials made, furnished or specified by the Buyer or end user.

During the specific warranty periods set forth below, Federal Signal will, at its sole option, repair or replace the product(s) or particular part(s) that are found to be defective in either material or workmanship or, in its sole discretion refund the purchase price for such product(s) or part(s), which are returned or delivered, transport or shipping prepaid by the Buyer or end user, to either Federal Signal or its designated and authorized warranty service center. This limited warranty does not cover travel expenses, the cost of specialized equipment for gaining access to the product(s) or part(s), or labor charges for removal and re-installation of the product.

No person or affiliated company representative is authorized to alter the terms of this warranty, to give any other warranties, to extend the term or duration of this warranty, or to assume any other liability on behalf of Federal Signal in connection with the sale, servicing or repair of any product manufactured by the Federal Signal.

Federal Signal reserves the right to make design changes and improvements in its products without imposing any obligation upon itself to change or improve previously manufactured products.

The use in the product of any part other than parts approved by Federal Signal may invalidate this warranty. Federal Signal reserves the right to determine, in its sole discretion, if the use of non-approved parts invalidates this warranty.

THIS WARRANTY IS IN LIEU OF ALL OTHER WARRANTIES, EXPRESS OR IMPLIED, INCLUDING, WITHOUT LIMITATION, WARRANTIES OF MERCHANTABILITY AND FITNESS FOR A PARTICULAR PURPOSE, AND REGARDLESS OF ANY FAILURE OF ESSENTIAL PURPOSE. ALL OTHER WARRANTIES OF WHATSOEVER KIND AND NATURE, WHETHER EXISTING IN CONTRACT OR AT LAW, ARE HEREBY AND FOREVER DISCLAIMED.

UNDER NO CIRCUMSTANCES WILL FEDERAL SIGNAL BE LIABLE OR RESPONSIBLE FOR SPECIAL, COMPENSATORY, INCIDENTAL, CONSEQUENTIAL OR PUNITIVE DAMAGES, LOST PROFITS, LOST SALES, OR LOSS OF USE OR LOSS OF BUSINESS OPPORTUNITY BY OR THROUGH THE USE OF THE PRODUCT. FEDERAL SIGNAL'S SOLE AND MAXIMUM LIABILITY WITH RESPECT TO THE PRODUCT, OTHER THAN ITS OBLIGATIONS SET FORTH ABOVE, SHALL BE THE TOTAL PURCHASE PRICE PAID FOR THE PRODUCT.



LIMITED WARRANTY— schedule of products

Effective January 178, 20221

Warranty Period for Parts replacement from the date of manufacture stamped on the product Warranty period for Factory Labor from the date of delivery to the first user-purchaser

STANDARD WARRANTY COVERAGE		
Mounts, brackets, all other products not specifically listed below	3 years	3 years
AUDIBLE		,
Speakers	2 years	1 year
Platinum 3000 Series	5 years	5 years
Pathfinder	5 years	5 years
LED Products		
All LED (Light Emitting Diode) products unless otherwise noted	5 years	5 years
LED rotating light assemblies from all light bars and beacons	5 years	5 years
Micro Pulse LED lights (shipped prior to January 1, 2021)	3 years	3 years
Micro Pulse LED lights (shipped on or after January 1, 2021)	5 years	5 years
416300 Series (shipped prior to January 1, 2021)	3 years	3 years
416300 Series (shipped on or after January 1, 2021)	5 years	5 years
MB1 LED Message Board	3 years	3 years
Commander Series Flex	2 years	2 years
COM550, COM750, COM1200	3 years	3 years
4200S, 8200S, 8200S Signal Master, 8200S Signal Master Arrow	3 years	3 years
STROBE PRODUCTS		
Strobe flash tubes	1 year	1 year
OTHER PRODUCTS		
Littlite Map lights	5-year warranty on LED components Limited lifetime warranty on mechanical components	5-year warranty on LED components Limited lifetime warranty on mechanical components
CAM Reverse Camera/Monitor Systems	3 years	3 years
Stinger Spike Systems ,	5 years	5 years
PBX Series	3 years	3 years
Perimeter Light Programmer	1 year	1 year
DOT Flasher	3 years	3 years
Atkin son Dynamics Intercoms	2 years	1 year
Note: Domes, Ienses, Iamps, and batteries are NOT covered underw	varranty.	-



Federal Signal Corporation – Integrated Systems Division

PRODUCT*	WARRANTY PERIOD FOR PARTS REPLACEMENT AND FACTORY PERFORMED LABOR**
Mechanical Siren	
2001-130 / 508-128 / Equinox Eclipse8 / Model 2	5 years parts and labor from date of delivery, return to factory for service
ELECTRONIC SIRENS	
MOD1004B / MOD2008B / MOD3012B	
MOD4036B / MOD5020B / MOD6024B	2 years parts and labor from date of delivery, return to factory for service
MOD8032B	2 years parts and labor normalite or delivery, return to ractory for service
DSA2/3/4/5/6	
CONTROLLERS	
SS2000+	
FC Controllers	2 years parts and labor from date of delivery, return to factory for service
DCFCTBD Controllers UV/UVRI / UVIC Controllers	
SIGNALING DEVICES	
Beacons / Speakers / Sounders	
ECHO Intercoms	5 years parts and labor from date of delivery, return to factory for service
SelecTone Controllers	5 years parts and labor horituate of delivery, return to factory for service
AudioMaster products	
Atkinson Products	2 years parts and labor from date of delivery, return to factory for service
MISCELLANEOUS	
IP Informers / Radio Informers	
SignalTech – Beacons, Sounders, Strobes	1 year parts and labor from date of delivery, return to factory for service
FT400BX	
OEM PRODUCTS (SUCH AS)	
PC Equipment	
Field Devices	
Security and LPR products	Federal Signal utilizes the original manufacturer's warranty
Batteries	r odolar orginar dame oo dho originar manadanor o mananty
UPS Systems	
PABX Systems PAGA	
	18 months from shipment or 12 months from commissioning/system field acceptance whichever
PAGA	is sooner covering parts and labor, return to factory for service
SOFTWARE	
Commander (SFCD-XX)	Free from defects for 12 months from date of acceptance, Software Maintenance Agreements
SmartMsg Federal Signal offers extended warrantie	available s and software maintenance agreements – contact Federal Signal for further information
**On-site services not included	s and software maintenance agreements – contacti ederal orginarior future illioiniduori
	nstalled on Federal Signal products are specifically excluded

*** Domes, lenses, lamps and batteries installed on Federal Signal products are specifically excluded When Federal Signal has provided a turn-key installation including optimization and/or com-missioning services, Federal Signal will provide on-sit warranty service during the first 60-days after completion of the installation.



Federal Signal Corporation (<u>www.fedsig.com</u>) is providing the following documents to describe an overview of the offerings included in our catalogs to be provided upon request.

Warning and Mass Notification (Equipment and Services)

• Equipment brochure included after this page.

Work Truck/Heavy Duty (Equipment)

Brochure included after this page.

Signaling (Equipment)

• Brochure - https://www.fedsig.com/sites/default/files/industrial_systems_guide/index.html

Police (Equipment)

• Website - https://www.fedsig.com/police-products

Note: Catalog pricing will NOT include Stinger products.





Notes:

79

Notes:

Warning & Mass Notification Systems

Control	
Commander® On-Premises Siren Control and Messaging System	4
CommanderOne® Cloud-Based Control for Your Warning Systems	6
CommanderAssist® Mass Notification Dynamic Messaging Software	. 10
Commander® P25 P25 Compliant Warning System	. 14
SS2000+ Series C Local Hardware Activation Point	. 16
Intelligent Systems	
I-IP15 Series C 15W IP-enabled Speaker	. 20
I-IP15X Series C Informer15 IP enabled 15 W HazLoc speaker I-IP-IO & I-IPW Series R	. 22
Informer-IP, Intercom and Alarm Initiation Point	. 24
Dual Rack Mount Informer-PA for Public Address Interface	. 26
Informer Sensor Interface Unit	. 28
Informer100 Speaker	. 30
Informer100 HazLoc Speaker	. 32
Electronic and Giant Voice Siren System	ms
RF100 UltraVoice® Compact Siren/Speaker	. 34
RF100X UltraVoice Hazardous are siren/speaker	. 36
MOD Series Modulator® High Powered Omni Speaker	. 38
MOD6032B Modulator® High Powered Omni Speaker	. 40
DSA Directional Speaker Array	. 42
UVRI-B Ultravoice® Indoor Remote Interface Controller	. 44
UVIC-B Ultravoice® Indoor Controller	. 46
UVLOC-B Ultravoice® UVLOC-B Local Operating Console	. 48
UV UltraVoice Electronic Siren Controller	. 50

VRI ItraVoice Remote Interface Indoor/Outdoor Controller	52
SA1 00W Non-amplified Speaker	54
SA1X azardous Location 100W Non-Amplified Speaker	56
HIOW, I-UIOW, I-HIO and I-UIO Iformer Tone-Alert Radio	58
N-WSSPA, EN-WSTPA and EN-CSTA	
peakers & Strobes Emergency Notification	60
Mechanical Siren Systems	
001-30 and Equinox igh Power, Directional Rotating Siren	62
08-128 igh Powdered Outdoor Siren	64
Nodel 2 Imni-Directional Siren	66
lipse8 mni-Directional Siren	
C iren Controller	
CTBD	/ (
wo-way control and status monitoring	72
CFCTBD wo-way Digital Controller for Electro-Mechanical Sirens	74
ample Ordering Configurations for lectro-Mechanical Sirens	76





Commander® On-Premises

Siren Control and Messaging System

The Commander siren control system offers both secure activation and status monitoring of any alert and notification system. From Giant Voice to Mechanical and Intelligent siren systems, Commander is designed to control, monitor, and link your warning system.

Federal Signal Commander continues to evolve to meet the challenging demands of customers throughout the world to provide a system unmatched in its features and ease of use. Commander offers Emergency Managers and system operators complete, secure activation and status monitoring of any siren system. From siren activation to in-building alerting, this system is designed to provide your facility with complete alert and notification capability.

From controlling 1 siren to 511, the system can expand to accommodate your changing needs. Federal Commander provides an easy to use activation screen. Administrators can program 50 Hotkeys to activate all sirens, zones, or individual sirens. Each Hotkey can be programmed to include a text, email,

or voice message. A single Hotkey can activate sirens and send informational messages simultaneously.



Categorize hotkeys to activate as all sirens. zones or individual sirens

FEATURES

- Control of municipal, county and state siren systems
- · Control of Giant Voice systems · Control of Intelligent Systems
- PC or Server based system
- Controls up to 511 sirens
- Support for analog, digital (P25/Tetra), IP, cellular, satellite and landline communications

Modbus compatible

- App and web based control using optional CommanderOne
- · Secure communications with 128 & AES 256 encryption and time-based encryption
- Custom user interface for your specific application

Commander can be integrated as a fully compliant APCO Project 25 (P25) two-way communications outdoor/indoor warning system.

Commander has integrated networking and messaging capabilities.

- Networking allows the system to operate radio systems and IP systems simultaneously.
 Messaging provides personalized alerts to devices such as cell phone, computer, pager, handheld radio, etc. Messaging provides additional information to key personnel or to citizens.

Activation of sirens based on polygons from National Weather Service is provided using the CommanderOne web based control. CommanderOne integrates automatically with your local siren activation system to provide "anywhere" activation, control and monitoring.

Siren Controllers are available for both electronic sirens, speakers, and electromechanical sirens. These controllers come equipped with over-the-air programmability via secure digital technology.

FEDERAL SIGNAL

Sample Ordering Configurations for Electro-Mechanical Sirens

Identify the components needed when ordering

TWO-WAY WITH RADIO

Configuration 8:	Activation Control Point with GUI/PC and Base Radio
X-PC-22	PC with 22 inch monitor

SFCD255 SS2000+

Federal Commander Software (255 RTUs)
Digital and DTMF Control Station, Desk Mount Base
Base Station High band Radio Package (order part no. BSU for UHF)

AMB-W Antenna Mounting Bracket, Wall

Configuration 9: 2001 Siren with two-way control, radio, 120VAC to battery operation 2001-130 Siren Head

2001-130
Sime Head Two-Way Control, radio, 120/4L to pattery operation Sime Head Two-Way Digital Controller/Decode/Sensors (High band)
Nominal 240/4C to 48VDC/120/4C Power Converter 155000074-02
QN 4 - Battery sealed AGM 105Ah (MK Battery BA31)
Side gain Ormai natenna, plus cable (Order OMNI antenna that matches desired frequency range) DCFCTBDH

Configuration 10: 2001 Siren with two-way control, radio, 240VAC to battery operation 2001-130 Siren Head

OMNI-xx

2001-130 C2001-130 C2001-1

TWO-WAY WITH P25 (PROJECT 25 DIGITAL) RADIO

Configuration 8: Activation Control Point with GUI/PC and P25 Base Radio (SS2000+ not required) PC with 22 inch monitor Federal Commander Software (255 RTUs, minimum software version 14.5) Federal Commander IP Software key (Cellular/P25) P25 Station Radio Package (BSPE if digital encryption desired)

X-PC-22

SECD255

SFCD-IP BSP

Configuration 12: 2001 Siren with two-way control, radio, 120VAC to battery operation Siren Head DCFCTBDH Two-Way Digital Controller/Decoder/Sensors (High band)

Infiguration 12: 2001-130 Siren Head Siren Head Siren Head Siren Head Siren Head Siren Head DEFCTBDH Two-Way Digital Controller/Decoder/Sensors (High band) APX P25 Radio Upgrade (if radio purchase not required, must purchase Q-APX-FCIK, FC 15500007-AV2 Qf y4 - Battery sealed AGM 105Ah (MK Battery 8A31) 3dB gain Omni antenna, plus cable (Order OMNI antenna that matches desired frequency range)

Configuration 13: 2001 Siren with two-way control, radio, 240VAC to battery operation

2001-130 DCFCTBDH

Siren Head
Two-Way Digital Controlled/Decoder/Sensors (High band)
Nominal 240VAC to 48VDC/120VAC Power Cornwerter
Qty 4 - Battery sealed AGM 105Ah (MK Battery 8A31)
3d8 gan Omni antenna, plus cable (Order OMM) antenna that matches desired frequency range) 2001TRBP 15500007A-02



Sample Ordering Configurations for Electro-Mechanical Sirens

Identify the components needed when ordering

ONE-WAY WITHOUT RADIO

Configuration 1: 2001 Siren with one-way controller, no radio, 240VAC Powering, no batteries 2001-1-30 Siren Head AC Transformer and Contractor Enclosure for Eclipse8, 2001 or 508 Sirens

AC Transformer and Contractor Enclosure for Eclipse8, 2001 or 508 Sirens Federal Controller/Timer

Configuration 2: 2001 Siren with one-way controller, no radio, battery operation

 2001-130
 Siren Head

 DCFCB
 Federal Controller/Timer

 15500007A-02
 Qty 4 - Battery sealed AGM 105Ah (MK Battery 8A31)

Configuration 3: 2001 Siren with one-way controller, no radio, battery operation

 2001-130
 Siren Head

 2001TBRP
 Nominal 240VAC to 48VDC/120VAC Power Converter

 DCFCB
 Federal Controller/Timer

 15500007A-02
 Qty 4 - Battery sealed AGM 105Ah (MK Battery 8A31)

ONE-WAY WITH RADIO

 Configuration 4:
 Activation Control Point

 S52000+
 Digital and DTMF Control Station, Desk Mount

 BSH
 Base Station High band Radio Package (order part no. BSU for UHF)

508 Siren with one-way control, radio, 240VAC Powering, no batteries

Sub siren with one-way control, radio, ZauvAL Powering, no batteri Siren Head AC Transformer and Contractor Enclosure for Eclipse8, 2001 or 508 Sirens Federal Controller/Timer (order part no. FCU for UHF) Antenna mounting bracket for RP164 25 ft. Cable

508-128 2001-AC FCH RP164 AMB-RP164 10A3

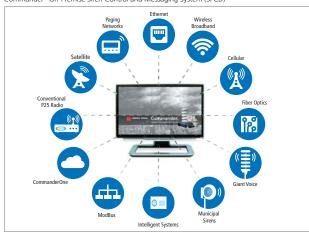
Configuration 6: 2001 Siren with one-way control, radio, 120VAC to battery operation 2001-130 Siren Head DCFCBH High band Federal Controller/Timer (order part no. DCFCBU for UHF) Siren Head High band Federal Controller/Timer (order part no. DCFCBU for UHF) Qby 4 - Battery sealed AGM 105Ah (MK Battery 8A31) Antenna Antenna mounting bracket for RP164 Antenna mounting bracket for RP164 25 ft. Cable

15500007A-02

AMB-RP164 10A3

Configuration 7: 2001 Siren with one-way control, radio, 240VAC to Battery Operation
2001-130 Siren Head
2001178BP
DCFCRH High band Federal Controllec/Timer (order part no. DCFCBU for UHF)
155000072-02 (Dy 4 - Battery sealed AGM 105Ah (MK Battery 8A31) Antenna
RP164 AMB-RP164 Antenna mounting bracket for RP164
AMB-RP164 Antenna mounting bracket for RP164
10A3 25 ft. Cable

Commander® On-Premise Siren Control and Messaging System (SFCD)



RTU Capacity: Up to 511 siren RTU's Communications: Analog, Digital, P25 radio systems Cellular, satellite, IP networks, Landline communications

Security: Time based encryption, 128 bit/256 bit AES encryption. User, password and role based security. Hardware Activation: SS2000+ local activation point. Siren activations using Intelligent System Informers

RTU types: Mechanical, Ultravoice giant voice systems, and Intelligent Systems using Informer product line

Giant Voice: Live PA, Text-to-speech and WAV file broadcasts

Intelligent Systems: Informer product line Desk / Wall / Rack / Outdoor Systems Two-way Intercom and recording Custom and specialized alert and notification systems Zoning: Unlimited zone creation

System: Alarm logging and reporting of siren activation and monitoring using customized maps

Language: English default with optional multi-language

System Backup: Create and restore system back up files

for up to 255 sites for up to 511 sites

Windows application software:

for up to 10 sites

Part Number

SECD10 SFCD25 SFCD255

SFCD512

SS2000+

OPTIONAL ACCESSORIES Description Part Number Warranty, up to 10 users SECD-W10 Warranty, up to 25 users Warranty, up to 255 users Warranty, up to 511 users SFCD-W255 Upgrade, to 25 sites SFCDUPI Upgrade, to 255 sites Upgrade, to 511 sites SFCDUPII SFCDUPIII TCP/ IP client software (5 seats) SFCDCLNT Client software extended one-year warranty SECDCLNT-W Modem Server with Windows®, 22" flat screen monitor X-PCS-22 120V Uninterruptible Power Supply X-UPS

Desktop Controller



CommanderOne®

Cloud-Based Control for Warning Systems

CommanderOne® is the latest innovation that allows you to connect with your most critical asset anytime, anyplace. CommanderOnes to the aleast inflovation that allows you to connect winy your most critical asset arryune, anypiace. The CommanderOne cloud-based platform enables you to monitor and control your warning sirens from any desktop or mobile device. It offers real-time data with actionable insights, enabling you to make important decisions quickly. We understand that replacing a legacy infrastructure with new smart devices may be cost prohibitive, therefore,

we understand that replacing a legacy intrastructure with new smart devices may be cost promibitive, therefore, CommanderOne leverages your existing refearal signal warning system and makes its smarter. With its simple dashoard and intuitive interface, CommanderOne is designed to make your mission successful in critical moments. CommanderOne is easily interprated with your existing Commander One-premise system. CommanderOne communicates with your system through a secure network communications interface. As changes occur with the On-Premise system those changes are mirrored on the cloud-based control system. Siren activation and monitoring can occur from anywhere from virtually any device. The map interface provides status indications with annual activations or use-defined polygons. Automatic or prompted weather based polygons siren activation is available for all CommanderOne users.



User Experience – The Intuitive Interface is simple to set up, always up-to-date, and connects to your on-premise Commander control system.

Map-based Activation – Location of sirens and their status is critical. Use the geo-intelligent interface to see an overview of your system.

Desktop Freedom – Access your system from any computer connected to the internet.

Mobile – A user-friendly app for iOS and Android. It has a web-based console with a mobile responsive GUI.

Security – We understand that security is your top priority. CommanderOne utilizes IPSEC over SSL with a multi-layered authentication mechanism.

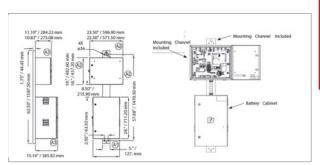
Weather Activation – All CommanderOne systems will have access to activate sirens based on weather-based polygons

Auto-Sync Hotkeys – No need to keep multiple locations synchronized, your Hotkey activation settings are automatically created in CommanderOne.

Messaging - Keep in contact with employees and first responders via email, 5MS, and voice. Create on the fly messages or templates to streamline your workflow.

Scalability - CommanderOne platform is scalable from a few devices to hundreds of devices. It leverages a global network of data centers to maintain availability while securing your data.

Two-Way Digital Controller for Electro-Mechanical Sirens (DCFCTBD)



S P E C I F I C A T I O N S

Operating Temperature:	-22°F to 149°F / -30°C to 65°C
AC supply voltage:	120VAC @ 4.0 Amps
	240VAC @ 2.0 Amps
Battery Backup:	48VDC
Current Draw: +/- 10%, 5	0/60 Hz, maximum standby current
DCFCTBD Power Supply:	6A @ 13.3VDC
Battery Backup:	48VDC
Current Draw:	< 0.2 amps in standby
Serial Port Protocol:	RS232C 1200, N, 8, 1
Programmable Frequency: 1	Power Out and Private Line options.
For further details, o	onsult the Vertex® product manual.
EAS: Support:	s standard EAS codes and wildcards
POCSAG: Supports binary	AFSK 512 Baud numeric messages.
4 relay outputs:	SPST
Contact Rating:(4 relays standa	ard) 5A @ 28VDC - 8A @ 240VAC
Shipping Weight:	
DCFCTB Total Weight (includ	ing batteries) 364 lbs 165 kg
Shipping Weight (excluding b	patteries) 300 lbs 136 kg
2001TRBP Net Weight	150 lbs 68 kg
2001TRBP Shipping Weight	190 lbs 86.2 kg

Contact our Federal Signal Sales Engineers to design a system that meets your specific requirements.

Description	Part Number
Two-way Controller DC Powered, no radio	DCFCTBD
Two-way Controller, Radio	
Controlled, DC Powered (H=high band, U=UHF)	DCFCTBDH/U

Antenna and cable are not included with radio activation control and must be ordered separately

Batteries required. Call for assistance with specific system requirements

DCFCTBD-IP

OPTIONAL ACCESSORIES

Description Part Number Federal programming software (Non-digital applications) **FSPWARE** Commander® Software System *10, 25, 255, or 512 Site Licer SFCD* 2001TRBP 208-240VAC operation Activation system SS2000+ Solar powered option Contact Federal Signal Antenna Contact Federal Signal



► Model DCFCTBD

Two-Way Digital Controller for Electro-Mechanical Sirens

Federal Signal DCFCTBD siren controllers are two-way digital, batteny-operated/back-up and status monitoring systems for use with the Federal Signal 2001-130, Equinox, 508-128 and Eclipse8 sirens. The DCFCTBD siren controller typically interfaces with off-the-shelf two-way radio transceivers and communicates to a base controller. DCFCTBD siren controller can be used with radios utilizing single-tone, two-tone sequential, DTMF, PCCSAG, AFSK, EAS and digital formats such as P25 and Tetra. The DCFCTBD controllers can be equipped with optional communications such as landline, IP, fiber, statellite, and cellular. This makes DCFCTBD siren controllers compatible with virtually any existing pisren control system or communication method. There are four local inputs and four local push buttons for activation, plus a reset option.

Comminisation intension. There are lost incomings and not local pubs in until not local pubs in until not local pubs and possible properties. Description of the properties of

FEATURES

- Two-way radio control and status monitoring
- Simultaneous two-tone sequential, DTMF, EAS, POCSAG, and digital AFSK decoding for security
- Able to utilize multiple communication paths for redundancy
- Controls mechanical sirens, including models 2001-130, Equinox, 508-128 and Eclipse8
- Solar options available
- Push buttons for local activation · Landline, Ethernet (IP) or radio control
- UL Listed for general signaling
- DNV Certified

CommanderOne® Cloud-Based Control for Your Warning Systems

Desktop and Mobile

Desktop

The dashboard is designed to give you the status of the system in seconds. It utilizes Bing Maps, and its responsive design enables colored icons to reflect the status of each site and control point. Each status monitor is color-coded to quickly gain insight about your system.



Mobile

Native iOS and Android Native iOS and Androic apps let you control and monitor your system from virtually anywhere. It shows all the alarms by a single click. Just like other apps, the system can be refreshed with a slide of a fineer. slide of a finger.



REQUESTING AUTHORIZATION TO INITIATE |



Security

CommanderOne is secure by design. We use One Time Passwords, Token-Based Security and industry standard SSL to secure your communications.

Our new Multi-User Authentication takes security to the next level by allowing you to configure Hotkeys, Macros or Functions with an authorization level, which require varying levels of authorization. From simple passwords to app-based authentication. This means that you can set-up CommanderOne so that no one activates a function without another person verifying that activation, like two people needing their keys turned at the same time to open a locked door.

Weather

CommanderOne Accureeather® brings automatic and prompted activation based on weather events. Using a simple "if this then that" interface, you choose them from events, such as a 911 telephone outage to a Winter Weather Advisory and the actions associated with them. From the Accureeather interface, you can send a simple message to your staff when watches are posted in surrounding counties, or activate the sirens when National Weather Service posts a Tornado Warning.



CommanderOne® Cloud-Based Control for Your Warning Systems

Messaging

CommanderOne Messaging is a new addition to the CommanderOne Cloud-Based Control system. Messaging adds the ability to quickly and easily contact your employees using our CommanderOne activation systems, either via the web or mobile app, on your smartphone.

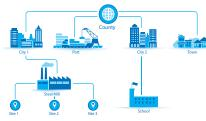
Messaging allows users to create templates, ad-hoc messages and even dynamically add phone numbers or emails at the time of message creation. Utilizing CommanderOne macros, you can activate a siren Hotkey and at the same time, a messaging template. Templates allow for operators to create scenarios ahead of time, adding all users and information in a ready-to-go, one-button activation.

Messaging add-on is designed around you and your first responders, by keeping it simple and easy for you to message your crew while activating the sirens. With simple, easy to understand plans, administrators can add messaging to their existing CommanderOne systems.

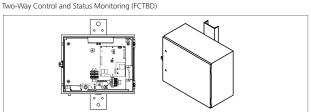
Messaging builds upon the strengths of the CommanderOne platform and can allow administrators to send out operational alerts and automated messages the moment NOAA issues alerts.



Scalable Centralized Command and Control



CommanderOne is designed for a centralized command and control by managing disparate systems. Whether you have one site or multiple sites, you need a single dashboard to monitor and manage your network.



S P E C I F I C A T I O N S

120 or 240VAC ±10%, 60Hz 3A AC Input Voltage: DC charger/radio power: 120 or 240VAC switch selectable Sealed Lead Acid/12A Hr Battery: 4 Relays, contact rating:

Number of remote activation inputs:

Audio Output: 0-2V peak to peak, maximum load 8 ohms Environmental: Temperature Humidity -22°F to 149°F / -30°C to 65°C 0-98% non-condensing 95 lbs Net Weight 43.2 kg

155 lbs 7 Shipping Weight 0.5 kg 19" x 23" x 11.2" (48.3 cm x 60 cm x 28.5 cm) Dimensions H x W x D: Shipping Weight: 155 lbs 70.3 kg

REPLACEMENT PARTS

Description	Part Number
12VDC Charger	Q20000288
12VDC Battery	Q155193A
FC+ Control Board	Q2000200C

Contact our Federal Signal Sales Engineers to design a system that meets your specific requirements.

	t Numbe
Two-way Controller with FCMPlus Control Board and radio	FCTBD
Two-way Controller with FCMPlus Control Board and Radio, high band 148-174 MHz	FCTBDH
Two-way Controller with FCMPlus Control Board and Radio, UHF band 403-470 MHz	FCTBDU
Two-way IP-enabled Electro-mechanical Controller	FCTBD-IF
Notes:	

Broadband radio and Commander software sold separately

OPTIONAL ACCESSORIES

Description	Part Number
Windows Programming Software (Non-digital applications)	FSPWARE
Commander® Software System, *10, 25, 255, or 512 Site License	SFCD*
Hardware Controller	SS2000+
Telco Base, Landline	TB-LL
Single motor AC current sensor	SK-SM
Three motor AC current sensor	SK-3M
Single phase, 120VAC voltage sensor	SK1-120
Single phase, 240VAC voltage sensor	SK1-240
3-phase, 240VAC voltage sensor	SK3-240
3-phase, 480VAC voltage sensor	SK3-480

See Project 25 product on page 248 for optional P25 configuration accessories if desired





► Model FCTBD

Two-way control and status monitoring

The FCTBD controller can control and monitor any electro-mechanical siren, and may be used in conjunction with the S52000+ or Commander PC based software located at a central command point. The FCTBD will automatically report change in status back to the central command point through radio, it, ecleular, satellite or landline connections. The central command point can also poll the FCTBD for current status conditions. Status indictors are provided for intrusion alerts, activations and power issues. The FCTBD offers the ability to monitor six remote sensor inputs, such as: AC power, low battery and up to three additional sensors to monitor siren operation. The FCTBD is packaged in a NEMA 4 aluminum weatherproof cabinet and comes equipped with DIN rail for 120 or 240VAC power connections, 120/240VAC to 12VDC power supply, gel battery, FCM Plus control board, and AC power surge protection. Power writing is fuse protected, with replaceable fuses. Standard features include intrusion switch for detection of door opening. Battery backup for FCM control board and radio communications.

Control board and radio communications.

The FCTBD can also be ordered as FCTBDH and FCTBDU which includes a Vertex radio transceiver (FCTBDH = high band or FCTBDU = JHIP). FSPWABE, an optional software package, enables connection to a computer to modify supplied timing or to create unique on/off patterns for control of external equipment, such as sirens. Programming options via FSPWABE include radio frequency, two-tone sequential tones/DTMF decoding digits for security, custom audible signal tones and independent control of output relays and timing patterns for electro-mechanical sirens. Up to six control codes may be programmed and activated by any combination of two-tone sequential, DTMF, EAS, POCSAG, and digital AFSK. Four of the timing sequences can be initiated using local push buttons or remotely through dry contract closures. The second commander Software and SS2000+ allows remote control activation, monitoring and networking of multiple FCTBD Controllers. Controllers.

The FCTBD can also be equipped with an IP interface to allow high speed connections to the siren controller Federal Signal recommends use of Commander software to create a fully redundant siren control system. The FCTBD is an ideal choice for upgrading or retrofitting one-way controls to two-way status monitoring for use with existing electro-mechanical sirens like the Federal Signal 2001-130, Equinox, 508-128, Eclipse8 and Model 2 sirens.

FEATURES

- Two-way control, activation and status monitoring
- Four individually programmable output relays
 Six built in siren tone signals for PA/Intercom
- External inputs for sensors and activation
- · Push buttons for local activation
- 120 or 240VAC power UL and cUL listed, and DNV certified
- Simultaneous two-tone sequential, DTMF, EAS, POCSAG, and digital AFSK decoding for security

CommanderOne® Cloud-Based Control for Your Warning Systems

Select CommanderOne Model for Annual Subscription

	Standard	Professional	Enterprise
Model Number*	COMMANDER1-S	COMMANDER1-P	COMMANDER1-E
Number of Users ¹	5	20	Per quote
Number of Organizations	1	2-5	5+
Accuweather included	Yes	Yes	Yes
In Release Commander Upgrade	Yes	Yes	Yes

*Includes Remote Implementation Support. For on-site support and training, contact your Federal Signal representative for a quote.

CommanderOne with Messaging Annual Subscription

	Standard
Model Number*	COMMANDER1-SM
Users ¹	5
Messaging Recipients ²	200
Messages Per Month	500

*Includes Remote Implementation Support. For on-site support and training, contact your Federal Signal representative for a quote.

¹ Users: Users defined as full ability to activate and create messages also includes CommanderOne APP. (Admin has ability to control USER rights)

² Recipient: Recipient defined as having the ability to receive messages via text or email.



Mass Notification Customized Messaging Software







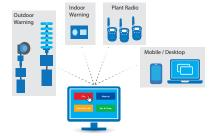


Dynamic Messaging with series of decisions Simplifies implementation of your Emergency Response Plan

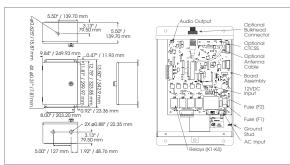
CommanderAssist® is designed to take a complicated emergency situation and make it simple to manage. CommanderAssist expands Federal Signal Commander On-Premise Siren Control and Messaging System to a customized scenario-based interface.

Federal Signal works with you and your staff to create a custom menu to guide the user thru incident-based decisions. Messages are pre-recorded in precise segments such as "Fire In" and "Admin Area"; and the custom menu guides the user thru pre-determined areas, such as plant areas or counties to deliver a clear, consistent alert.

In combination with a voice-capable speaker, CommanderAssist becomes a powerful tool in your emergency plan. Pre-recorded messages and tones are deployed over Giant Voice speaker systems including Federal Signal's Modulator sire, Informer tone-later devices, indoor speakers, and handheld plant radios for mass notification. Messages can also be delivered over via e-mail and text messaging.



Siren Controller (FC)



S P E C I F I C A T I O N S

AC Input Voltage:	120 or 2	40VAC ±10%, 60Hz
DC Input Voltage:		nA max @ 48VDC or I0mA max @ 12VDC
4 Relays, contact ra	ting:	8A @ 120/240VAC 5A @ 24VDC
Number of remote	activation inputs:	4
Audio Output: 0-2\	/ peak to peak, ma	ximum load 8 ohms

Temperature Humidity -22°F to 149°F / -30°C to 65°C 0-98% non-condensing 13.5" x 10" x 6" (34.3 cm x 25.4 cm x 15.3 cm) 12 lbs Net Weight:

Contact our Federal Signal Sales Engineers to design a system that meets your specific requirements.

Description	Part Number
Controller with FC Controller Board	FC
Controller with one-way high-band (150 - 174 MHz) radio receiver	FCH
Controller with one-way UHF band (450 - 470MHz) radio receiver	FCU

	OTTIONAL ACCESSORIE	
t Number	Description Par	
FSPWARE	Federal programming software (Non-digital applications)	
FS-PL1	Tone Coded and Digital Coded Squelch Decode	
PBS-4	Outdoor NEMA 4 Push-button Panel	
⊂, 2001-AC	208-240VAC Transformer rectifier with 48VD 120VAC and contactors with enclosure	
RC2W-120	Motor starter/cabinet NEMA 3R 120VAC F	
RC2W-240	Motor starter/cabinet NEMA 3R 240VAC F	
2-120	Model 2, 120VAC/DC Omni-directional Siren	
2-240	Model 2, 240VAC/DC Omni-directional Siren	
PMS	Model 2 Pole Mount	

Desc	rip	tic	n								Par	t N	um	ber
FC C	on	trol	Вс	aro	i					(Q2(000	02	00D
Radio	o R	ece	ive	r H	igh	-Ba	and			Q2	200	524	100	i-02
Radio	o R	ece	ive	r U	HF	Ва	nd			Q2	200	524	100	i-03
Cont high									ceive	er		Q	-FC	МН
Q-FC UHF											зу	Q	-FC	MU



► Model FC

Siren Controller




of use, and is equipped with a plug for the top RF hole and an AC lightning surge arrester.

Radios models available are FCH (high-band) and FCU (UHF) which include a synthesized radio receiver. Also available is FSPWARE, a software package that enables computer connection to modify supplied timing or to create unique on/off patterns for control of external equipment. Programming options via FSPWARE include radio receiver frequency, two-tone sequential tones/DTMF decoding digits for security, custom audible signal tones and independent control of output relays and timing patterns for electro-mechanical sirens. Up to six control codes may be programmed and activated through any combination of two-tone sequential, DTMF, EAS, POCSAG, or digital AFSK. Four of the timing sequences can be initiated using local push buttons or remotely through dry contact closures. The use of SFCD Software and SS2000+ allows remote control activation of multiple FC Controllers.

The Federal Controller is an ideal choice to control Eclipse8 and Model 2 siren series, radio activation of indoor PA systems, warning lights or various warning equipment, and fire house alerting applications.

FEATURES

- One-way radio control available
- Simultaneous two-tone sequential, DTMF, EAS, POCSAG, and digital AFSK decoding for security
- Four individually programmable output relays
- Six built in siren tone signals for PA / Intercom
- External inputs / push buttons for local activation



CommanderAssist® Mass Notification Dynamic Messaging Software

Scenario



Emergency Manager...a fire broke out in Dock Area 1, and there is a strong wind today from the west. I need to alert all employees of the fire and tell ever yone who is downwind that they need to evacuate.

Select the incident





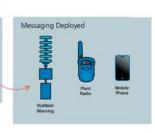
Choose Wind Direction













CommanderAssist® Mass Notification Dynamic Messaging Software

CommanderAssist Functions and Capabilities:

Custom Screen Design

Federal Signal helps you design your user interface around your emergency action plan with a custom screen design. You decide how you want to alert your employees and we work with you to make your plan a reality.





CommanderAssist runs on the Commander platform, the command and control software that is used to control Federal Signal sirens.



Customized Alerting

CommanderAssist can send alerts to who you want, when you want. Send outdoor or indoor alerts, radio alerts, or any combination. You can create the scenario and who gets alerted and we design the solution.



Radio

Add the optional I-IPSIU to play the same tones and messages to all employees over the handhelds that they already carry. Cables for many popular radio models and technologies allow easy connection.



Desktop Alerting

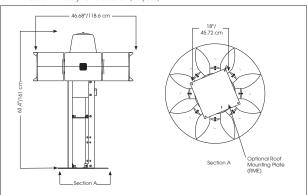
CommanderAssist can also distribute pop-up messages on connected Windows client computers. Your PCs can become a crucial tool in distributing messages to your entire plant. Responses show you who clicked an alert.



Email and SMS

Email and Text messages are an important channel to deliver emergency messages. Commander Assist has the capability to deliver messages utilizing your current IT infrastructure.

Omni-Directional Battery Powered Siren (Eclipse8)



-22°F to 140°F	-30°C to 60°C
2200'	
63.4"	161.0 cm
46.68"	118.6 cm
255 lbs	116.0 kg
	-22'F to 140'F 2200' 63.4" 46.68"

HOW TO ORDER

Shipping Weight:

Contact our Federal Signal Sales Engineers to design a system that meets your specific requirements.

380 lbs

173.0 kg

2001-AC

Description Part Number Siren Ordering Information:
Omni-directional siren, includes wood pole mount hardware Mounting Ordering Information: Roof Mount Equipment (optional) RME Siren Control Ordering Information: EclipseS siren Control AC operated, 208 or 220/240VAC (specify voltage). NEMA 4X aluminum control calibriet, (2) 48VDC contactors, and transformer/fectifier 117 lbs / 53kg

Federal Controller 120VAC NEMA 4X aluminum control cabinet,
(4) chargers (2) 48VDC contactors, and NEMA 3R aluminum battery cabinet.
(4) preset siren functions. Radio not included. 224 lbs / 102Kg

DCFCB





► Model Eclipse8

Omni-Directional Siren

The Eclipse8 is a mid-sized DC-powered omni-directional siren for outdoor warning that produces high intensity warning signals. This powerful and lightweight outdoor siren provides coverage with a maximum sound pressure level of 115 dBC at 100 feet. The high decibel output provides maximum coverage with minimum installation costs. Operating from 48VDC, the siren utilizes the DC motor of our 2001 siren series for proven reliability.

The sires eight projector horns covers a 360° omn-iderational area, with the capability of producing three signal options: steady, wail and fast wail. The Eclipse8 will supply a minimum of 15 minutes of siren operation from its batteries even after 24 hours without AC power. The siren controls are available with battery operation, AC operation and AC operation with battery back-up. One-way and two-way radio control or landline options are available.

FEATURES

- Three distinct warning signals

 Can operate from batteries directly, or using optional AC with battery back-up
- Full battery operation or battery back-up option
- High efficiency design produces 115 dBc @ 100' while making moderate power demands
 Optional roof mount stand
- 100% aluminum design

CommanderAssist® Mass Notification Dynamic Messaging Software

Н	0	W	Ţ	0	0	R	D	Ε	R				
		ptior									Par	t Nur	nber
Win	do	ws a	oplio	catio	n so	ftw	are						
fc	or L	ıp to	10	sites								SFO	CD10
fc	or L	ıp to	25	sites								SF	CD25
fc	or L	ıp to	255	5 site	S							SFCI	D255
fc	or L	ıp to	51	l site	S							SFCI	D512
Com	nm	ande	erA	ssist								SF	CD-A
See	yo	ur Sa	les I	Repre	esen	tati	ve :	for	a q	uote			

PC Requirements

Operating	Server Requirements	Client Requirements
System	Windows [®] Server 2008 Release 2 Service Pack 1	Windows® 7 Service Pack 1 or newer
Software	Microsoft® NET Framework version 4 Microsoft® Visual C++ 2010 x86 Redistributable Package	Microsoft® NET Framework version 4 Microsoft® Visual C++ 2010 x86 Redistributable Package
CPU Speed	3.0 GHz or higher	2.6 GHz or higher
CPU Processor	Intel® Xeon Processor or higher	Intel®Core Duo, Xeon Processor or higher
Memory	8 GB or higher	4 GB or more
Disk Space	40 GB or higher	100 MB or more
Network Adapter	100/1000 MB TCP/IP IPv4 network card	100/1000 MB TCP/IP IPv4 network card
Sound Card	Simple stereo sound card	Simple stereo sound card
Serial Port	RS 232	232
USB	1 USB	1 USB

CommanderAssist Options

Model #	Description	Notes
I-IPSIUB	Sensor/Radio Interface Unit	19-in rack mount device that allows messages to Land Mobile Radios
X-PCS-22T	Desktop Server with 22" Flat Panel Touch Monitor	A server with a touch sceen monitor improves the user's experience when activating CommanderAssist.

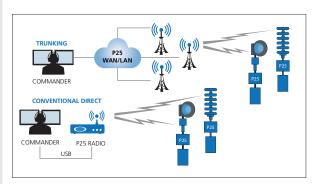


► Commander® P25

P25 Compliant Warning System

Federal Signal offers a Warning System that is fully compliant with P25 two-way communication systems. By utilizing this technology, users can eliminate the cost to maintain a legacy communications system or additional 3rd party hardware to become compatible with a P25 network, enabling Federal Signal Outdoor/Indoor Warning users to utilize their P25 Land Mobile Radio system with the siren network.

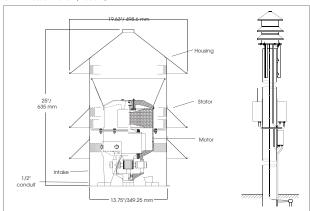




Control Point computers hosting the Commander software can now connect to a P25 trunked land mobile radio interface via an Ethernet connection. Control points utilize a broadcast functionality to quickly and efficiently communicate with all remote controllers for AII Call and Group activations. IP unicast to individual remote sites is used for individual activation and polling requests to minimize radio traffic in a multi-site system.

For customers that need P25 direct mode communication with remote siren site controllers, Commander software is USB plug-and-play compatible to P25 capable radios, enabling direct radio to radio communications without the need for trunking infrastructure.

Omni-Directional Siren (Model 2)



SPECIFICATI	D N S	
Recommended Mounting Height:	35-40 feet	10.7–12.2 m
Effective Range*:	1,000 feet	304.8 m
Power Rating:	2 HP	2 HP
Power Requirements:	120VAC/DC 240VAC/DC	24A, single phase 12A, single phase
Height:	25.5"	65 cm
Diameter:	19.6"	50 cm
Net Weight:	59 lbs	27 kg

Recommended Mounting Height:	35-40 feet	10.7-12.2 m
Effective Range*:	1,000 feet	304.8 m
Power Rating:	2 HP	2 HP
Power Requirements:	120VAC/DC 240VAC/DC	24A, single phase 12A, single phase
Height:	25.5"	65 cm
Diameter:	19.6"	50 cm
Net Weight:	59 lbs	27 kg
Shipping Weight:	85 lbs	36 kg

Description	Part Number
Bearing (Two Required)	Q8239A045
Brush and Spring (Two Required)	Q8247A020
Brush Holder (Two Required)	Q8247A021

HOW TO ORDER Contact our Federal Signal Sales Engineers to design a system that meets your specific requirements.

Part Number	Description
2-120	120VAC/DC, 102 dBc, Roof mount standard
2-240	240VAC/DC, 102 dBc, Roof mount standard
RC2W-120	120V Motor Starter
RC2W-240	240V Motor Starter

OPTIONAL ACCESSORIES Description Part Number

PMS Pole Mount Controller, No radio Controller, VHF radio FCH Controller, UHF radio FCU





Model 2

Omni-Directional Siren

Federal Signal's Model 2 siren is the most commonly used siren for fire station and industrial plant alerting. The siren is an outdoor warning siren providing omni-directional coverage capable of producing intense warning signals over a large area. The siren is typically installed on a roof or on a standard utility pole.

The Model 2 is a mechanical single tone siren capable of producing 102 dBc @ 100' while making only moderate power source demands. The Model 2 has a high powered AC motor which operates from either 120VAC/DC or 240VAC/DC. A Federal Signal Model RC2W-120 or -240 motor starter (purchased separately) is required to operate this siren. The Federal Signal motor starter is recommended due to the ability to handle the specific requirements of the Model 2 siren.

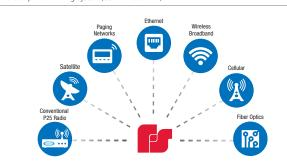
The Model 2 siren and motor starter can be used with the FC controller for further control of the Model 2 siren. The FC provides relay contact closures to activate the RCZW-XXX motor starter. The FC controller can be programmed to activate the siren for a per-determined interval, can be activated thru radio control or through remote push-buttons.

Federal Signal's Model 2 can serve as an outdoor plant-wide warning system where volume is needed to contrast with high ambient industrial sounds. It is ideal for use in the large, wide open areas found in industrial facilities such as refineries, steel mills and manufacturing plants. The Model 2 can be used for start/stop work signaling, plant evacuation or other emergency situations.

FEATURES

- Available in 120VAC/DC and 240VAC/DC
- · High-efficiency design requires only moderate power
- Small compact design
- · Powder coating for long life
- Use with RC2W-120/240 motor starter
- Use with FC controller for ease of operation
- Use with FCU/H for remote radio activation
- Produces 102 dBc @ 100'
- Roof mount standard and pole mount optional
- · Pole mount with PMS kit

P25 Compliant Warning System (Commander® P25)



One Integrated Communication Platform

Our total communications solutions span virtually every aspect of safety, security and productivity for your business while providing the latest in innovation, technology and the reliability you have come to trust.

Commander Software continues to evolve in order to meet customer's changing needs and provide a system unmatched in features and ease of use. From satellite to cellular to P25, let us provide you with a single, seamless, fully integrated solution.

HOW TO ORDER

Description	Part Numbe
Specify Model, Command and Control System:	
P25 IP Software key (required for trunked P25)	SFCD-II
*Federal Signal Commander P25 software version 14.5 or greater required for P25 support	
Base station P25 radios (required for conventional-direct) *Radio sold separately	BSI
Specify Model, FC Remote Terminal Units:	
FC Controller P25 APX Radio Interface kit	Q-APX-FCII
*FC RTU firmware version 5.3 (FCM)/3.2.0.5 (FCM+) or greater needed for P25 support *Radio sold separately	
Specify Model, UV Remote Terminal Units:	
UV Controller P25 APX Radio Interface kit	Q-APX-II
*UV RTU firmware version 7.6.0.3 (UV)/2.4.0.1 (UV+) or greater needed for P25 support *Radio sold separately	

P25 APX Radio Interface Kit needed to connect RTU controllers to P25 radios





The SS2000+ Series C web enabled controller is Federal Signal's most advanced stand-alone control unit. The SS2000+ typically interfaces to an analog or digital radio system to provide radio activation of sirens across a county, municipal, campus or industrial facility. The SS2000+ has 24 programmable activation button "hotkeys" secured with a keylock switch and 20 contact closure inputs for interfacing with remote control systems. The hotkeys can provide specific types of warnings or test activations to notify residents, employees or students. The 24 Hotkeys are now accessible from a variety of interfaces using a new web interface. The new web interface can provide improved redundancy allowing multiple SS2000+ units to be used as on-line back-ups. Advanced networking features enable the SS2000+ to be connected to Federal Signal's Commander@control and status monitoring software. In addition, the SS2000+ can now connect directly to Federal Signal's CommanderOne® cloud service for secure web access to hotkeys, messaging and automated activation from NOAA EAS events.

The SS2000+ can be used to as an encoder for one-way siren control. Previously using a SS2000+ allowed activation only from the front panel hotkeys, the physical interfaces or from a connected PCT. The SS2000+ now provides siren activation from CommanderOne NOAAB et SE event/polypoins, from a mobile app or from a web browser over the Internet.

FEATURES

► SS2000+ Series C

- 24 command function hot keys with key-lock protection
- 20 remote activation inputs
- Dispatch console interface via URL
- Ethernet port for control over inter-company or intra-company LAN
 Interface to CommanderOne® web service for polygon and mobile activations
- MODBUS TCP Industrial Control Interface Microphone interface for Live PA
- Redundant source of command and control
- · User Access Security with Digest Authentication Remote firmware update capability over LAN
- · Computer Access Whitelist Feature
- SSL and AES data Encryption
- Compatible with radio two-tone EAS and DTMF, AFSK encoding
- Three Configurable Relay Outputs
- Streams WAV files from Commander® PC
- · Built-in communication monitor speaker
- Radio level indicators simplify field adjustments · Battery backed real time clock
- Back-lit LCD Display
- Desk and 19" rack mount versions available
- . Offered in 120 and 240VAC, with EU or UK versions available

High Powered Outdoor Siren (508-128 Siren)

S P E C I F I C A T I O N S

Siren can be powered from 120VAC, 240VAC, with battery back-up or battery operation. Solar powering can also be provided 70 dB 7,300' Calculated² 60 dB 14,700' Calculated² Coverage:2

Signal Information:3		
Signal /Sweep Rate	Frequency Range	Sweep Rate
Steady /Continuous	500 Hz	N.A.
Wail /10 sec.	180-500 Hz	10 sec.
Fast Wail /3.5 sec.	300-500 Hz	3.5 sec.

Wood, steel, composite or concrete poles can be provided. Contact Federal Signal for details

Pole Mounts

Communications:
Federal Signal can supply one-way and two-way communications.
Radio, IP, Landline, Satellite and Cellular can be combined to provide a robust alerting solution

-22°F to 140°F / -30°C to 60°C Operating Temperature:4 70.1" x 53.4" x 43.1" Dimensions Height x Width x Depth: (1780.5mm x 1356.4mm x 1094.7mm) 590 lbs 268 kg w/mtg. legs Shipping Weight:

430 lbs Siren Weight: 195 kg

HOW TO ORDER

Contact our Federal Signal Sales Engineers to design a system

that meets your specific requirements.	
Description	Part Number

Siren Ordering Information:

Rotating electro-mechanical siren 128 dBc +/- 1 dBc 48VDC, pole mount included

508-128

Siren Control Ordering Information: One-way FC Controller, 120VAC operation FC/H/U Two-way FC Controller, 120VAC operation FCTBD/H/U One-way FC Controller, 120VAC to battery operation

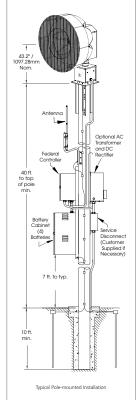
DCFCB/H/U⁴
Two-way FC Controller, 120VAC to battery operation

DCFCTBD/H/U⁴

Command and Control for Multiple Siren Installation: \$\$2000±/R

Console for siren activation (R for rack mount)
Commander software for PC based siren activation,
monitoring and control

- 1 Contact Federal Signal for powering options
- Actual coverage is dependent on many factors, contact Federal Signal for sou analysis of your specific location
- The siren can operate throughout this temperature range provided that battery temperature is maintained at 18°C or higher
- Batteries not included
- 5 See Product Selection Guide for ordering options







High Power, Directional Rotating Siren

Federal Signal's 509-128 siren is a high power, rotating, unidirectional, 500 Hz outdoor warning siren that offers an anechoic chamber-certified of 128 dBc. The high-decibel output provides maximum coverage with minimum installation cost. Radio activation can further minimize installation costs by eliminating the need for leased dedicated control lines.

The siren rotates at 3 RPM and can produce three distinct warning signals: steady, wail and fast wail. The 508-128 siren will supply a minimum of 15 minutes of full power output from its batteries after AC power loss. The siren controls are available with battery operation, Solar AC operation, and AC operation with battery back-up, one-way and two-way radio control, wired or wireless Ethernet, satellite, cellular or landline.

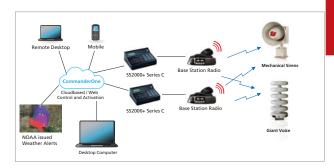
Ideal applications for these warning sirens include hazardous weather conditions, fires, floods, chemical spills and other types of emergencies, the 508-128 siren is an excellent choice to protect any community.

FEATURES

- High-powered rotating siren for maximum coverage
- 500 Hz, 128 dBc output
- Three distinct warning signals
- AC or Solar powered with battery operation or back-up
- Weather-resistant coating

Web Enable Radio Controlled Sirens

The SS2000+ can be used to as an encoder for one-way siren control. Previously using a SS2000+ allowed activation only from the front panel hotkeys, the physical interfaces or from a connected PC. The SS2000+ now provides siren activation from CommanderOne NOAA EAS events / polygons, from a mobile app or from a web browser over the Internet.



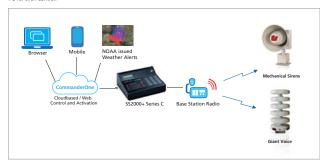
MODBUS Control

The SS2000+ has a MODBUS interface to easily interface with Industrial Control Systems. MODBUS TCP is used to provide activations into an SS2000+ for specific warning announcements across an industrial plant. Users can activate the system using the SS2000+ or industrial control systems can activate the hotkeys.



PC Freedom

Typical siren control systems rely on dedicated PC's or servers for activation. PC's can be difficult to maintain with updates and security concerns. Now you can have many of the features provided from a PC without the need to have a PC dedicated to activating your siren system. In addition, PC's can be a single point of failure within your siren control system. The SSZ000+ can now interface to our CommanderOne control system and eliminate the need for a dedicated PC for siren control.



Dispatch consoles can now access the SS2000+ from a new built-in web server that allows the SS2000+ to be controlled and configured over a LAN using standard web browsers. This interface can provide users within a secure company network to access the SS2000+ Hotkeys from standard web browsers (Chrome, Edge or Firefox) on the company local area network.



High Power, Directional Rotating Siren (2001-130/Equinox)

S P E C I F I C A T I O N S

Power:¹
Sirens can be powered from 120VAC, 240VAC, with battery back-up or battery operation. Solar powering can also be provided

Signal Information:	2001-130	Equinox
Signal /Sweep Rate	Frequency Range	500 Hz
Steady /Continuous	790 Hz	
Wail /10 sec.	470-790 Hz	180-500 Hz
Fast Wail /3.5 sec.	600-790 Hz	300-500 Hz
Coverage:2	2001-130	Equinox
70dB	Up to 6,500'	Up to 6,100'
60dB	Up to 13,200'	Up to 12,200'

Pole Mounts:
Wood, steel, composite or concrete poles can be provided.
Contact Federal Signal for details

Communications: Federal Signal can supply one-way and two-way communications. Radio, IP, Landline, Satellite and Cellular can be combined to provide a robust alerting solution

Operating Temperature:3	-22°F to 140°F	-30°C to 60°C
Dimensions H x W x D:		62" x 37" x 41" 94 cm x 104 cm)
Net Weight:	420 lb:	
Shipping Weight:	460 lb:	s 205 kg
Equinox Net Weight	390 pound:	s 159 kg
Equinox Shipping Weight	460 pounds	s 205 kg

HOW TO ORDER

Contact our Federal Signal Sales Engineers to design a system that meets your specific requirements.

Description	Part Number	
Siren Ordering Information:		
Rotating electro-mechanical siren 130 dBc +/- 1dBc @ 100' (30.5m) 48VDC, pole mount included	2001-130	
Potating electro machanical circo, low frequency		

Equinox

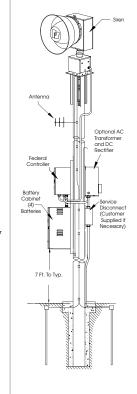
Rotating electro-mechanical siren, low freq 125 dBc +/- 1dBc @ 100' (30.5m) 48VDC, pole mount included

Siren Control Ordering Information: New PC Controller, 120VAC operation
Two-way FC Controller, 120VAC operation
Two-way FC Controller, 120VAC to battery operation
Two-way FC Controller, 120VAC to battery operation
Two-way FC Controller, 120VAC to battery operation

Command and Control for Multiple Siren Installation:
Console for siren activation (R for rack mount)

Commander software for PC based siren activation, monitoring and control SFCD5

- Contact Federal Signal for powering options
 Actual coverage is dependent on many factors, contact Federal Signal for sound analysis of your specific locations.
 The series can operate throughout this temperature range provided that battery temperature is maintained at 18°C or higher
 Batteries not included
 See product page for additional information







▶ Model 2001-130 and Equinox

High Power, Directional Rotating Siren

The Federal Signal 2001-130 and Equinox sirens is a high power, rotating, unidirectional outdoor warning siren. The high-decibel output provides maximum coverage with minimum installation cost. Radio/cellular/satellite or wireless IP activation can further minimize installation costs by eliminating the need for leased dedicated control lines.

activation can further minimize installation costs by eliminating the need for leased dedicated control lines. The siren's projector produces a 60-degree projection of sound which rotates at 3 RPM and can produce three distinct warning signals: steady, wall and fast wall. The siren will supply a minimum of 15 minutes of full power output from its batteries after AC power loss. The siren controls are available with battery operation, solar, AC operation, and AC operation with battery back-up, one-way and town-owly radio control, wired or wireless therinet, satellite/cellular or landline. The 2001 Series is offered in low frequency (500 Hz) or mid-range frequency (790 Hz).

Ideal applications for this warning siren include hazardous weather conditions, fires, floods, chemical spills and other types of community or facility emergencies.

FEATURES

- High-powered rotating siren for maximum coverage
- Available in low and mid-range frequency
- Three distinct warning signals
- AC or Solar powered with battery operation or back-up
- Weather-resistant coating

S P E C I F I C A T I O N S

Line Input 120/240VAC* wall transformer power supply Power Supply Input Voltage:

12-30 VDC (12 VDC minimum) Input Current
300 mA (Standby 700 mA max.) Distortion

300 mA (Standby 700 mA max.) Distortion

4 3.0% Microphone:
Input Level Input Level Input Inpu

Operating Temperature: 32° F to 140°F 0° to 60°C

Speaker:
Power 1 watt
Impedance 8 Ohms
Audio Interface:

Audio Output Balanced 600 Ohms
Audio Input Balanced 600 Ohms
Decode Sensitivity < 8-10 dBc S/N or 12 dBc SINAD
Relay Outputs 2A at 30VDC / 0.5 at 120VAC

Dimensions H x W x D: Desk Mount 3.59" x 11.59" x 9.53" 91.8 mm x 294.4 mm x 242.1 mm

 $\frac{3 \text{N Rack Mount}}{131.8 \text{ mm x } 482.6 \text{ mm x } 256.5 \text{ mm}} \\ \text{Shipping Weight: Desk Mount} \qquad \frac{6 \text{ lbs}}{8 \text{ lbs}} \qquad \frac{3 \text{ kg}}{4 \text{ kg}}$ Shipping Weight: Rack Mount} $\frac{8 \text{ lbs}}{8 \text{ kg}} \sim \frac{4 \text{ kg}}{8 \text{ kg}}$

* The SS2000+ Power Supply can be ordered with a US 120VAC or UK/EU 240VAC Power Cables, see description models

HOW TO ORDER

Contact our Federal Signal Sales Engineers to design a system that meets your specific requirements.

Considerations for system configuration:

Description	Part Number
Desk mount Local Activation Point, US	SS2000+
Rack Mount Local Activation Point, US	SS2000+R
Desk Mount Local hardware activation point, E	U SS2000+EU
Desk Mount Local hardware activation point, L	JK SS2000+UK
Noise Canceling Microphone	MNC-MNS
CommanderOne Cloud Service (OMMANDER 11 F

REPLACEMENT PARTS

 Description
 Part Number

 S20000+ Power Supply with US Cable
 Q-SSPWR

 UK 240VAC Power Cable ¹
 Q17501252A

 EU 240VAC Power Cable ²
 Q17501253A

 SS2000+ Kernwood Radio Cable
 Q17500863-01

¹ Noise canceling microphone model MNC-MMS replaces the microphone on early revision models of SS2000+. Model MNC-MNS is supervised for compatibility with UL2572.

²While there are no EU/UK rack mount models, the rack mount SS2000+R can be ordered with the appropriate replacement power cable, if needed

Kenwood, Windows and NOAA are registered trademarks of their respectieve owners Commander is a register trademark of Federal Signal Corporation

EN-WSTAA

FN-WSTPC

EN-CSTC

EN-CWSP





► Model I-IP15 Series C

15W IP-enabled Speaker

The Informer15 Speaker is a 15-watt, IP-enabled indoor and outdoor speaker. The Informer15 can be used as a warning and alert device with both audible and visual indicators. The audible capabilities include locally stored high-quality, high-powered tones and voice messages. The visual indicators include the use of message board/scrolling display sign support, strobes, lights, and beacons. The Informer15 can be equipped with up to four local initiation devices (switches) to activate the unit locally and to the Commander Controller for mass notification communications.

The Informer15 Speaker has an internal 15-watt amplifier/driver to deliver tone warnings and intelligible voice messages from Informer15 is stretch emony. The Informer IS also has several unique capabilities whene working with the Federal Signal Commander Software Using an Intelligible worker messages from Intuition I and I and

The Informer15 allows connection of up to four external switches to activate predefined alert events. The Informer15 can be programmed and configured as a standalone device to only use the inputs to activate the Informer15. This may be useful if the location has no network connectivity, but where voice and tone alerts from locally activated inputs is required. The Informer15 can be networked later and the cancetwing, put where voice in the date arest room of local part chief large large. In entire mere 1 of a networked lated and the activations can be included in the control that the Commander system for large lates included in the large lates in the large lates in the large lates in the lates and the large lates in that dat at the Informer 15 can be using the Commander software system can also alert emergency personnel via email, a MK, and hand-feld addos using optional messaging software lates in the lates and lates are lates in the lates and lates are lates and lates and lates are lates are lates are lates and lates are lates are lates and lates are lates are lates and lates are lates are lates are lates and lates are lates are lates and lates are lates

The Informer15 includes one output to control the visual indicator and output to activate external relay, which can be used to control external devices. The Informer15 has two 1/2-inch NPT opening on the bottom of the speaker for simple installation of pipe-mount devices. The openings allow access to LAN, open collector output, and activation inputs. The Commander system allows multiple configurations for activation of the open collector output or visual indicator during alerts.

The Informer15 is designed for outdoor use and large indoor structures. It is available in a PoE+(80.2.3 at) power via a local Ethernet model or in a 24Vdc model. All wiring interfaces are accessible via internal connectors and built-in NPT entrances for quick and easy installation.

A P P L I C A T I O N S

- . Indoor and Outdoor Locations
- · Loud industrial facilities
- Muster or call stations Weather alerting
- Campus or school alerting
- · Food processing locations
- For use with video security systems
- Plant wide alerting System Plant wide Live-PA announcements

Speakers & Strobes Emergency Notification (EN-WSSPA, EN-WSTPA and EN-CSTA)

SPECIFICATIONS HOW TO ORDER Ceiling or Wall Mounted Speaker

This ceiling or wall mounted speaker is designed to meet code requirements for audio voice communications. This device can be mounted to either the EN-SMBS (surface device can be mounted to either the NN-SMBS (surface mounting box, square) or a 4" square X 2 1/8" deep metallic back box. This speaker provides a 25 or 70.7 Vrms speaker with field selectable power taps of 1/8W, 1/4W, 1/2W, 1/W, 2W or 4/W. It offers high quality fd8 output (Intelligible). The Frequency Range is 400-4000Hz.

Synchronization Module

The synchronization module is designed to provide an easy way to synchronize multiple strobe light flashes using only two wires in instances where a synchronized flash is required.

- · Easy to Install
- Rated for 3 Amps continuous current and 5 Amps surge or inrush current
- · Synchronizes to 1Hz Flash Rate
- . Operates 1 Class 'A' circuit or 2 Class 'B' circuits at 3 Amps per circuit.
- UL 464 and UL 1971 Listed
- CAN/ULC S526-M87/S524-01 Compliant . This module comes with its own back box and cover

Description Part Number Wall Mounted Speaker Strobe EN-WSSAA

Wall Speaker/Strobe, Alert, Amber lens Wall Speaker/Strobe, Plain, Amber lens EN-WSSPA Outdoor Wall Speaker Strobe. Alert, Amber lens EN-OWSSAA Wall Mounted Strobe

Wall Strobe, Alert, Amber lens Wall Strobe, Plain, Clear lens Wall Strobe, Alert, Clear lens

Synchronization Module

Synchronization Module, 3 Amps

OPTIONAL ACCESSORIES Part Number

Surface Mounting Box, Round Surface Mounting Box, Square

Ceiling Strobe, Amber lens Ceiling Strobe, Clear lens

Ceiling or Wall Mounted Speaker Ceiling/Wall Speaker, 25 Vrms or 75 Vrms











► Models EN-WSSPA, EN-WSTPA and EN-CSTA

Speakers & Strobes Emergency Notification

Wall Mounted Speaker Strobe — The wall mounted speaker strobe combo is UL 1638 and 1480 compliant and listed for the purpose of life safety and property protection. The strobe utilizes a Xenon flash tube which generates a high-intensity light visible from all sides with a fixed candela rating of 1575. This device offers a choice of field selestable power taps of 1/8, 1/4, 1/2, 1, 2, and 4 watts for use with either 25 Vmms or 70.7 Vmms audio amplifiers. The frequency range of the speaker is 4004-000Hz. This device is utilable for line supervision. This device can be mounted to either the EN-SMBS (Surface Mounting Box, Square) or a 4" square X 2 1/8" deep metallic back box.

Wall Mounted Strobe - The wall mounted strobe with amber lens offers a dependable visual alarm for warning and Wall Mounted Strobe — The wall mounted strobe with amber lens offers a dependable visual alarm for warning and emergency notification. Applications include severe weather, evacuation, emergency response, etc. This device runs on 24VDC. The candela options are 15, 30, 60, 75, and 100. These options are field selectable and tamper resistant. A die cast 4" mounting bracket is included which incorporates the popular Super-Side[®] feature that allows the installer to easily pre-wire the system and test for supervision. The product also features a locking mechanism that secures the product to the bracket without showing any screws. Installers can check the voltage drop, current draw and match it against the blue print with the included Checkmare[®] Instant Voltage Verification feature. This wall strobe is UL1638 and UL464 listed and are warranted for three years from the date of purchase.

Celling Mounted Strobe — This celling mounted strobe offers dependable visual alarms for warning and emergency notification. This device runs on 24VDC. The candela options are 15, 30, 60, 75, and 100. These options are field selectable and tamper resistant. A standard 4" mounting plate is included which incorporates the popular Super-Sildet Me feature that allows the installer to easily pre-wire the system and test for supervision. The product also features a locking mechanism that secures the product to the bracket without showing any screws. This wall strobe is UI 1638 and UI. 464 listed and are warranted for three years from the date of purchase. Mounting option: EN-SMBR (Surface Mounting Box, Round)

FEATURES

- Campus, Military and Indoor Mass Notification
- UL listed
- Amber or Clear lens
- Plain housing or with 'Alert' text for additional notification.
- Synchronization of strobe lights



FEATURES

- · Outdoor or indoor IP-enabled speaker for audible and visual alerts Speaker rated at 112 dB for tones and 107 dB for pink noise at 10 feet
- Broadcasts live voice, text-to-speech, and pre-recorded voice or tone files
- Deliver intelligible voice messages from locally pre-recorded files
- Pre-recorded files: up to 4000 messages with 17 hours of recording time
- Ambient-noise-level monitoring with automatic volume control
- Alerts can be sent to single devices, groups or zones, or all devices.
- Wall mount
- Web interface for configuration
- Four local alarm initiation inputs, with configurable priority to activate unit locally or standalone operation Momentary mode: contact closure sounds alarm for programmed duration. Continuous mode: sounds alarm for duration of closure

ADDITIONAL

- Network Commander only Features:
- Each device can be remotely configured for volume and noise-level adjustments
- Speaker as microphone for talk-back feature
- Federal Signal Commander software provides activation, full two-way control, and status monitoring.
- Optimal CommanderOne® cloud based control with mobile app
- Allows remote software upgrades

S P E C I F I C A T I O N S

- Input Voltage: Power over Ethernet (PoE+ 802.3at) *1-IP15 mo Input Voltage: 24Vdc Power *I-IP15-024 models
- Input Current Draw: PoE+ 25.5 W
- Alarm initiating inputs: Four optically Isolated Inputs
- Audio Storage: Prerecorded files—up to 4000 messages with up to 17 hours of recording time
- Operating temperature range: -30°C to +65°C/-22°F to +149°F

- Shipping Weight: Desk Mount 6.19 lbs

- One open collector output paired with 24 Vdc for controlling an external relay
- Integrated Modbus® TCP Industrial PLC interface for control and monitoring
- Integrated SIP phone interface for live PA, remote .wav file and function control using standard SIP phones
- High-intensity LED light that can be activated independently or with
- Models available with White, Red, Amber, Blue, and Green LEDs
- Wide variety of flash patterns
- Power over Ethernet using 802.3at PoE+ 25.5 W *I-IP15 models
- 24Vdc Power *I-IP15-024 models
- Wide operating temperature range
- US/Canadian ETL Listed to UL Std 60065

	Doser	inti	nn				Part	Mii

Part Number	Description
I-IP15-W	Informer15, (PoE+802.3at), White LED
I-IP15-R	Informer15, (PoE+802.3at), Red LED
I-IP15-B	Informer15, (PoE+ 802.3at), Blue LED
I-IP15-A	Informer15, (PoE+ 802.3at), Amber LED
I-IP15-G	Informer15, (PoE+ 802.3at), Green LED
I-IP15-024-W	Informer15, 24Vdc, White LED
I-IP15-024-R	Informer15, 24Vdc, Red LED
I-IP15-024-B	Informer15, 24Vdc, Blue LED
I-IP15-024-A	Informer15, 24Vdc, Amber LED
LIB1E 024 C	Informatic 2016s Conn. LCD

Commander is a registered trademark of Federal Signal Corporation Modbus® is a registered trademark of Schneider Electric, licensed to the Modbus Organization, Inc





► Model I-IP15X Series C

Informer15 IP enabled 15 W hazardous location speaker

The Informer15 Speaker is a 15-watt, IP-enabled indoor and outdoor speaker. The Informer15 can be used as a warning and alert device with both audible and visual indicators in hazardous locations. The audible capabilities include locally stored high-quality, high-powered tones and voice messages. The visual indicators include the use of external devices "you have messages. The visual indicators include the use of external devices" and such ascenses and voice messages. The visual indicators include the use of external devices, and hazardous includes a proper such as the property of th

The Informer15 Speaker has an internal 15-watt ampfiller/driver to deliver tone warnings and intelligible voice messages from Informer15 stored memory. The Informer15 also has several unique capabilities when working with the Federal Signal Commander software. Using Commander software, the Informer15 can play text-to-speech, stream JWAF lites or can broadcast lite PA.1 haddition, Commander software can perform a faultification included informer15 so allow call but type communications. The Informer15 also has remote volume control for opinizing sound levels across your alerting area. The remote volume control also includes an ambient-noise-monitoring capability to automatically adjust the volume depending on external cole levels.

The Informer15 allows connection of up to four external switches to activate predefined alert events. The Informer15 can be programmed and configured as a standalone device to only use the inputs to activate the Informer15. This may be useful if the location has no network connectivity, but where voice and tone alerts from locally activated inputs is required. The Informer15 can be returned as much the activated inputs is required. The Informer15 can be returned as not be brought into the Commander spothware for ill agent acquality. When the Informer15 is networked using the Commander software, aferts initiated at the Informer15 can be used to activate other devices. The Commander software system can also all enteregency preservable values (1)s, Six, and hand-field actions using optional measurings gridware.

The Informer15 includes one output to control the visual indicator and output to activate external relay, which can be used to control external devices. The Informer15 has two 172-hash NPT opening on the bottom of the speaker for simple installation of pipe-mount devices. The opinings allow access to LDAI, open collector output, and activation inputs. The Communider system allows multiple configurations for actuation of the open collector or visual indicator during alerts.

The Informer15 is designed for outdoor use and large indoor structures. It is available in a POE+(802.3 at) power via a local Ethernet model or in a 24Vdc model. All wiring interfaces are accessible via internal connectors and built-in NPT entrances for quick and easy installation.

A P P L I C A T I O N S

- Loud industrial facilities
- Weather alerting
- For use with video security systems
- Plant wide alerting System
- Plant wide Live-PA announcements

HAZARDOUS LOCATION RATING: T-CODE AT MAXIMUM AMBIENT TEMPERATURE

Hazardous Location	Constant on	5 min. Duty Cyc
Class I, Division 2, Groups A, B, C, D	T2B	T3A
Class II, Division 2, Groups F, G	T6	T6
Class III	T6	T6







Informer Tone-Alert Radio (I-HIOW, I-UIOW, I-HIO and I-UIO)

Frequency Range (MHz)	150-170	405-420* 450-470	
Narrowband:	N	N	
Intermodulation Rejection per EIA-603, part 4.1.9	>-75	>-70	
Adjacent Channel Selectivity per EIA-603, part 4.1.6	>-70	>-65	
Spurious Response & Image Rejection (dBm) per EIA-603, part 4.1.8	>-75	>-70	

Reference Sensitivity¹: (12dB SINAD)

Two-Tone and DTMF Decode Sensitivity

	Unsquelched	> -37 dBc					
AC Transformer (UL Listed)							
Input:	I-HIOW/UIOW 1	15 to 230VAC, 50/60 Hz					
	I-HIO/UIO	108 to 128VAC, 60Hz					
Operating Environmen	t: -22° F to 140	0° F -30 to +60°C					
Operating Current:	I-HIOW/UIOW	350mA Maximum					
	I-HIO/UIO	<400mA Max					
Standard Signaling F	ormats						
Number of codes	1	Up to 6 activation codes,					
		programmable					
Two-Tone Sequential o	or Single Tone	300 Hz-3000 Hz,					
		tolerance +/- 1.5%					
DTME		1-12 digits					

Decode with two-tone codes >400 Hz only. Tone frequency range 36.6 to 254.1 Hz, Tone accuracy >.05Hz Tone decode bandwidth +/- 1.1%

< 0.35 microvolts

<20 dBc SINAD

Digital, golay (23,12) 23 bit digital word Digital data rate 134.4 Hz nominal Turn on time <250ms., Turn off Time <1.2s. Acoustic Output:² I-HIOW/UIOW I-HIO/UIO External Control/Audio/Antenna

Dual (N.O./N.C.) relay: 50mv - 2.5vpp into 600 Ohms 600 Ohm output: Removable rubber duck Antenna: External Antenna Connector: Physical Dimensions H x W x D: 50 Ohm, BNC female I-HIOW/UIOW

8.3" x 7" x 3.3" 210.8 mm x 177.8 mm x 83.82 mm 5" x 7" x 2-1/2 127 mm x 177.8 mm x 63.5mm (10°incline) Weight: I-HIOW/UIOW 3.2 lbs 1.45 ka 1.81 kg

Heceiver specifications referenced to TIA/EIA 603
 Receiver specifications referenced to TIA/EIA 603
 Acoustic Output measured at 10° on axis in an anechoic environment.
User configurable soft-tones (approximately 55 dBc).

HOW TO ORDER Description Part Number VHF high band, 151-174 MHz - wall mount* I-HIOW UHF band, 450-470 MHz - wall mount* I-UIOW VHF high band, 151-174 MHz - desk mount I-HIO UHF band, 450-470 MHz - desk mount I-UIO

There is a programming fee associated with Informers programm at the factory. Contact your local representative for a quotation *Units build prior to mid-2015 do not have battery backup.

OPTIONAL ACCESSORIES

Description Pa	art Number
Installed EAS	I-EAS
Field installable EAS kit	I-EAS-KIT
AFSK installed	I-FSK
Field installable AFSK kit	I-FSK-Kit
Programming software	I-SW
12VDC Strobe compatible with I-HIOW is I-UIOW models (can be powered by inte	
power supply)	LP1-012*
Battery	155191A
*(A) Amber, (B) Blue, (C) Clear, (G) Green or (R) Red	i

Optional Signaling Formats


Federal Signal (MSK) Digital Option 1200, N, 8, 1 Synchronous,1200 Hz mark tone, 1800Hz space tone Digital Decode Sensitivity EAS/SAME Option User programmable to any EAS event codes and up to three (3) location codes EAS/SAME Decode Sensitivity <20 dBc SINAD



@Windows is a registered trademark of Microsoft Corporation in the United States and other countries



Informer Tone-Alert Radio



Informer Radio receivers come in either VHF or UHF-band models. Standard units decode DTMF single-tone, and two-tone sequential signals (optionally available are units for decoding EAS/SAME or Federal Signal digital protocols). The Informer is capable of generating four separate alarm sounds that can be accompanied by a live voice message.

Informer units include a LED panel that flashes to immediately indicate transmission of an emergency alert. Other features include a 600-0hm audio output, dual (N.C.N.O.) relay for external control, built-in diagnostics, and an LED test indicator. The receiver can be programmed to disable the 'monitor' button in order to prevent end-users or unauthorized persons from listening to local-channel activity:

The Informer I-HIQ and I-LIIQ desktop versions feature an external AC transformer for power, as well as built-in battery backup. All wiring is routed to connectors located on the back of the unit for convenient acc

Informer I-HIOW and I-UIOW receivers are designed to be wall mounted or recessed into the wall. All wiring is informer FHILDW and FHILDW receivers are ossigned to be wall mounted or recessed into the wall. All wrining is contained within the aluminum case, and five pre-punched, easy-for-emove conduit holes are available to facilitate wiring connections into and out of the unit. Informer FHIOW and FLIDOW receivers include a 115/230VAC power supply pre-wired to internal terminal blocks and a built-in battery backup. These models feature mounting holes for easy top mounting of an optional Federal Signal LPI Strobe light. Units are pre-wired to accommodate the LPI Strobe which operates off the Informer's internal power supply.

Informer units are factory programmed for narrow-band operation and come with a one-year warranty (see owner's

FEATURES

- Instant alerting and notification for emergency situations
- · Rugged metal enclosure with internal wiring High output speaker for tone and voice notifications
- Optional EAS/SAME or Federal Signal digital protocols
- · Windows®-based software for easy programming
- DTMF and two-tone decoding standard
- · Desk or wall mounting models External audio and control capabilities
- US ETL Listed to UL Std 60065
- Canadian ETL Listed to UL Std 60065 for I-HIOW and

I-IP15X Series C Hazardous Locations 15W IP-enabled Speaker



FEATURES

- . Outdoor or indoor IP-enabled speaker for audible and visual alerts
- Speaker rated at 112 dB for tones and 107 dB for pink noise at 10 feet
- Seven standard built-in warning signals: Wail, Steady, Alternate Wail, Alternate Steady, Pulsed Wail, Pulsed Steady, Auxiliary Chime
- Broadcasts live voice, text-to-speech, and pre-recorded voice or tone files
- Deliver intelligible voice messages from locally pre-recorded files
- Pre-recorded files: up to 4000 messages with 17 hours of recording time Ambient-noise-level monitoring with automatic volume control
- . Each device can be remotely configured for volume and noise-level adjustments
- Speaker as microphone for talk-back feature
- Alerts can be sent to single devices, groups or zones, or all devices
- Web interface for configuration
- Four local alarm initiation inputs, with configurable priority to activate unit locally or standalone operation Momentary mode: contact closure sounds alarm for programmed duration. Continuous mode: sounds alarm for duration of closure
- . One open collector output paired with 24 Vdc for controlling an external relay

- Integrated Modbuse TCP Industrial PLC interface for control and monitoring
- Integrated SIP phone interface for live PA, remote .wav file and function control
 using standard SIP phones
- High-intensity LED light that can be activated independently or with messages
- Models available with Amber, Blue, Green, Red, and White LEDs
- · Wide variety of flash patterns
- Power over Ethernet using 802.3at PoE+ 25.5 W *1-IP15 models
- 74Vdc Power *I-IP15-024 models
- Wide operating temperature range
- Federal Signal Commander software provides activation, full two-way control, and
- Allows remote software upgrades
- NEMA 4x enclosure
- UL and cUL listed for class1, Division 2; Class II, Division 2; Class III locations Complies with FCC Title 47, Part 15

S P E C I F I C A T I O N S

- Input Voltage: Power over Ethernet (PoE+ 802.3at) requires 25.5W
- Innut Voltage: 24Vdc Power *LIP15-024 models · Alarm initiating inputs: Four optically Isolated Inputs
- Audio Storage: Prerecorded files—up to 4000 messages with up to 17 hours of recording time
- Operating temperature range: -30°C to +65°C/-22°F to +149°F
- * External devices must be rated for use in hazardous locations.

HOW TO ORDER Description Part Number Informer15, (PoE+ 802.3at), White LED I-IP15X-W Informer15, (PoE+802.3at), Red LED I-IP15X-R Informer15, (PoE+ 802.3at), Blue LED I-IP15X-B Informer15, (PoE+802.3at), Amber LED I-IP15X-A Informer15, (PoE+ 802.3at), Green LED I-IP15X-G Infomer15, 24Vdc, White LED I-IP15-024XW Infomer15, 24Vdc, Red LED I-IP15-024XR Infomer15, 24Vdc, Blue LED I-IP15-024XB Infomer15. 24Vdc. Amber LED LIP15.024XA I-IP15-024XG Informer 15, 24Vdc, Green LED

Commander is a registered trademark of Federal Signal Corporation
Modbus» is a registered trademark of Schneider Electric. licensed to the Modbus Organization. Inc.





Informer-IP, Two-Way IP-enabled Intercom and Alarm Initiation Point

Federal Signal's long-standing Informer is now IP-enabled. The Informer-IP Series B can be used as a warning device, a two-way intercom and an alarm initiation point that connects to the Commander® On-Premise System. The B model of the Informer-IP removes support of the key fob and adds the ability to store pre-recorded messages on a removable micro SD card.

The Informer-IP's internal speaker microphone provide clear two-way intercom voice communications. Incoming warnings and alerts can be live voice, pre-recorded messages or tone files. Two different predefined alert events can be triggered from the Informer-IP Series B. Alert messages initiated from the Informer-IP Series B. Alert messages initiated from the Informer-IP Series B. Alert messages, phone, handheld radios; and can also be used to activate other Informer units and sirens.

The Informer-IP Series B features an audio output for connecting public address systems, two relay outputs for controlling strobes or other devices, and an RS232 port for driving a scrolling message display in order for the same message that is heard over the speaker to simultaneously be viewed on the display. The Informer-IP provides the same tone and

that is heard over the speaker to simultaneously be viewed on the display. The Informer-IP provides the same tone and voice alerts available with Federal Signal's UltraVoiceTM outdoor siren controllers for seamless indoor and outdoor mass notification.

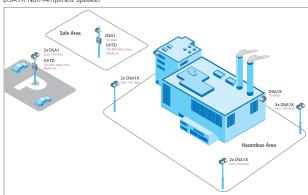
The Informer-IP-IIP-IO model is designed for desktop use. Power options include an external AC transformer or PoE (Power ower Ethernet). All wiring runs to accessible connectors on the back of the unit for quick and easy installation. Also available is the Informer-IPVV, which is designed to be wall mounted or recessed into the wall. All wiring is contained within an aluminum case and five pre-punched, easy-to-remove conduit holes are available to facilitate wiring connections into and out of the unit. The case has top mounting holes and is pre-wired for the LPT strobe option.

Schools, hospitals, police and fire stations, government facilities and industrial plants will find that the Informer-IP provides an unmatched value for their indoor alerting and notification needs.

FEATURES

- Two-way alerting and intercom capabilities
 Power over Ethernet (PoE) or AC powered
- Internal speaker rated at 80 dB @ 10-ft
- Receives live voice, text-to-speech and prerecorded voice or tone files
- Up to 4000 tone/voice messages via removable micro SD card
- *Support for the I-Keyfob has been discontinued.
- Can be used as activation device
 Desk or wall mount models
- Panic button alarm
- US ETL Listed to UL Std 60065
- Canadian ETL Listed to UL Std 60065 for I-IPWB only

DSA1X Non-Amplified Speaker



S P E C I F I C A T I O N S

- Operating Temperature: -40°F to 150°F (-40°C to 66°C)
- Small size with rugged construction:
 7 in x 9 in 10 in (178 mm x 229 mm x 254 mm)
- Maximum Sound Pressure Level @ 100 W
 103 dB (± 2 dB) @ 100'
 120 dB (± 2 dB) @ 10'
- 130 dB (± 2 dB) @ 1 m

 Wall or pole mount options
- Wall or pole mount option
 25 V and 70 V input taps
- 100 W, 55 W, 32 W, and 18 W output taps
- SPL @ 55 W 117 db @ 10'
 127 db @ 1 M
 SPL @ 32 W 114 db @ 10'
 124 db @ 1 M
 SPL @ 18 W 111 db @ 10'
- Net Weight 15.6 lbs 7.08 kg
 Capacitively coupled speaker

121 db @ 1 M

HOW TO ORDER

 Description
 Part Number

 100 W wall mount speaker
 DSATX

 Small (6" or less) Pole Mount Bracket
 I-IP100-PMW

 Large (over 6") Pole Mount Bracket
 I-IP100-PMW

 Omni Directional Option
 I-IP100-OMNI

 UltraVoice Controller
 UVRH-8, UVIC-8, UVTD

 "See fedsig com for more models

57

I-IP-IO

► Model DSA1X

Hazardous Location 100W Non-Amplified Speaker

Federal Signal's Directional Speaker Array (DSA) product line now includes a 100 W non-amplified speaker for hazardous locations, model DSA1X. The DSA1X provides variable taps for 100, 55, 32 or 18 W for use in a variety of applications. It can be powered from a Ultra-Voice Controller or any 25/70 V amplifier.

The DSA1X includes stainless steel hardware for wall or ceiling mount; optional large or small pole mounting brackets and a unique Omni-directional sound deflector are also available.

Combine multiple DSA1X's with a UV controller to create an integrated mass notification system within a hazardous location environment. The DSA1X can be combined with additional DSA1X speakers for a plant wide notification system With a maximum output of 100 W, the DSA1X speaker addresses customer needs for a cost effective voice and/or tone speaker. This speaker is an ideal solution for existing notification systems where lack of coverage exists and a small compact design is required.

FEATURES

- Indoor/Outdoor 100 W tappable speaker for high-powered voice and tone
 25 V and 70 V input taps
- Easy to install and service design
- Flexible terminal block for daisy-chaining speaker
- 100 W, 55 W, 32 W, and 18 W output taps
- Ceiling or pole mounts available, wall mount standard
- NEMA 4X outdoor rated
- UL and cUL listed for Class I, Division 2; Class II, Division 2; Class III
- 3/4" and 1/2" NPT conduit or gland openings

HAZARDOUS LOCATION RATING

T-CODE AT MAXIMUM AMBIENT TEMPERATURE °C

Hazardous Location	66°
Class I, Division 2, Groups A, B, C, D	T4/
Class II, Division 2, Groups F, G	T4/
Class III	T44

Informer-IP, Two-Way IP-enabled Intercom and Alarm Initiation Point



S P E C I F I C A T I O N S

- Tone and voice compatible with Federal Signal UltraVoice
- controllers

 Up to 4000 tone and/or voice messages via removable micro SD card

 Wired Ethernet, can be powered via PoE
- Input: 115 to 230VAC, 50/60Hz, 350mA maximum (I-IPWB) nominal 120VAC 60Hz (I-IP-IO)
 80 dB speaker with adjustable volume control
 Speaker provides audio and microphone for two-way
- communications RS232 port for driving an optional Scrolling Message
- No state of the state of t
- 600 Ohm audio output ties into existing PA, or external
- speaker Works with redundant Commander networking for
- reliable fail safe operation
 Complies with FCC Title 47, Part 15 and UL 60065
- I-IPWB complies with CAN/CSA-C22.2 No. 60065





A flush mount kit is included for recessed applications as shown

HOW TO ORDER Description Part Number Informer-IP Desk Mount

Informer-IP Wall Mount I-IPW Informer-IP requires Federal Signal Commander application

There is a programming fee associated with Informer-IPs programmed at the factory. Contact your local representative for a quotation.

OPTIONAL ACCESSORIES

Description	Part Number
Informer-IP Setup Wizard Software & Cable	I-IP-SW
Yellow Station with Momentary Contact – "EVACUATION"	PSEV-YM
Yellow Station with Momentary Contact and Sounder Cover – "EVACUATION"	PSEVSC-YM
Red Station with Momentary Contact – "EMERGENCY"	PSEM-RM
Red Station with Momentary Contact and Sounder Cover – "EMERGENCY"	PSEMSC-RM
12VDC Strobe (can be powered by internal power supply for I-IPWB)	LP1-012*
*(A) Amber, (B) Blue, (C) Clear, (G) Green or (R) Red (I-IP	N only)



► Model I-IP2 Series B

Dual Rack Mount Informer-PA for Public Address Interface

Federal Signal's Intelligent Systems now includes an interface to public address systems. Model I-IP2 Series B provides two informer-PA modules in a single rack unit (1RU) enclosure for interfacing with public address systems. The informer-PA creates the same alter communications provided over the outdoor systems. Informer-PA creates the same alter communications provided over fee outdoor systems. Informer-PA (when paired with the Commander' Control system, offers the same level of security available with all rack and pair of systems.

The Model I-IP2 Series B has two independent Informer-PA interfaces with 600 Ohm adjustable audio output. Informer-PA can store up to 4,000 messages / 17 hours of pre-recorded tone/voice alerts. In addition, each informer-PA provides dual relay output for control of external devices, such as, zones for PA systems, or visual indicators. Additionally, I-P2 has an RS-232 port to drive message boards for scrolling message displays.

The I-IPZ Informer-PA is a compact 19" 1RU rack mount, wall or desk mount unit. Power is supplied via POE for each Informer-PA interface. Optional power can be supplied via wall transformer. Power indicators on the faceplate are provided for status monitoring. All wiring is via connectors on the rear of the unit for quick and easy installation.

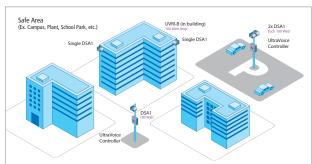
The Informer-PA communicates with the Federal Signal Commander® system for control of warning messages, live PA and pre-recorded messages. The device can be paired with outdoor and indoor units to create a wide area notification system. This unit is ideal for schools, hospitals, commercial buildings, police and fire stations, government facilities, ports and industrial plants intelligent system applications.

FEATURES

- Multi-functional communication capabilities featuring live voice, text to speech, and prerecorded voice or tone files
 Sand Canadian ETL Listed to UL Std 60065
- Integrated with Federal Signal's Indoor/Outdoor Alerting Systems
- Up to 4,000 tone/voice messages via removable micro SD card
- · Web or mobile based activation with CommanderOne

- CAN/CSA-C22.2 No. 60065

DSA1 Non-Amplified Speaker



S P E C I F I C A T I O N S

- Operating Temperature: -40°F to 150°F (-40°C to 66°C)
- Small size with rugged construction
 7 in x 9 in 10 in (178 mm x 229 mm x 254 mm)
- Maximum Sound Pressure Level @ 100 W 103 dB (± 2 dB) @ 10' 120 dB (± 2 dB) @ 10' 130 dB (± 2 dB) @ 1 m
- Wall or pole mount options
- 25 V and 70 V input taps
- 100 W, 55 W, 32 W, and 18 W output taps

•	SEL @ SS M	117 db @ 10
		127 db @ 1 M
	SPL @ 32 W	114 db @ 101
		124 db @ 1 M
	SPL @ 18 W	111 db @ 10'
		121 db @ 1 M

- Capacitively coupled speaker

HOW TO ORDER

Part Numbe	Description
DSA	100 Watt wall mount speaker
I-IP100-PI	Small (6" or less) Pole Mount Bracket
I-IP100-PMV	Large (over 6") Pole Mount Bracket
I-IP100-OMN	Omni-Directional Option
UVIC-B, UVT	UltraVoice Controller UVRI-B,





► Model DSA1

100W Non-amplified Speaker

Federal Signal's Directional Speaker Array (DSA) product line now includes a 100 watt non-amplified speaker, model DSA1. The DSA1 provides variable taps for 100, 55, 32 or 18 Watts for use in a variety of applications. It can also be powered from a Ultra-Voice Controller or any 25/70 V amplifier.

The DSA1 includes stainless steel hardware for wall or ceiling mounting; optional large or small mounting brackets and a unique omni-directional mounting bracket are also available. The DSA1 enclosure has multiple access points to allow installation of strobes, sensors or lights.

The DSA1 can be combined with the DSA 2, 4 or 6 for an integrated mass notification system. With a maximum output of 100 Watts, the DSA1 speaker addresses customer needs for a cost effective voice and/or tone speaker. This speaker is an ideal solution for existing notification systems where lack of coverage exists and doesn't require high power levels.

FEATURES

- Indoor/Outdoor 100 watt tappable speaker with high-powered voice and tone
- 25 V and 70 V input taps Easy to install and service design
- · Flexible terminal block for daisy-chaining speaker
- 100 W, 55 W, 32 W, and 18 W output taps
- Ceiling or pole mounts available, wall mount standard
- · Optional Omni-directional Accessory
- 3/4" and 1/2" NPT conduit or gland openings · NEMA 4X outdoor rated
- UL and cUL listed
- UL marine rated

Dual Rack Mount Informer-PA for Public Address Interface (I-IP2 Series B)



S P E C I F I C A T I O N S

- Tone and voice compatible with Federal Signal UltraVoice controllers
- Small size with rugged construction
- Wired Ethernet, powered via PoE (can also be powered with 120VAC 60Hz wall transformer)
- Up to 4,000 tones/voice messages via removable micro SD card
- · LED status indicators for Power
- Input for amplifier fault alarm
- RS232 port for driving an optional Scrolling Message
- Two programmable relays for control of external
- Two Relay Outputs rated at 5 Amps @ 30VDC.
- 600 Ohm audio output ties into existing PA, or external speaker
- IP addressable, can be activated individually or zoned in groups or all-call
- Requires minimal network bandwidth and uses TCP/IP protocol
- Works with redundant network servers for reliable failsafe operation
- US and Canadian ETL Listed to UL Std 60065
- CAN/CSA-C22.2 No. 60065
- Federal Commander software provides full two-way control and status monitoring of the Informer-PA
- Shipping Weight: 4.0 lbs 1.8 kg

HOW TO ORDER

Dual Rack/Wall/Desk Mount Informer PA

Intelligent Systems Products Note: Informer-I-IP2 requires Federal Signal's Commander software. Other products for an intelligent system include:

Informer-IP Desk Mount I-IP-IO Informer-IP Wall Mount

Informer100 24VDC 100-watt speaker I-IP100DC Informer100 120/240VAC 100-watt speaker I-IP100AC

ACCESSORIES

Description Part Number Scrolling Message Display I-SMD2-36 Rack Mount Amplifier (2 channel 120-watt/ch) Ceiling Speaker, 6" round, 24/70V, includes tile bridge and back box AMR6-2570K Wall Speaker, 30 watt, swivel mount AM300



► Model I-IPSILI Series C

Informer Sensor Interface Unit

The Informer I-IPSIU Series C provides multiple input/output interfaces to Federal Signal's alert and notification system it can also interface to radio systems for voice message broadcast. The I-IPSIU Series C is a network device with a 10/100 LAN interface, local digital voice messages, relay outputs and inputs for initiating devices, additionally, it stores local digital messages and programming information managed by Federal Signal Commandere control software. The new Series C models of the Informer SIU adds the ability to store pre-recorded messages on a removable micro-SD card.

Series C. Induces or time intollines los adus it earling to Stire perfectious intensages of a reformation intolline intolline intolline intolline intolline intensages of the provided intolline int

Each Informer I-IPSIU has four independent relays with normally open and normally closed contacts to control external devices such as access control systems, strobes, lights and sounders. An RS232 port allows interface with digital message displays and the I-IPSIU has 16 inputs which can be used to activate a broad range of capabilities.

The Informer I-IPSIU is an ideal solution for large industrial complexes, healthcare facilities, schools, university campuses, office buildings, municipal facilities and other intelligent system applications.

FEATURES

- · Ability to add external I/O interfaces to a Federal Signal Intelligent system or alerting and notification system
- · 16 contact closure inputs to allow activation of messages or pre-programmed alerts or notifications
- Four output relays to control access controls systems, locks, lights, flashers, speakers, sirens, evacuation systems, etc.
- Radio interface for digital voice messages-to-radio communications (radio sold separately)
- . 19" rack mount, wall or desk mount
- · Compact size supports ease of deployment
- Small size with rugged construction · Standard SIP phone interface
- Configurable via web browser interface
- Modbus® TCP PLC interface

- 17 hours of audio storage, 400 . Wav file capacity
- · Power over Ethernet (PoE) or AC Powered
- · RS232 port for driving an optional Scrolling Message Display
- Units are IP addressable individually, in groups or all at once
- Requires minimal network bandwidth and uses TCP/IP
- Works with redundant Commander networks for reliable fail-safe operation
- Federal Commander software provides full two-way control and status monitoring of the Informer-IP.
 Commander is Windows 10[®], Windows[®] Server 2012, 2016, and 2019 compatible
- UI and cUI Listed

UltraVoice® Remote Interface Indoor/Outdoor Controller (UVRI)

S P E C I F I C A T I O N S

Operating Temperature¹: -13°F to 140°F / -25°C to 60°C Humidity: 0-98% non-condensing Electrical Input Current: 115/230VAC 2.2/1.2 A Battery Voltage: 10-14VDC, 13.7 volts (nom.) Battery Current: < 260 mA standby current

<300 mA during a function < 7A during radio transmit

Standby Time: Vertex transceiver Signaling Formats: Greater than 24 hours with

Number of codes Up to 50 activation codes maximum Number of functions allowed stacked under each code

Two-Tone Sequential or Single Tone 282 Hz - 3000 Hz 0.5 sec (A) - .25 sec (B) minimum to 8 sec maximum DTMF

3 to 12 digits standard 50 ms/50 ms timing or greater

FSK: Baud rate Modem type Mark frequency Space frequency Error checking

EAS: Modem Tones AFSK, 520.83 baud 2083.3 Hz and 1562.5 Hz

POCSAG: Supports Binary frequency shift keyed, 512 Baud numeric messages.

16" x 15" x 8-3/8" (406 mm x 381 mm x 213mm) Dimensions H x W x D: Net Weight (including battery): 29.6 lbs 13.43 kg

The UVRI can operate throughout this temperature range provided the battery temperature is maintained at -18°C or higher.

HOW TO ORDER

Contact our Federal Signal Sales Engineers to design a system that meets your specific requirements.

Description Part Number Remote Interface unit, No Radio UVRI

Remote Interface unit, VHF Band Transceiver (136-174 MHz) UVRIH Remote Interface unit, UHF Band Transceiver (403-470 MHz) UVRIU

Remote Interface unit, Landline Control UVRI-LL Remote Interface unit, Ethernet Control

OPTIONAL ACCESSORIES

Description	Part Number
Commander® Software System, *10, 25, 255, or 512 Site License	SFCD*
Wall mounted speaker strobe	ENWSSPA
Wall mounted strobe	ENWSTPA
Ceiling mounted strobe	ENCSTA









² The UVRI housing carries a NEMA 4X / UL50 rating.





UltraVoice® Remote Interface Indoor/Outdoor Controller

The Federal Signal UltraVoice® Remote Interface (UVRI) unit is a remote terminal unit (RTU), specifically designed to provide remote control and status monitoring of an individual buildings fire alarm panel, mass notification panel, or public address system. The UVRI establishes a communication link between an isolated building unit and its mass notification system into our Federal Commander Digital Control System, creating a fully integrated indoor and outdoor Mass Notification System.

The UVRI's primary application is to provide a communication bridge to allow a public safety official or anti-terrorism officer the ability to expand their alerting and notification capabilities into a municipal wide, campus, wide, or base wide notification system solution. In addition, the UVRI also provides the added flexible capability to interface self amplified speakers and create additional notification directly from the UVRI untit ties!

The UVRI design is based on the field proven UltraVoice product line, which includes our UltraVoice Controller and UVC products. As with all of our UltraVoice products, the UVRI includes as a standard feature an eight minute digital Voice chip. The UVRI also offers the unique capability for a remote operator to record and broadcast urgent message notifications. When local control and activations are required the UVRI provides an easy to use local user interface with local push button control for seven control functions and a local microphone input for live voice announcements.

The UVRI is housed in a non-metallic indoor/outdoor NEMA 4X/UL50 rated enclosure.

The UVRI is a two-way digital communication unit, which in its standard configuration includes a Motorola Vertex transceiver for wireless communication back to the Federal Commander Digital System. However, the UVRI also supports a variety of rother communication mediums including: Landline, Ethernet, and Satellite. The UVRI utilizes secure digital data transfer methods via 128 bit encryption to ensure no malicious or accidental operation of the system. Our two-way status monitoring provides information on the following conditions:

AC power, battery voltage, enclosure intrusion, charger, local activation, and remote system operation.

FEATURES

- Integrates to existing fire alarm panel or public address system.
- Reliable mass notification
- · Radio, Landline, Ethernet Control
- Two-way communication and status monitoring
- 128 bit Encryption
- Seven standard warning signals

Informer Sensor Interface Unit (I-IPSIU)



Output: 4 N O/N C relays with Maximum Voltage

Output: 4 N.O./N.C relays with Maximum Voltage 250VAC/30VDC maximum current 10A Wire size 16-26 AWG Input: 16 – surge protected, optically-isolated inputs: Wire size 16-24 AWG Physical Dimensions: 1.7" (H) x 14.0" (W) x 6.4" (D) 43.5mm x 355.6mm x 163.6mm Weight: 2.5 lbs / 1.1 kg Operating Temperature: -22°F to +140°F / 530°C to +60°C Humidity: 0 – 95% non-condensing Humidity: 0 - 95%, non-condensing

HOW TO ORDER

Description I-IPSILI Sensor Interface Linit

(Includes 19"rack mount and wall mounting) I-IPSIU

OPTIONAL ACCESSORIES

Description Informer-IP Setup Wizard Software & Cable Yellow Station with Momentary Contact – "EVACUATION" PSEV-YM

Yellow Station with Momentary Contact and Sounder Cover – "EVACUATION" Red Station with Momentary Contact – "EMERGENCY"

Red Station with Momentary Contact and Sounder Cover – "EMERGENCY"

Description Kenwood NX Cable goes direct to I-IPSIU without the need for Universal Adapter Cable (17501574A)

I-IPSIU Universal Adapter Cable

Available radio interface cable options (one per radio required)

Motorola XTN/CP200/BPR40 Motorola HT 1000, XTS 5000

BENDIX KING Motorola HT 1250 & Compatible Icom F115

Motorola Turbo XPR6550, APX7000 & Compatible

MACOM M7100

MACOM P7100 SERIES, MC-1527 PRYME Kenwood TK5810 Kenwood TK790

Motorola Astro XTL 1500, 2500, 5000, APX7500 PSEM-RM Hirose Plate Assy. w/male female extension 864700136A

I-IP-SW

PSEVSC-YM

Part Number

17501602R 17501574A

8647000734

864700074A Kenwood (TK2170, TK2302V, NX-240V, NX-340U) 864700075A 8647000764 864700077A 8647000784

Motorola CDM 750/1550/CM200/ CM300 LS/PM400 864700080A

864700081A Motorola XPR 4550. ALL XPR Mobile 864700082A Motorola MCS 2000 DB25 Rear Connector 864700083A 864700084A MACOM M7300 864700085A Kenwood TK-480, TK-5320 864700086A 8647000874 864700103A 864700104A

864700105A

Commander is a registered trademark of Federal Signal Corporation, is a registered trademark of Schneider Electric, licensed to the Modibus Organization, Inc.



► Model I-IP100AC and I-IP100DC Series C

Informer100 Speaker



The Informer100 Speaker has an internal 100 watt amplifier and driver to deliver intelligible voice messages from pre-recorded files or from the Federal Signal Commander VOIP network system. Ambient Level Monitor enables speaker to automatically adjust speaker volume in relationship to ambient noise level. It also has remote volume control for optimizing sound levels across your alerting area.

Notifications and alerts can be live voice, text-to-speech, pre-recorded messages and/or tone files. When used with optional Commander notification software, alert messages initiated from the Informer100 Speaker can be sent to emergency personnel via email, SMS, hand-held radios; and can also be used to activate other Informer units and sirens.

Informer 100 Speaker includes two relay outputs for controlling strobes or other devices. It's designed for outdoor use or large indoor structures; and available in 24VDC or 120/240VAC. All wiring interfaces accessible via internal connectors for quick and easy installation.

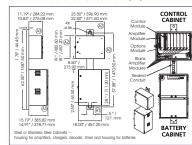
The Informer100 Speaker is an ideal solution for existing notification systems where lack of coverage exists and the unit can be used as a call station where emergency alert buttons are required.

FEATURES

- · Indoor/Outdoor IP enabled speaker with high powered voice and tone
- Available in 24VDC or 120/240VAC
- Ambient SPL monitor with automatic volume control
- · Remote volume control
- Broadcasts live voice, text-to-speech and prerecorded voice or tone files
 Integral 100 watt amplifier and Ethernet interface simplifies installation
- · Optional scrolling message display
- · Remote firmware updates over Ethernet
- 17 hours of audio storage with up to 4000 .WAV files**
- · 163 standard messages included
- Fully supervised using Commander software
- · Wall or pole mount available

- Four initiation inputs, i.e. Panic button alarm or non-networked stand alone mode
- Two configurable AC/DC relay outputs
- Optional visual LED or strobe alerting devices available*
- Web interface for configuration
- Modbus® TCP Enabled interface for control and monitoring**
- SIP integrated phone interface for live PA, remote .WAV file and function control using standard SIP phones**
- NEMA 4X outdoor rated
- UL and cUL Listed
- UL Marine Rated
- * Must use visual device rated 2A or less

Ultravoice® Electronic Siren Controller (UV)



S P E C I F I C A T I O N S

Operating Temperature**: Input Voltage:	120/240VAC ±10%, 5	9°F / -40°C to 65°C 0/60Hz single-phase vo separate models)
Input Current:		7 A Max.
Battery Input Voltage		24 Volts (nom.)
Operating Voltage:		24VDC
Standby Time:		> 7 days
Continuous Signaling Time:		30 min.
Control Module:		
Signal Duration (auto reset):		3 min. max
Microphone Input Impedance	e:	10k Ohms
Audio Distortion:		1% THD max.
Maximum Load:		600 Ohms
Contact Closure:	(mir	n) 500ms <2k Ohms
Amplifier Module:		
Frequency Response:	(300 to 3 kHz)	±3dB (ref. 1kHz)
Output Voltage (Tone and Pa		
Input Impedance:	(per amplifier)	100k Ohms
Enclosures:		
Control Cabinet:		Type 4X
Battery Cabinet:		Type 3R
Net Weight:	170 lb (77.13 k	g) (minus amplifiers)
UV400 Amplifiers Weight:		4.12 lb (1.9 kg)

** HTR2 or HTR4 battery heater option required for -40°C rating.

Standard Tones

Tone	A/B Tone Frequency Range	Sweep Rate (seconds
Wail	400/480-850/1020	13.0
Pulsed Wail	400/480-850/1020	1.5 /13.
Alternate Wail	400/480-850/1020	1.5/13.
Steady	850/1020	N/A
Pulsed Steady	850/1020	1.5
Alternate Steady	850/1020	1.5

HOW TO ORDER

Contact our Federal Signal Sales Engineers to design a system that meets your specific requirements. Part Number

Description Siren control, two-way digital, no radio UVTD Siren control, two-way digital,

VHF (136-174), UHF (403-470) UVTDH, UVTDU IP-enabled, two-way electronic controller (broadband radio and SmartMsg software sold separately)

UVTD-IP

Siren control, two-way, landline

UVTD-LL

Standard receiver is Kenwood

Standard models are 120VAC, add "240" to model for 240VAC versions

Contact factory for low-band two-way models

Batteries and antenna not included

Stainless steel (S) control cabinets are also available

OPTIONAL ACCESSORIES

Description Part Number Windows® programming software (Two-tone & DTMF) FSPWARE Commander® Software System,
*10, 25, 255, or 512 Site License
400 watt amplifier, required
with UV controllers

UV400 Telco Base, Landline TB-LL Two-way DTMF programming ES-PROG-DTMF 210-264 VAC Transformer/Rectifier UVTR Battery Requirements: Customer must provide necessary batteries. Call for assistance with specific system requirements.

@Windows and Kenwood are a registered trademark of Microsoft Corporation in the United States and other countries

Modbus





► Model UV

UltraVoice® Electronic Siren Controller

The Federal Signal UltraVoice® controller combines micro-processor based system control with highly efficient amplifiers The rederal signal of universe continued combines microphocessor assess system control with ringing enticleri ariphin to deliver optimized tones and voice capability for electronic sirens. The UltraVoice controller can generate and amplify single or dual frequency warning tones and comes with seven pre-set warning signals. In addition, the controller has been designed specifically to reproduce high quality live or pre-recorded-voice capability.

The controller includes a NEMA 4X cabinet housing the control module, up to eight 400 watt amplifiers, and a NEMA 3R battery cabinet. The unit may be equipped with a plug-in programmable receiver module, utilizing DTMF or two-tone sequential activation protocols. A digital voice option can be added by plugging in a single mini SD card which can store over 4000 voice/tone messages.

Two-way Status System
The UltraVoice Controller can also be a two-way communication system. A transceiver allows the unit to report status back to a central control point utilizing DTMF or the Commander Software System protocol. Two transceiver ports are available for radio repeating or when using multiplie frequences.

The two-way option provides information on the following conditions:

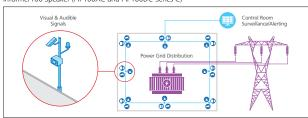
- AC power
- · Battery voltage
- Charger operation Activation current
- Amplifier voltage and current
- Quiet test (Speakers & Amps)
- Signal A • Signal B
- · Mode of operation
- Intrusion
- Local activation
- SD card status

FEATURES

- 7 built-in warning signals
- Capable of storing over 4000 voice/tone messages, 17 hours of available audio
- Decodes single-tone, two-tone, DTMF and AFSK digital
- · Quiet test standard
- Up to 8 controller zones · Stackable siren functions

- · Highly efficient pulse width modulated amplifiers Windows®-based programming software (optional)

Informer100 Speaker (I-IP100AC and I-IP100DC Series C)



SPECIFICATIONS

- Operating Temperature: -40°F to 50°F @ 20% duty cycle/
 (-40°C to 40°C)

 One mechanical relay output rated 2 A at 30 Vdc or 250 Vac, 25 A max in rush, N.O. dry contact. One DC solid-state relay output rated 5 Aat up to 28 Vdc, current limited

 One AC solid-state relay output rated 1 A at 20 to 264 Vac, zero crossing switched

 Tone and varior compatibility with Federal Sinnal
- Tone and voice compatible with Federal Signal Commander and UltraVoice controllers (Requires Commander version 14.8.x or higher)
- Small size with rugged construction
 7 in x 9 in 10 in (178 mm x 229 mm x 254 mm)
- / III x 9 III to III (178 IIIII x 229 IIIIII) Input: 24VDC, 5.15A maximum 120/240VAC, 50/60Hz, 1.5A/,78A maximum Maximum Sound Pressure Level 120 dB (± 2 dB) @ 10' (130 dB (± 2 dB) @ 1 m)

- Wired Ethernet
 Adjustable volume control and ambient noise monitoring with auto-level adjustment
- Wall or pole mount options
- Up to four direct wire input for customer supplied panic button alarm
- Requires minimal network bandwidth and uses TCP/IP protocol

 Works with redundant Commander network servers for reliable fail-safe operation
- Federal Signal Commander software provides full two-way control and status monitoring of the Informer100
- I-IP100DC Net Weight:
 I-IP100AC Net Weight: 16.2 lbs

HOW TO ORDER OPTIONAL ACCESSORIES

Description	Part Number	Description	Part Number
24VDC 100 watt wall mount 120/240VAC 100 watt	I-IP100DC	Indoor Yellow Station – Push & Turn Reset Button "EVACUATION"	PSEV-Y
wall mount	I-IP100AC	Indoor Yellow Station – Push & Turn Reset Button "EVACUATION"; with Sounder Cover	PSEVSC-Y
Small (6" or less) Pole Mount Bracke	I-IP100-PM	Indoor Red Station – Push & Turn Reset button	
Large (over 6") Pole Mount Bracket	I-IP100-PMW	"EMERGENCY"	PSEM-R
Omni Directional Option for IP Speaker	I-IP100-OMNI	Indoor Red Station – Push & Turn Reset button "EMERGENCY"; with Sounder Cover	PSEMSC-R
Informer100 Speaker requires Federal Signal	Commander	4-button push station (Indoor)	PBS-4
application software (sold separately)		Hazardous Location LED Light 24VDC	225XL-024X1,2
Informer100 Speaker can be field configure		Hazardous Location LED Light 120-240VAC	225XL-120-240X ^{1,2}

SERVICE PARTS

Description	Part Number
IP Controller Service Part	Q-20000314
AC Speaker Service Part	Q-IP100AC
DC Speaker Service Part	Q-IP100DC

1 "X" Indicates color: (A) Amber, (B) Blue, (C) Clear, (G) Green, and (R) Red ² The light is powered from the same source as the speake

See https://www,fedsig.com/signaling-devices for other lighting options Commander is a registered trademark of Federal Signal Corpora Modbus» is a registered trademark of Schneider Electric, licensed to the Modbus Organization Dataset Pons





► Model I-IP100ACX and I-IP100DCX Series C

Hazardous Location Informer100 Speaker

Federal Signal's Informer product line now includes an IP-enabled high-powered outdoor speaker. The Informer100 Speaker can be used as a notification device using tones and/or voice. Pair this model with a Federal Signal Commander[®] system for additional capabilities; for instance, it can be equipped with up to four local alarm initiation devices to activate the unit locally and to activate the Commander controller for mass notification communications.

The Informer 100 Speaker has an internal 100 watt amplifier and driver to deliver intelligible voice messages from pre-recorded files or from the Federal Signal Commander VOIP network system. Ambient Level Monitor enables speaker to automatically adjust speaker volume in relationship to ambient noise level. It also has remote volume control for optimizing sound levels across your alerting area.

Notifications and alerts can be live voice, pre-recorded messages and/or tone files. When used with optional Commander notification software, alert messages initiated from the Informer100 Speaker can be sent to emergency personnel via email, SMS, hand-held radios; and can also be used to activate other Informer units and sirens.

Informer100 Speaker includes two relay outputs for controlling strobes or other devices. It's designed for outdoor use or large indoor structures; and available in 24VDC or 120/240VAC. All wiring interfaces accessible via internal connectors for quick and easy installation.

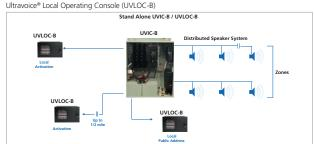
The Informer100 Speaker is an ideal solution for existing notification systems where lack of coverage exists and the unit can be used as a call station where emergency alert buttons are required. The AX models include an updated NIC to improve connection time, device password management and network set-up.

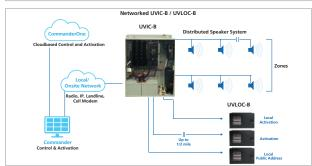
FEATURES

- Indoor/Outdoor IP enabled speaker with high powered voice and tone
- Available in 24VDC or 120/240VAC
- Ambient SPL monitor with automatic volume control · Remote volume control
- Broadcasts live voice, text-to-speech and prerecorded voice or tone files
- Integral 100 watt amplifier and Ethernet interface simplifies installation
- Optional scrolling message display
- · Remote firmware updates over Ethernet
- 163 standard messages included
- 17 hours of audio storage with up to 4000 .WAV files**
- Fully supervised using Commander software • Wall or pole mount available
- HAZARDOUS LOCATION RATING: I-IP100ACX and I-IP100DCX

-CODE AT MAXIMUM AMBIENT TEMPERAT	URE, °C
Hazardous Location	40°C
Class I, Division 2, Groups A, B, C, D	T5
Class II, Division 2, Groups F, G	T6
Class III	T6

- Four initiation inputs, i.e. Panic button alarm or non-networked stand alone mode
- Two configurable AC/DC relay outputs
- Optional visual LED or strobe alerting devices available* · Web interface for configuration
- Modbus® TCP Enabled interface for control and
- monitoring**
- SIP integrated phone interface for live PA, remote .WAV file and function control using standard SIP phones**
- NEMA 4X outdoor rated UL and cUL Listed
- UL Marine Rated
- * Must use visual device rated 2A or less
- ** Series C feature





S P E C I F I C A T I O N S

Operating Temperature: Indoor use, non condensing humidity -22°F to 149°F / -30°C to 65°C

Power supplied by UVIC-	B cabinet	
Number of activation but	ttons:	10
Maximum number of UV	LOC-B:	4
Maximum number of UV	LOC-B with expansion:	12
Dimensions H x W x D:	11.27" x 7.0" x 4 286.1 mm x 180.2 mm x 126.2	
Installation Specifications	i.	

Cabling between UVIC-B and UVLOC-B

Up to ½ mile twisted pair 6.0 lbs 2.72 kg Weight

HOW TO ORDER

Contact our Federal Signal Sales Engineers to design a system that meets your specific

Description	Part Number
UltraVoice Local Operating Console	UVLOC-B
UltraVoice Indoor Controller*	UVIC-B
UltraVoice 8 port Expansion*	UVLOC-IM-B
*See UVIC-B for further information	
*Cable not included	



► Model UVLOC-B

UltraVoice® UVLOC-B Local Operating Console



The new Federal Signal UltraVoicee Local Operating Console (UVLOC-B) is an easy to use remote user interface for indoor and outdoor alert and notification systems. The UVLOC-B provides a system operator, building inhabitant or facility personnel, an activation point and indicator of system faults. The UVLOC-B offers the capability to: activate up to ten tone or pre-recorded digital voice messages and conduct live public address (PA) announcements. The Local Operating Console is ideal for providing multiple activation points in an indoor Mass Notification System. The UVLOC-B is specifically designed to work with the UVLOC-B indoor controller. Each UVLC-B provides support for up to four UVLOC-B consoles. An optional UVLOC-IM-B interface board provides interface for an additional eight UVLOC-B consoles.

The UVLOC-B is rated for Indoor use and designed for surface / wall mounting. A UVIC-B controller supports up to four UVLOC-B consoles with the UVIC-B supplying power and supervision to each unit. The ability to provide up to four (or up to 12 with optional UVLOC-IM-B) remote activation points offers flexibility in large facilities. The UVIC-B controller provides power and battery back-up operation in the case of AC power loss. All UVLOC-B consoles are supervised and can be optioned to indicate (sounder) if the main controller has a fault.

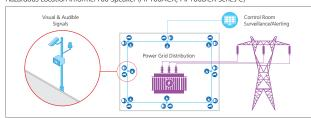
The UVLOC-B provides visual indicators for power, arm and fault status. A UVLOC-B includes a handheld microphone with push-to-talk Live PA functionality. The touch panel has ARM and Cancel functions and ten pushbuttons for activation of pre-determined messages. The UVLOC-B has a locking front door for protection against malicious activity. The UVLOC-B interfaces to the UVLC-B with a single twisted pair cable with range up to 1/3 mille.

Designed to enhance "all hazard" warning capabilities, the UVLOC-B provides increased system flexibility, redundancy, and reliability, making it a necessary component to any alert and notification system. A UVIC-B can also be used in a standalone mode with remote UVIC-Bs for a integrated plant-wide public address system. The UVIC-B provides up to 800W of capacity for distributed speaker operation and / or to interface outdoor speaker systems such as DSA sirens.

FEATURES

- Powered by UVIC-B Controller with battery back-up
- . 10 push button console for remote activations
- Lockable front door with window
- . LED status indicators for Power, ARM, Fault
- Supervised two-wire interface

Hazardous Location Informer100 Speaker (I-IP100ACX, I-IP100DCX Series C)



SPECIFICATIONS

- Operating Temperature: -40°F to 104°F / (-40°C to 40°C)
- Two Relay Outputs rated at 8.0 24.0VAC. Relay outputs can be programmed to cycle on and off, or come on continuously with the on time, off time, and total-time being programmable. They can also be programed to control strobe lights or other devices
- Tone and voice compatible with Federal Signal Commander and UltraVoice controllers (Requires Commander version 14.8.x or higher)
- Input: 24VDC, 5.15A maximum 120/240VAC, 50/60Hz, 1.5AV.78A maximum
- · Wired Ethernet

HOW TO ORDER Part Number

24VDC 100 watt wall mount I-IP100DCX 120/240VAC 100 watt I-IP100ACX Small (6" or less) Pole Mount Bracket I-IP100-PM Large (over 6") Pole Mount Bracket I-IP100-PMW Omni Directional Option I-IP100-OMNI

SERVICE PARTS

Description	Part Number
IP Controller Service Part	Q-20000314
AC Speaker Service Part	Q-IP100AC
DC Speaker Service Part	Q-IP100DC

- Adjustable volume control and ambient noise monitoring with auto-level adjustment
- Up to four direct wire input for customer supplied panic button alarm
- Requires minimal network bandwidth and uses TCP/IP protocol
- Works with redundant Commander network servers for reliable fail-safe operation
- Federal Signal Commander software provides full two-way control and status monitoring of the Informer100
- I-IP100DCX Net Weight: 16.2 lbs
- I-IP100ACX Net Weight: 19.2 lbs

OPTIONAL ACCESSORIES Hazardous Location LED light 24 VDC 225XL-024X1,2

Hazardous Location LED light 24 VDC 120-240 VAC 225XL-120-240X^{1,2}

¹ "X" Indicates color: (A) Amber, (B) Blue, (C) Clear, (G) Green, and (R) Red ² The light is powered from the same source as the speaker





► Model RF100H and RF100U

UltraVoice_® Compact Siren/Speaker

Federal Signal is introducing a new innovative compact siren/speaker system. The RF100 is an addition to our current family of outdoor and indoor warning products. These warning products can work together as an integrated system or standalone for special applications. As an integrated system, the RF100 includes an UltraVoice, control board which performs the same functions as our full line of UltraVoice products. The RF100 can deliver the same high quality voice announcements as our Modulator and DSA speaker systems. As a standalone device, the RF100 can be activated from an RF control point using 2-tone, DTMF, or Federal Signal's line of digital encoders. The RF100 includes inputs for local activation and remote activation of other warning system devices. The RF100 uses our NEMAWs irred/speaker enclosure which contains a 2-way radio for control and supervision. In addition, a high powered amplifier, power supply and UltraVoice control board are contained within the enclosure.

The RF100 is powered from 120/240 Vac or 24 Vdc. The siren/speaker can be ordered with either a VHF or UHF radio. An external Ine RH I/U is powered from 12U/24U Vac or 24 Voc. The siren/speaker can be ordered with either a VH- or UHH-radio. An external antenna connection provides RF communication to our complete line of system control products including the SS2000 whe enabled controller, our Commander PC controller (Commandera), and our cloud based controller (CommanderOnes) with severe weather auto-activation capabilities. The RF100 has built-in high powered siren tones and can store digital voice or tone messages and can provide live PA. The RF100 provides outputs to drive external devices such as strobes or LED signaling devices. When powered by 40ct the AC outputs are non-functional. The RF100 can be combined with DS100 amplified speakers to provide increased sound levels in one or multiple directions. The RF100 is a flexible and unique product. Contact Federal Signal sales to discuss your application.

A P P L I C A T I O N S

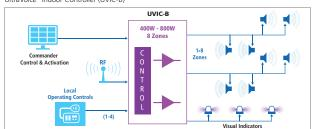
- Campus and schools for general notifications, active shooter and severe weather announcements
- Industrial facilities for chemical release, security and evacuation
- Municipal locations where small systems may be preferred
- Park and recreation areas for severe weather announcements
- Fairgrounds for general and security announcements

FEATURES

- Compact self-contained siren/speaker
- Small size with rugged NEMA4x construction Secure communications using Commander 128/256 bit
- encryption
- Integrated UHF or VHF 2-way radio requires external antenna
- · Locally or remotely activated
- Supervised using Commander 2-way
- Outputs to drive external devices i.e. strobes
- Configurable volume control

- Tsunami Evacuation zones where smaller systems are required
- Construction sites for general announcements
- Notifications for locations requiring temporary announcements
- Economically extend warning coverage area to remote locations
- Programming over the air
- Inputs for standalone and remote pushbuttons
- · Flexible mounting arrangements including:
 - Wall/ceiling mount standard
 - Small or large pole mount options · Omni-directional mount option
- Combine with DS100 for multi-direction system
- Powered from 120/240 Vac or 24 Vdc
- UL and cUL Listed

UltraVoice® Indoor Controller (UVIC-B)



S P E C I F I C A T I O N S

Operating Temperature:	-22°F to 120°F / -30°C to 49°C
Input Voltage:	120 or 240VAC,
	50/60 Hz Single-phase
Input Current:	5A AC, 45A DC Max
Internal Operating Voltage:	24 VDC
Continuous Signaling Time:	30 minutes
Relay Contact Rating:	8A at 24 Vdc or 250 Vac
Dimensions H x W x D: (685.5 n	27" x 20.3" x 10.7" nm x 515.62 mm x 271.78 mm)
Net Weight: (no amplifiers)	64.55 lbs 29.28 kg
Shipping Weight:	200 lbs 90.7 kg

HOW TO ORDER

Contact our Federal Signal Sales Engineers to design a system that meets your specific requirements.

Description	Part Number
Indoor Controller, 120 VAC	UVIC-B1
Indoor Controller, 240 VAC	UVIC-B2
Indoor Controller, 120 VAC, UHF	UVIC-B1U
Indoor Controller, 120 VAC, VHF	UVIC-B1H
Indoor Controller, 120 VAC, IP-enabled*	UVIC-B1IP
Indoor Controller, 240 VAC, UHF	UVIC-B2U
Indoor Controller, 240 VAC, VHF	UVIC-B2H
Indoor Controller, 240 VAC, IP-enabled*	UVIC-B2IP
*Requires IP Networking Software	

Description	Part Number
Amplifier, 400 watt	UV400
Audio distribution module for zone	
and voltage selection (25/70 V)	UVADM
Local operating console	UVLOC-B
8-port LOC Expansion	UVLOC-B-EXP
Telco Base, Landline	TB-LL
Digital voice mini SD card	DVSD
Digital Voice Recording Fee	DVR
Noise canceling push to talk microphone	MNC-MC
Wall mounted speaker strobe	ENWSSPA
Wall mounted strobe	ENWSTPA
Ceiling mounted strobe	ENCSTA
100W Tappable Speaker	DSA1









UltraVoice® Indoor Controller



The UVIC-B is housed in an indoor NEMA1 style cabinet, with provisions for up to two 400 watt amplifiers (UV400 sold separately). Each controller requires 120 or 240 VAC and contains two sealed lead-acid batteries, providing over 30 minutes of operation in the event power has been lost. The UVIC-B can be activated via radio (UHFNHFPZS, cellular or IPF (fiber/networked) from a remote location and can also interface a UVIC-B for memote activation. This indoor controller has up to 8 preset activation functions, and Live PA broadcasts with the addition of a Local microphone

The UVLOC-B is a self-contained, lockable enclosure with supervised communications to the UVIC-B. Live Public Address is also available. Activation of per-recorded message van bedenste coliminational of the over-the control of the over-the color of t

The UltraVoic Integrated controller can be activated, managed, set-up and monitored using the Federal Signal Commanders Software which allows simple "point and click" activation and indication of alarms or fault conditions. When used with Commander Assist, the Commander Control Software provides an unique and easy-to-use creation of site specific, alert specific alerting messages.

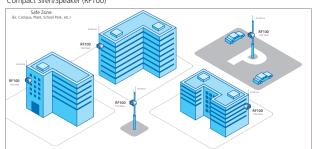
A UVIC-B can be used to power a complete line of indoor or outdoor speakers. Federal Signal's outdoor speakers include the DSA series, MOD1004B or MOD2008B. This controller can also be used with the AM300 and EN series or any Z5/70V speakers when equipped with the optional UVADM. For end-of-line speaker monitoring the speakers require use of capacitively coupled devices.

The UVIC-B also incorporates 4 stand-alone relays for activation of external devices, the UV-ARM is not supported with

F E A T U R E S

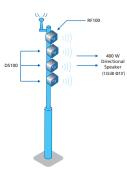
- Flexible communications via radio, Ethernet (IP), cellular with two-way status monitoring
- Live Public Address
- Standard and optional tones
- Optional voice message alerts
- Supervised 25/70Vrms Audio speaker output (UVADM)
- Secure communications with 128/256 AES-Bit Encryption
- Programmable relays for control of external equipment
- · Local microphone access
- NEMA1 Indoor cabinet
- End-of-line speaker or voltage/current monitoring
- Supervised Local Operating Console for remote activations
- Built in relays for control of external devices
- Battery backup 72 hour (400 Watt) UL and cUL
- CSFM approved

Compact Siren/Speaker (RF100)



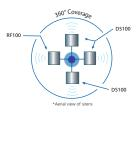
SPECIFICATIONS

- Maximum Sound Pressure Level 120 dB (± 2 dB) @ 10' (130 dB (± 2 dB) @ 1 m) @ 100 W
- Operating Temperature: -40°F to 140°F / (-40°C to 60°C)
- DTMF, MSK, 2tone or EAS decoders
- · AES and time encryption
- Seven standard warning signals
- 4000+ digitally stored voice/tone messages Four, 1 Amp, AC powered solid state relay outputs
- One 5 Amp, DC powered solid state relay output
- Small size with rugged construction (W x L x D)
 9.4 in x 8 in 12.6 in (239 mm x 203 mm x 320 mm)
- RF100 Net Weight: approx. 21 lbs



HOW TO ORDER

Description Part Number Radio Controlled Siren/Speaker (UHF) Radio Controlled Siren/Speaker (VHF) RF100H Omni Antenna (x = frequency dependent) OMNI-X Antenna bracket pole AMB-P AMB-W Small (6" or less) Pole Mount Bracket I-IP100-PM Large (over 6") Pole Mount Bracket I-IP100-PMW I-IP100-OMNI Omni Directional option for speaker







Model RF100UX and RF100HX

UltraVoice® Hazardous Area Siren/Speaker

Federal Signal is introducing a new innovative compact siren/speaker system. The RF100X is an addition to our current family of outdoor and indoor warning products. These warning products can work together as an integrated system or standalone for special applications. As an integrated system, the RF100X includes an UltraVoice, control board which performs the same functions as our full line of UltraVoice products. The RF100X can deliver the same high quality voice announcements as our Modulator and DSA speaker systems. As a standalone device, the RF100X can be activated from an RF control point using 2-tone, DTMF, or Federal Signals line of digital encoders. The RF100X includes inputs for local activation and remote activation of other warning system devices. The RF100X uses our NEMA4x siren/speaker enclosure which contains a 2-way radio for control and supervision. In addition, a high powered amplifier, power supply and UltraVoice control board are contained within the enclosure.

The RF100X is powered from 120/240 Vac or 24 Vdc. The siren/speaker can be ordered with either a VHF or UHF radio. An external antenna connection provides RF communication to our complete line of system control products including the SS200W web enabled controller, our Commander PC controller (Commander Nea) with severe weather auto-activation capabilities. The RF100X has built-in high powered siren tones and can store digital voice or tone messages and can provide live PA. The RF100X provides outputs to drive external devices such as strobes or LED signaling devices. When powered from AC, there are (4) AC outputs and one DC output. When powered by 24 Vdc the AC outputs are non-functional. The RF100X can be combined with DS100 amplified speakers to provide increased sound levels are or multiple directions. The RF100X is a flexible and unique product. Contact Federal Signal sales to discuss your application.

A P P L I C A T I O N S

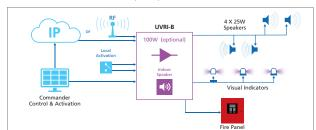
- Industrial facilities for chemical release, security and evacuation purposes
- Water treatment facilities where hazard gases are present

FEATURES

- Compact self-contained C1D2 siren/speaker
- Small size with rugged NEMA4x construction
- Secure communications using Commander 128/256 bit encryption
- Integrated UHF or VHF 2-way radio requires external
- Locally or remotely activated
- · Supervised using Commander 2-way
- Outputs to drive external devices i.e. strobes
- Configurable volume control
- · Programming over the air

- · Chemical locations for warning and evacuation alerts
- Oil and gas sites for general announcements
- Gas pipeline locations for alerts
- · Inputs for standalone and remote pushbuttons
- Flexible mounting arrangements including:
 - Wall/ceiling mount standard
 - . Small or large pole mount options
- Omni-directional mount option
- Combine with DS100X for multi-direction system
 UL and cUL Listed for Class I, Division 2; Class II, Division 2; Class III
- Powered from 120/24 Vac or 24 Vdc

UltraVoice® Remote Interface Controller (UVRI-B)



S P E C I F I C A T I O N S

Operating Temperature¹: -22°F to +150°F/-30°C to + 65°C Input Voltage (nominal): 120/240 VAC Current: See technical manual Battery Voltage: 14VDC, 13.7 volts (nom.) < 260 mA standby current <300 mA during a function < 7A during radio transmit Battery Current:

Up to 45 hours with Vertex transceiver Standby Time:

Audio output UVRI-B board (O20000253) 10/25Vrms Audio output optional amplifier (Q20000324) 25Vrms 30VDC/240VAC 8A max

Small size with rugged construction: 20.36 in x 16.30 in x 6.62 in (517 mm x 414 mm x 168 mm)

UVRI-B (Weight without radio)² Net Weight Net Shipping Weight 45.4 lb/20.6 kg

Note: ¹UVRI-B can be configured for 24VDC operation. Contact factory for details.

 $^{2}\mbox{See}$ the installation manual for additional model UVRI-B shipping weights.

HOW TO ORDER

Contact our Federal Signal Sales Engineers to design a system that meets your specific

Description Remote Interface unit, IP Enabled with Battery Back-up Remote Interface unit, IP Enabled with Battery Back-up and 100 Watt Amp UVRI-BH

Remote Interface with VHF Radio Remote Interface with VHF Radio with 100 Watt Amp UVRI-RH100 Remote Interface with UHF Radio UVRI-BU

Remote Interface with UHF Radio with 100 Watt Amp

A C C E S S O R I E S

UVRI-BU100

Ambient Noise Microphone X-SM1-FS1 Noise Canceling Push to Talk Microphone MNC-MC Q17501999A 24 VDC power cable

REPLACEMENT PARTS

Description Part Number Control Board 100W Amp Board Q20000253 Q20000324 Battery 12V. 12 Ah



► Model UVRI-B

UltraVoice® Indoor Remote Interface Controller

The UltraVoice® Remote Interface Controller, Model UVRI-B, establishes a communication link between an isolated location and Federal Signal's Commander® alterting and notification system; creating a fully integrated indoor and outdoor Mass Notification System. UVRI-Bs primary application is to provide a communication bridge, allowing public safety official to expand their alerting and notification capabilities. The UVRI-B can interface with an individual buildings fire alarm panel, and is designed to provide remote control status and monitoring. The UVRI-B is a direct indoor replacement

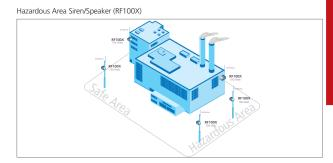
Model UVRI-B can be equipped with a high capacity digital voice storage device for simple and/or complex voice messages. When paired with Federal Signal's Commander control system, UVRI-B offers the unique capability for remote operator to record and broadcast urgent message notifications, or to activate VOIP communications. When local control and activations are required, the UVRI-B provides an easy to use local user interface with push button control for eight functions and a local microphone input for live voice announcements.

The UVRI-B has an IP interface that allows for simple high-speed two-way control and activation. Additionally, the UVRI-B can be equipped with two-way VHF/UHF radios, such as Motorola Vertex transceivers, for wireless communication to the Federal Signal Commander control system. The UVRI-B also supports cellular communication. UVRI-B utilizes secure digital data transfer methods via 128/256 bit encryption to ensure no malicious or accidental operation of the system. Status monitoring provides information on the following conditions: AC power, battery voltage, enclosure intrusion, charger, local activation, and remote system operation. It can also be configured to support Ambient Noise Monitoring utilizing an external microphone for noise level detection.

The UVRI-B provides system maintenance improvements, an integrated IP interface, ambient noise level detection for automatic sound level adjustment, integrated 12VDC charger, simplified wiring, integrated speaker and an optional 100 watt amplifier. The speaker line is supervised when using distributed speakers.

FEATURES

- Indoor use
- · Flexible communications, IP standard/radio or cellular optional
- 12VDC and120/240VAC operation with 12VDC battery back up
- · Seven factory installed siren tones
- · Removable SD card for local storage of voice/tone
- Capable of storing over 4000 voice/tone messages Built in IP interface with downloadable voice and tone
- · Built in 2 watt amplifier and speaker
- · Optional 100 watt amplifier
- Relay outputs for control of external devices, i.e. visual, door locks
- · Eight inputs for activation of announcement alerts or
- Audio out for public address interface
- Fire alarm panel interface
- Self-diagnostics with reporting for major system components
- Secure 128- and 256-bit encryption options
- Local microphone access
- Can be configured for ambient noise monitoring with external microphone
- UL and cUL Listed
- CSFM Approved



SPECIFICATIONS

- Maximum Sound Pressure Level 120 dB (± 2 dB) @ 10' (130 dB (± 2 dB) @ 1 m) @ 100 W
- Operating Temperature: -40°F to 104°F / (-40°C to 60°C)
- . DTMF, MSK, 2tone or EAS decoders
- AES and time encryption
- Seven standard warning signals
- 4000+ digitally stored voice/tone messages Four, 1 Amp, AC powered solid state relay outputs
- . One 5 Amp, DC powered solid state relay output
- Small size with rugged construction (W x L x D)
 9.4 in x 8 in 12.6 in (239 mm x 203 mm x 320 mm)
- RF100X Net Weight: approx. 21 lbs

HAZARDOUS LOCATION RATING: RF100X T-CODE AT MAXIMUM AMBIENT TEMPERATURE, °C

- Class I, Division 2, Groups A, B, C, D: T5
- Class II, Division 2, Groups F, G: T6
- Class III: T6

HOW TO ORDER

Description	Part Number
Radio Controlled Siren/Speaker (UHF)	RF100UX
Radio Controlled Siren/Speaker (VHF)	RF100HX
Omni Antenna (x = frequency dependent)	OMNI-X
Antenna bracket pole	AMB-P
Antenna bracket wall	AMB-W
Small (6" or less) Pole Mount Bracket	I-IP100-PM
Large (over 6") Pole Mount Bracket	I-IP100-PMW
Omni Directional option for IP speaker	I-IP100-OMNI





Modulator High Powered Omni Speaker



The innovative omn-directional electronic Modulator speaker array consists of modules that utilize four 100 watt drivers. It also provides clear voice communication and offers warning signals which are produced by Federal Signal's UltraVoice™ electronic controller and amplifier system. Custom tones and professionally recorded voice messages for the UltraVoice controller are available and can be purchased upon request.

The Modulator High Powered Speaker Array combined with the UltraVoice controller is ideal for community/municipal, industrial and military applications where immediate instruction is necessary.

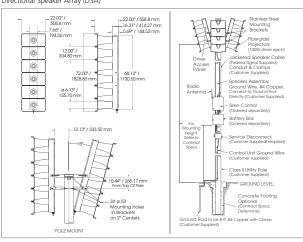
The Modulator and UltraVoice controller can be networked via radio, IP, landline, cellular and/or satellite communications. Powering is available in AC, DC, or solar. The system typically operates from batteries which are charged from either AC or Solar. Federal Signal can also provide customized solutions to fit your special applications.

FEATURES

- Utilizes Federal Signal Ultravoice™ for control and amplification
- Excellent frequency response for clear voice reproduction
- 360° coverage without sound variation in horizontal planes
- · Easy servicing through convenient access panels

MODEL	A C T I V E M O D U L E S	TOTAL	DECIBELS @ 100''	EFFECTIVE RANGE © 70 dBc	H E I G F	CM	NET V	VEIGHT KG	S H I P P I L B S	NG WT KG
MOD1004B	1	400	106 dBc	1,200'	28*	71	125	56.8	264	120
MOD2008B	2	800	112 dBc	1,800'	43*	109.2	190	86.4	294	133.6
MOD3012B	3	1200	115 dBc	2,200'	57*	144.7	255	115.9	444	201.8
MOD4016B	4	1600	118 dBc	2,800'	72*	182.8	320	145.5	544	247.3
MOD5020B	5	2000	120 dBc	3,100'	86"	218.4	385	175	744	338.2
MOD6024B	6	2400	121 dBc	3,400'	101"	256.5	450	204.5	960	436.4
MOD8032B	8	3200	124 dBc	4.200'	130"	330.2	580	263.6	1392	632.7

Directional Speaker Array (DSA)



S P E C I F I C A T I O N S

Color: Black projectors with Off-White Housing Paint:TGIC – Polyester Powder Coat, highly corrosion resistant Frequency Response: 200-2000Hz

REPLACEMENT PARTS

Description	Par
Driver, 100 watt	K

Considerations for system configuration:

- The DSA speaker array is used in conjunction with the UV controller. The UV houses the amplifiers that drive the DSA speaker array. Each DSA is made up of individual 100 watt speakers. FOR EXAMPLE: A DSA4 has four 100 watt speakers.
- Multiple DSA arrays can be controlled by a single UV as long as the total wattage meets or exceeds the total wattage required by the DSAs. The total watt required is the sum of all 100 watt speakers from each DSA.

HOW TO ORDER

Contact our Federal Signal Sales Engineers to design a system that meets your specific requirements.

Description 2 speaker assembly	Part Number DSA21
3 speaker assembly (Special order, consult fa	ectory) DSA31
4 speaker assembly	DSA41
5 speaker assembly (Special order, consult fa	ctory) DSA51
6 speaker assembly	DSA61
Mounting Kit:	
Wall mount for one vertical support	DSAMK1
Mounting kit for one to four vertical stack(s) 90° or 180° apart	DSAMK4
Mounting kit for steel poles, one vertical stack	DSAMKSP
4.5" mounting brackets for steel pole,	
bracket for one vertical stack	DSAMKSPB45
2.375" mounting brackets for steel pole,	
bracket for one vertical stack	DSAMKSPB23





► Model DSA

Directional Speaker Array

Federal Signal's Model DSA Directional Speaker Array provides excellent voice and tone reproduction and is ideal for overcoming high levels of industrial noise.

Design flexibility allows the user to combine up to four speaker arrays; each array will hold from two to six re-entrant speakers. Speakers have a 70° horizontal angle of dispersion, accommodating specific sound output patterns. (When vertical stacks are placed 90° apart, a 180° horizontal coverage is possible.)

The Model DSA mounting kits allow for multiple speaker arrays to be mounted on the same pole at 90° increments. The downward tilt can be adjusted by 15°. The mounting flexibility of this system allows the speakers to be pointed directly at a targeted area for more concentrated sound output.

A DSA consists of a corrosion resistant aluminum frame with fiberglass projectors and stainless steel mounting hardware. Each speaker contains a high-efficiency 100 watt driver. DSA speakers are equipped with 45-ft UL rated PVC shielded wire. The DSAX-1 speakers are equipped with 94-ft of UL rated PVC shielded wire.

Amplification, tone generation and signal timing are provided by the Model UV controller, purchased separately.

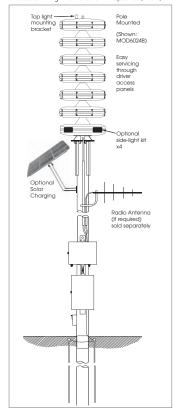
Ideal for outdoor industrial plant warning, the Model DSA speaker array allows sound coverage to be customized to each site, preventing wasted sound in and around the plant. The Model DSA provides better speech intelligibility within a coverage zone than omni-directional speaker arrays.

FEATURES

- Overcomes ambient noise of industrial environments
 Two mounting kits available
- Provides maximum speech recognition and tone reproduction
- Produces 111 dBc to 121 dBc @ 100'
- UL and cUL Listed
- Standard models include 45-ft of cable tail, DSAx-1 models include 94-ft cable tail

MODEL	SPEAKERS	WATT	100'2	R A N G E	IN	G H T M M	LBS	/EIGHT KG	LBS	ING WT
DSA2	2	200	111 dBc	1,700'	25	635	43	19.5	127	57.6
DSA31	3	300	115 dBc	2,200'	46	1168.4	80	36.2	130	59
DSA4	4	400	117 dBc	2,600'	48	1219.2	95	43.1	175	79.3
DSA51	5	500	119 dBc	3,000'	70	1778	110	49.9	220	99.7
DSA6	6	600	121 dBc	3,400'	72	1828.8	125	56.7	230	104.3

Modulator® High Powered Omni Speaker (MOD)



	Freq	uer	ncv	Re	sn	on	.e.						7	00-2000Hz
	Colo		,		-									Off-White
	Paint								3IC	-po	oly			owder coat
	Mod	ula	ito	Н	orr	n Tiy	pe					H	łyp	erbolic flare
	Horiz	zor	ntal	C	ove	ra	ge					3	60°	+/- 1 dB(C)
	Dian	net	er										3	35"/88.9cm
1	Wind Loading @ 110mph wind velocity ¹ :													

251 lbs 377 lbs 503 lbs MOD2008B MOD3012B MOD4016B MOD5020B 629 lbs 755 lbs MOD6024B MOD8032B 1133 lbs

¹ Wind loading is the calculated force of wind at 110mph (shoreline), exposure D (flat, unobstructed coastal areas) on frontal area 4.64 ft. per American National Standards Institute ASB.1*Minimum design loads for buildings and other structures.**

HOW TO ORDER

Contact our Federal Signal Sales Engineers to design a system that meets your specific requirements.

Specify speaker array model number – each speaker array model must be ordered with a specific corresponding UV and Amplifier.

Speaker	Controller ¹
MOD1004B	UV + 1 UV400
MOD2008B	UV + 2 UV400
MOD3012B	UV + 3 UV400
MOD4016B	UV + 4 UV400
MOD5020B	UV + 5 UV400
MOD6024B	UV + 6 UV400
MOD8032B	UV + 8 UV400

¹ Controllers available in Radio, IP, and Landline.

ACCESSORIES

Note: 40 feet of cable is supplied with siren. Extension cable in 10 foot increments is also available. Mounting the UV controlle further than 100 feet is not recommended (further mounting may decrease power output).

Description	Part Number
Flashing light for top of MOD	191XL-024*
Red Quadraflare 4 light kit	MOD-QF-KIT
Rlue Quadraflare 4 light kit	MOD-OF-KIT-R

* Indicates color: (A) Amber, (B) Blue, (C) Clear, (G) Green or (R) Red

Description K8570063A





Modulator High Powered Omni Speaker

The MOD6032B is a 3200 watt version of the MOD6024B siren. The two middle modules utilize a dual driver for a smaller compact siren design.

Federal Signal's Modulator High Powered Speaker Array offers the same proven technology as the original Modulator with the exception of a smaller compact chassis. Modulator sirens provides a flat frequency response up to 2000Hz producing intense warning signals and digital voice messaging over a large area. The Modulator design enables the siren to produce a high sound level and intelligible voice communications.

The innovative omni-directional electronic Modulator speaker array consists of modules that utilize 100 watt drivers. It also provides clear voice communication and offers warning signals which are produced by Federal Signal's UltraVoice™ electronic controller and amplifier system. Custom tones and professionally recorded voice messages for the UltraVoice controller are available and can be purchased upon request.

The Modulator High Powered Speaker Array combined with the UltraVoice controller is ideal for community/municipal, industrial and military applications where immediate instruction is necessary.

The Modulator and UltraVoice controller can be networked via radio, IP, landline, cellular and/or satellite communications. Powering is available in AC, DC, or solar. The system typically operates from batteries which are charged from either AC or Solar. Federal Signal can also provide customized solutions to fit your special applications.

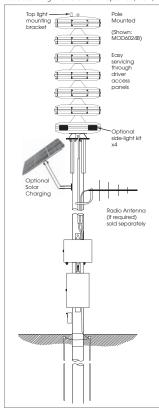
FEATURES

- Light-weight, compact design
 Utilizes Federal Signal Ultravoice™ for control and amplification
- Excellent frequency response for clear voice reproduction
- Optional visual indicators
- 360° coverage without sound variation in horizontal planes
- Easy servicing through convenient access panels
- · Anechoic chamber-certified

MODEL	A C T I V E M O D U L E S	TOTAL	DECIBELS Ø 100'	EFFECTIVE RANGE Ø 70 dBc	H E I G H I N	T M M	NET W	E I G H T K G	SHIPPII	NG WT KG
MOD6032B	6	3200	123 dBc	4,000'	101"	256.5	480	218	990	450

¹Based on farfield measurements *Photo shown with optional visual indicators

Modulator® High Powered Omni Speaker (MOD)



S P E C I F I C A T I O N S

Frequency Response: 200-2000Hz Color Off-White Paint Type TGIC-polyester powder coat Modulator Horn Type Hyperbolic flag: Horizontal Coverage 360° %-1 d8(C) Diameter 35°/88.9cm Wind Loading @ 110mph wind velocity²: 881 lbs

² Wind loading is the calculated force of wind at 110mph (shoreline), exposure D (flat, unobstructed coastal areas) on frontal area 4.64 ft. per American National Standards Institute A58.1"Minimum design loads for buildings and other

HOW TO ORDER

Contact our Federal Signal Sales Engineers to design a system that meets your specific

Specify speaker array model number – each speaker array model must be ordered with a specific corresponding UV and Amplifier.

Controller³ Speaker MOD6032B UV + 8 UV400

Note: 40 feet of cable is supplied with siren. Extension cable in 10 foot increments is also available. Mounting the UV controlle further than 100 feet is not recommended (further mounting may decrease power output).

REPLACEMENT PART



LIGHT BARS

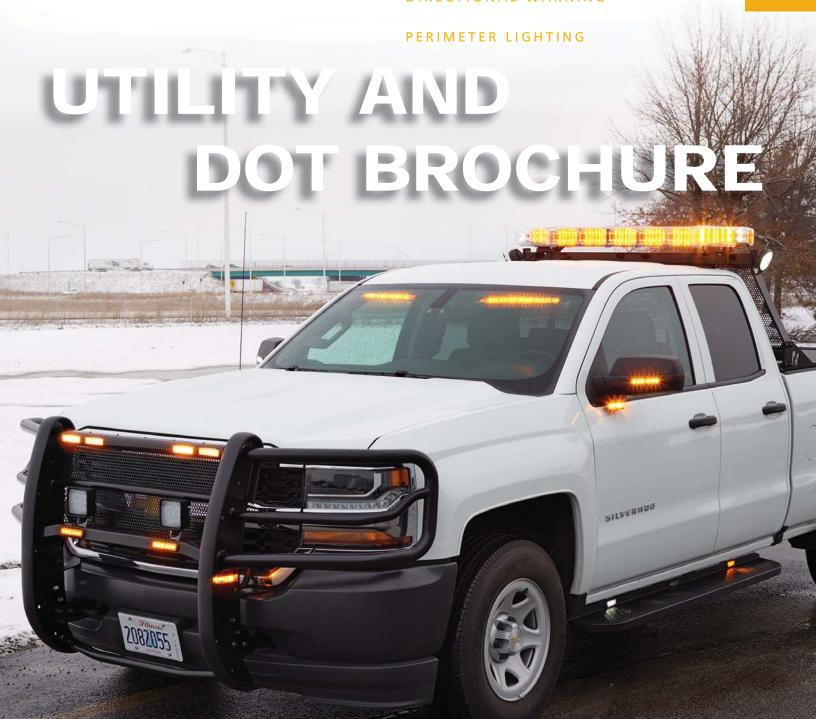
MINI-LIGHT BARS

BEACONS

Backup ALARMS

CAMERA SYSTEMS

DIRECTIONAL WARNING



Federal Signal is **The Driving Force**™ behind the technology that provides safe and reliable emergency warning for municipal, utility, tow & recovery and DOT vehicles. It is our commitment to engineer the most reliable and high-performing products for your work trucks.

Exclusive to Federal Signal, these innovative technologies help provide work zone safety. Ask your local FS Representative how you can experience the latest Federal Signal products.

Federal Signal Exclusive Technologies



SPECTRALUX_® multicolor LED technology provides the ability for a LED light head to change color while in Spectralux, operation. LEDs can change between Red, Blue, Amber or White through user-selected flash patterns.



SOLARIS_® LED reflector technology is engineered to increase off-axis warning and maximize the LED light source to eliminate dark spots and distribute 360-degrees of light coverage.



SLR (SOLARIS® LED ROTATOR) maximizes the LED light source for full light coverage. The SLR rotates the Solaris LED reflector providing superior LED warning light output.



FS CONVERGENCE NETWORK provides "plug-nplay" installation with Federal Signal's SmartSiren® Platinum, amplifier and controller, to our family of serial communication light bars and SpectraLux ILS interior lighting system.



ROC (RELIABLE ONBOARD CIRCUITRY™)

technology eliminates approximately 85% of the connection failure points found in a typical light bar. Wires, connections and assemblies are replaced by PCB assemblies—reducing labor repair time and increasing the road time for work trucks.



FSLINK[™] is a built-in software technology that allows LED perimeter lights, interior lights and beacons to synchronize their flash patterns for a unified vehicle warning solution.

	Legend⊚ LPX Discrete	Legend _® LPX	Legend®	Navigator™	Integrity™	Valor ®	Allegiant _® Discrete	Allegiant _® Serial
Technology								
SpectraLux® Multicolor LED				•	•	•	•	•
Solaris®	•	•	•	•	•	•	•	•
SLR				•				
ROC (Reliable Onboard Circuitry™)	•	•	•	•	•	•	•	•
Convergence Network		•	•	•	•	•		•
Traditional Cable	•			•			•	
Features								
SignalMaster™ Capability		•	•	•	•	•		•
Low Power/Dimming		•	•	•	•	•	•	•
Front/Rear Control	•	•	•	•	•	•	•	•
Online Configurator	•	•	•	•	•	•	•	•
Length — Wing Lights / M	lini-Lightbars							
10"				•				
12"			•**					
18"				•				
21"							•	•
24"	•		•					
25"				•				
Length — Full size								
44"					•	•		
45"							•	•
51"					•	•		
53"	•	•	•				•	•
60"				•				
61"	•	•	•				•	•
70"	•	•	•				•	•
73"				•				
87"				•				
Approvals								
SAE Class 1	•	•	•	•	•	•	•	•
CAC Title 13			•	•	•	•	•	•
Options				\				
LED Takedowns	•	•	•	•	•	•	•	•
LED Alley Lights	•	•	•	•	•	•	•	•
LED Work Lights	•	•	•	•	•	•	•	•
Flood Lighting				•	•	•	•	•
LED S/T/T	•	•	•	•	•	•	•**	•**
LED Bed Light							•**	•**
Wireless Controller Option		•	•	•*	•	•		•
	<u> </u>			1	I		1	<u> </u>

^{*}Convergence Network Models

^{**12&}quot; Legend Sets are Traditional Cable

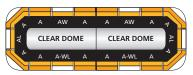
Allegiant_® Discrete



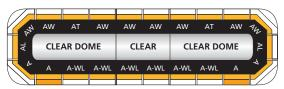
- Low-profile, linear light bar work lights, takedowns, alley lights and bed light available
- Traditional nine-conductor cable
- Available in 45", 53", 61", and 70" lengths
- Two-color capability with LED colors in Amber, Blue, Green, Red and White
- Top domes offered in Amber, Black, Blue, Clear, Gray and Red
- Independently controlled front and rear flash patterns
- Low power mode
- Five-year warranty

		GENERAL	Configurator	RELIABLE ONBOARD CHICKTRY	SULANIS
MODEL	DESCRIPTION				
	45" Models				
ALGT45D-AMBR1HC*	45-inch, Amber, takedowns, alley lights, work lights, hook mount, Clear domes				
	53" Models				
ALGT53D-AMBR1FC*	53-inch, Amber, takedowns, alley lights, work lights, flat mount, Clear domes				
ALGT53D-AMBR1HC*	53-inch, Amber, takedowns, alley lights, work lights, hook mount, Clear domes				

^{*}Stock Bar



ALGT45D-AMBR1HC*



Online Lightbar VROC SOLARIS

Online Lightbar

ALGT53DZ-AMBR3F6C*

Allegiant_® Serial



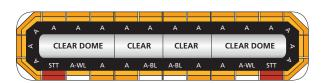
- Low-profile, linear light bar work lights, takedowns, alley lights and bed light available
- FS Convergence Network, serial light bar
- Available in 45", 53", 61", and 70" lengths
- Two-color capability with LED colors in Amber, Blue, Green, Red and White
- Top domes offered in Amber, Black, Blue, Clear, Gray and Red
- Built-in SignalMaster™ directional warning
- Low power mode
- 6-button serial controller available
- Five-year warranty

	Configurator Configurator			
MODEL	DESCRIPTION			
	45" Models			
ALGT45Z-AMBR3H6C*	45-inch, Amber, takedowns, alley lights, front and rear flood, SignalMaster, hook mount, 6-button controller, Clear domes			
	53" Models			
ALGT53Z-AMBR3F6C*	53-inch, Amber, takedowns, alley lights, front and rear flood, SignalMaster, flat mount, 6-button controller, Clear domes			
ALGT53Z-AMBR3H6C*	53-inch, Amber, takedowns, alley lights, front and rear flood, SignalMaster, hook mount, 6-button controller, Clear domes			
ALGT53ZS-AMBR3H6C-F* 53-inch, Amber, takedowns, alley lights, front and rear flood, SignalMaster, hook mount, 6-button controller, Clear domes, with optional front and rear flashing Amber/White mode				

^{*}Stock Bar



ALGT45Z-AMBR3H6C*



LPX53Z-AMBR2H6*

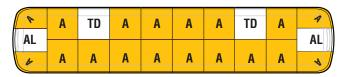


- All-LED light bar work lights, takedowns, alley lights available
- Traditional nine-conductor cable
- Available in 24", 45", 53", 61" and 70" lengths
- (8) selectable flash patterns; (2) flashing modes
- Independently controlled front and rear flash patterns
- Five-year warranty

Tive-year waii	anty	CLASS 1	Online Lightbar Configurator	RELIABLE ONBOARD CHROLITEY	SOLARIS
MODEL	DESCRIPTION				
	45 " Model - Traditional cable				
LPX45D-AMBR1H*	(18) Amber LED heads, Clear domes, Hook mount				
	53" Model - Traditional cable				
LPX53D-AMBR2H*	(18) Amber LED heads, (2) LED takedowns, (2) LED Alleys, Clear domes, Hook mount				
*Stock Bar					



LPX45D-AMBR1H*



LPX53D-AMBR2H*

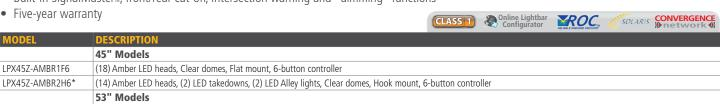
Legend_® LPX



- FS Convergence Network, serial lightbar
- Available in 24", 45", 53", 61" and 70" lengths
- Same flash patterns, controller options and mounting option as standard Legend light bar
- Built-in SignalMaster™, front/rear cut-off, intersection warning and "dimming" functions

(22) Amber LED heads, Clear domes, Flat mount, 6-button controller

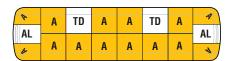
(18) Amber LED heads, (2) LED takedowns, (2) LED Alley lights, Clear domes, Hook mount, 6-button controller



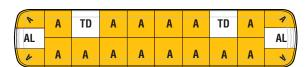
^{*}Stock Bar

LPX53Z-AMBR1F6

LPX53Z-AMBR2H6*



LPX45Z-AMBR2H6*



LPX53Z-AMBR2H6*

Legend_®

- • All-LED light bar — work lights, takedowns, alley lights available
- FS Convergence Network, serial lightbar
- Available in 24", 45", 53", 61" and 70" lengths
- Front and rear cut-off and dimming features
- Built-in SignalMaster™ directional warning
- Advanced microprocessor controller provides three modes of operation and a library of flash patterns
- Six-button wireless controller option available (light bar control only)
- Four-, six- or nine-button serial controller available for light control only
- Five-vear warrantv

LGD4 LGD4

LGD5 LGD5

rive-year warran	Ly	CLASS 1	CAC Title 13	Configurator	RELIABLE ONBOAND CHICATRY	SOLARIS	» network €
ODEL	DESCRIPTION						
	45" Models						
D45Z-AMBR1H6	(18) Amber LED heads, Clear domes, Hook mount, 6-button controller						
D45Z-AMBR2H6	(14) Amber LED heads, (2) LED takedowns, (2) LED Alley light, Clear dome	es, Hook mount	t, 6-button contr	oller			
	53" Models						
D53Z-AMBR1H6	(22) Amber LED heads, Clear domes, Hook mount, 6-button controller						
D53Z-AMBR2H6	(18) Amber LED heads, (2) LED takedowns, (2) LED Alley light, Clear dome	es, Hook mount	t, 6-button contr	oller			



LGD45Z-AMBR2H6



LGD53Z-AMBR2H6

Navigator_® Discrete

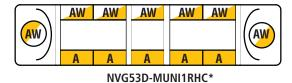


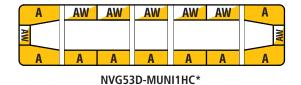
- · High-profile, linear LED light bar
- Traditional cable LED light bar
- Available in 10", 18", 25", 45", 53", 60", 73" and 87" lengths
- Optional SignalMaster directional warning
- Front flood capability
- Two-color capability with LED colors in Amber, Blue, Green, Red and White
- Clear or Black bulkheads
- Five-year warranty





^{*}Stock Bar







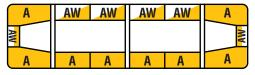
Light Bars

Navigator_® Serial

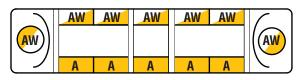
- All-LED light bar work lights, takedowns and alley lights
- High-profile, serial LED light bar
- Available in 45", 53" and 60" lengths
- Optional 8-head SignalMaster™ directional warning
- Front flood capability
- Two-color capability with LED colors in Amber, Blue, Green, Red and White
- Clear or Black bulkheads
- Five-year warranty



	Configurator Spoot and Spo
MODEL	DESCRIPTION
	45" Model
NVG45Z-MUNI1H6C	(14) Amber modules, Front flood feature, Alley light, SignalMaster, Hook mount, 6-button controller, Clear bulkheads, Clear domes
	53" Model
NVG53Z-MUNI1RH6C	(5) Amber modules, (5) Amber/White modules, (2) SLR Amber/White rotators with parabolic mirror, Front flood feature, Alley light, SignalMaster, Hook mount, 6-button
INVOJSZ-INIOINI IINIIOC	controller, Clear bulkheads, Clear domes







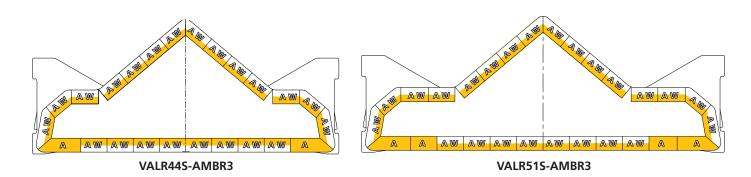
NVG53Z-MUNI1RH6C

Valor_®

- Unique low-profile non-linear light bar
- Available in 44" and 51" lengths
- Full-flood, left-flood, and right-flood capabilities available
- Five-year warranty



Five-year warra	CLASS 1 CACTitle 13 Online Lightbar SOLARIS CONVERGENCE SpectraLux					
MODEL	DESCRIPTION					
VALR44S-AMBR3	(22) Amber/White modules, (2) Amber modules, SignalMaster, front and rear flood feature, 6-button controller, hook mount					
VALR51S-AMBR3	(24) Amber/White modules. (4) Amber modules. Signal Master, front and rear flood feature. 6-button controller, hook mount					



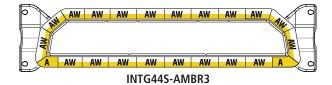
Integrity_®

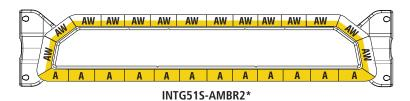
- Low-profile, all-LED linear light bar
- Available in 44" and 51" lengths
- Built-in SignalMaster™ directional warning
- Front and rear flood features available
- Six-button serial controller available for light control only
- Five-year warranty



	CLASS 1 CACTIFIE 13 CACTIFIE 1
MODEL	DESCRIPTION
	44" Models—Hook mount and 6-button controller included
INTG44S-AMBR2	44", (12) Amber/White modules, (10) Amber modules, SignalMaster, front flood feature
INTG44S-AMBR3	44", (20) Amber/White modules, (2) Amber modules, SignalMaster, front and rear flood feature
	51" Models—Hook mount and 6-button controller included
INTG51S-AMBR2*	51", (14) Amber/White modules, (12) Amber modules, SignalMaster, front flood feature
INTG51S-AMBR3	51", (22) Amber/White modules, (4) Amber modules, SignalMaster, front and rear flood feature

^{*}Stock Models





Utility Products

21" Allegiant_®

- Low-profile, linear light bar
- Traditional and serial versions available
- Two-color capability with LED colors in Amber, Blue, Green, Red and White
- Domes offered in Amber, Clear, and Gray
- Flat mount, low-profile permanent, and 4-inch riser mounting options available
- Five-year warranty



	CLASS 1 (CACTITLE 13) SOLARIS PROC.
MODEL	DESCRIPTION
	Discrete Models
ALGT21D-AMBRP*	21-inch, Amber, low-profile permanent mount, Clear domes
ALGT21D-AMBRF*	21-inch, Amber, Flat mount, Clear domes
ALGT21D-AMBR3BF*	21-inch, Amber/White, work lights, bed lights, flat mount, Clear domes
	Serial Models
ALGT21Z-AMBR3BF	21-inch, Amber/White, work lights, bed lights, low-profile permanent mount, Clear domes, 6-button controller



ALGT21Z-AMBR3BP6

HighLighter... LED Plus

- Low-profile, only 2.7" tall
- Uniform 360-degree light distribution; no dark spots or shadows
- Solaris_® LED reflectors technology
- ROC (Reliable Onboard Circuitry™) technology
- Pattern selection using MagnetSelect™, key chain included
- Low power, dim option
- Five-year warranty



anty	CLASS 1 CACTITIE 13 SOLARIS ROC.
DESCRIPTION	
Suction-cup magnet mount models, cigarette plug with on/off switch	
Amber LEDs with Amber dome	
Amber LEDs with Clear dome	
Permanent mount models	
Amber LEDs with Amber dome	
Amber LEDs with Clear dome	
Magnetic mount models, cigarette plug with on/off switch	
Amber LEDs with Amber dome	
Amber LEDs with Clear dome	
	DESCRIPTION Suction-cup magnet mount models, cigarette plug with on/off switch Amber LEDs with Amber dome Amber LEDs with Clear dome Permanent mount models Amber LEDs with Amber dome Amber LEDs with Clear dome Magnetic mount models, cigarette plug with on/off switch Amber LEDs with Amber dome

HighLighter LED Pro

- Low-profile, only 2.7" tall
- 360-degree light distribution; no dark spots or shadows
- Solaris_® LED reflectors technology
- ROC (Reliable Onboard Circuitry™) technology
- Pattern selection using MagnetSelect_™, key chain included
- Sync capability, option
- Two channel high-side flasher synchronizes other light heads (up to 7.5 Amp per channel), option
- Low power, dim option

Five-year warr	ranty	CLASS 1 CACTITLE 13 SOLARIS ROC.
MODEL	DESCRIPTION	
	Suction-cup magnet mount models, cigarette plug with on/off switch	
454300HL-AWA	AWAAAWAA, Clear dome	
	Permanent mount models	
454301HL-AWA	AWAAAWAA, Clear dome	
	Magnetic mount models, cigarette plug with on/off switch	
454302HL-AWA	AWAAAWAA, Clear dome	

CLEAR DOME					
A	W	A			
A	W	A			

454300HL-AWA 454301HL-AWA 454302HL-AWA

10" Navigator_®

- High-profile, linear LED light bar
- Traditional cable LED light bar
- 4- wire rugged high temperature and weather resistant TPR cable
- Two-color capability with LED colors in Amber, Blue, Green, Red and White
- Flat mount and 4" riser mounting options available
- Five-year warranty



NVG10-4AF



NVG10-AAF

,	,	CLASS 1	CAC Title 13	Online Lightbar SOLAR	SpectraLuX SLRQ
MODEL	DESCRIPTION				
	Stationary models - Flat mount				
NVG10-4AF	(4) Amber modules, Clear dome				
NVG10-3AF	(3) Amber modules, Clear dome				
NVG10-4ABF	(4) Amber/Blue modules, Clear dome				
NVG10-4AGF	(4) Amber/Green modules, Clear dome				
NVG10-4ARF	(4) Amber/Red modules, Clear dome				
NVG10-4AWF	(4) Amber/White modules, Clear dome				
	Rotator models - Flat mount				
NVG10-AAF	(1) SLR Amber rotator, Clear dome				
NVG10- ABF	(1) SLR Amber/Blue rotator, Clear dome				
NVG10- AGF	(1) SLR Amber/Green rotator, Clear dome				
NVG10- ARF	(1) SLR Amber/Red rotator, Clear dome				
NVG10- AWF	(1) SLR Amber/White rotator, Clear dome				











18" and 25" Navigator_® Discrete

- High-profile, linear LED light bar
- Traditional cable LED light bar
- Two-color capability with LED colors in Amber, Blue, Green, Red and White
- Domes offered in Amber, Blue, Clear and Red
- Clear or Black bulkheads
- Five-year warranty



CLASS 1) CACTitle 13 Online Lightbar Scott Spectral UN CLASS

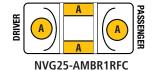
NVG25D-AMBR1RFB

, , , , , ,	CLASS I CAC ITIE IS Configurator Spectralux Spectralux Spectralux
MODEL	DESCRIPTION
	18" Stationary models - Flat mount
NVG18D-AMBR1FC	(6) Amber modules, Clear bulkheads, Clear domes
	18" Rotator models - Flat mount
NVG18D-AMBR1RFC	(2) SLR Amber rotators, Clear bulkheads, Clear domes
NVG18D-MUNI1RFC	(2) SLR Amber/White rotators, Clear bulkheads, Clear domes
	25" Stationary models - Flat mount
NVG25D-AMBR1FC	(8) Amber modules, Clear bulkheads, Clear domes
	25" Stationary/Rotator mix models - Flat mount
NVG25D-AMBR1RFC	(2) Amber modules, (2) SLR Amber rotators with parabolic mirror, Clear bulkheads, Clear domes
NVG25D-AMBR1RFB	(2) Amber modules, (2) SLR Amber rotators with parabolic mirror, Black bulkheads, Amber domes
NVG25D-MUNI2RFC	(1) Amber modules, (1) work light, (2) SLR Amber rotators with parabolic mirror, Clear bulkheads, Clear domes









CLASS 1 CACTitle 13

Pro LED Beacon

- High- and low-profile LED beacon
- Single and dual color versions available
- (25) selectable flash patterns
- Low power mode
- Multi-voltage, 12/24 Vdc
- Built-in permanent/1-inch mount aluminum die-cast base
- Solaris® LED reflector technology
- Five-year warranty



300TMPC-A 300SMPC-A

		ردا فللتاعلي (الردائقة)
MODEL	DESCRIPTION	
300TMP-A	Tall Amber dome, Amber LEDs, Class 1	
300TMPC-A	Tall Clear dome, Amber LEDs, Class 1	
300TMPC-A	Tall Clear dome, Amber/White LEDs, Class 1	
300SMP-A	Short Amber dome, Amber LEDs, Class 1	
300SMPC-A	Short Clear dome, Amber LEDs, Class 1	
320SMP-AW	Short Clear dome, Amber/White LEDs, Class 1	

Spire_® 200 LED Beacon

- High- and low-profile LED beacon
- Single and dual color
- (25) selectable flash patterns
- Low power mode
- Multi-voltage, 12/24 Vdc
- Mounting options: 1-inch pipe mount, permanent polycarbonate, permanent die-cast, magnet, suction-cup magnet
- IP69K rated for protection against dust and water
- FSLink® syncing technology
- Five-year warranty



200TC-A

• Five-year wa	(CLASS_1)
MODEL	DESCRIPTION
200SP-A	Amber, short, Polycarbonate/1" pipe, FSLink, Class 1
200SD-A	Amber, short, Die-cast metal/1" pipe, FSLink, Class 1
200TP-A	Amber, tall, Polycarbonate/1" pipe, FSLink, Class 1
200TD-A	Amber, tall, Die-cast metal/1" pipe, FSLink, Class 1
220SP-AW	Amber/White, short, Polycarbonate/1" pipe, FSLink, Class 1
220SD-AW	Amber/White, short, Die-cast metal/1" pipe, FSLink, Class 1
220TP-AW	Amber/White, tall, Polycarbonate/1" pipe, FSLink, Class 1
220TD-AW	Amber/White, tall, Die-cast metal/1" pipe, FSLink, Class 1

Spire_® 100 LED Beacon

- High- and low-profile LED beacon
- Single color
- (25) selectable flash patterns
- Multi-voltage, 12/24 Vdc
- Mounting options: 1-inch pipe mount, permanent polycarbonate, permanent die-cast, magnet, suction-cup magnet
- IP69K rated for protection against dust and water
- Five-year warranty



100TC-A

CLASS 1

		(CLASS)
MODEL	DESCRIPTION	
100SP-A	Amber, short, Polycarbonate/1" pipe, Class 1	
100SD-A	Amber, short, Die-cast metal/1" pipe, Class 1	
100TP-A	Amber, tall, polycarbonate/1" pipe, Class 1	
100TD-A	Amber, tall, Die-cast metal/1" pipe, Class 1	

SLR Beacon

- Solaris_® LED reflector design for maximum optical efficiency and superior off-axis warning
- 75/90/120 RPM
- (12) high-powered Amber LEDs
- Five-year warranty



256650-02

CLASS 1	CLASS 2 CAC Title 13	SLRQ

	CLASS 1 CLASS 2 CAC ITTLE 13 SE	-HIVE
MODEL	DESCRIPTION	
262650-02	Amber LEDs, Amber dome, permanent/pipe mount, Class 1 and Title 13	
272650-02	Amber LEDs, Amber dome, permanent/pipe mount, Class 2	

Model 651/851 LED

- Open-style aluminum base
- Low- and high-profile models available
- Polycarbonate Fresnel dome
- Low Amp draw
- Five-year warranty



420222-02

CLASS 2

MODEL	DESCRIPTION
	Model 651
420222-02	Utility light, blackout lens, Clear dust cover, branch guard, Amber dome
420223-02	Open style bottom, Amber dome
	Model 851
420450-02	Open style bottom, Amber dome
420460-02	Utility light, blackout lens, Clear dust cover, branch quard, polycarbonate mounting base, Amber dome

LP800

- Dual level beacon with Solaris_® LED reflector technology
- (14) selectable flash patterns
- Multiple-voltage, 12/24Vdc
- Polycarbonate dome and reinforced nylon base
- Five-year warranty



LP800-A

• Five-year	CLASS_1 CACTITLE 13 SOLARIS
MODEL	DESCRIPTION
LP800-A	Dual level Solaris® beacon, Amber dome, Amber LEDs
LP800C-A	Dual level Solaris® beacon, Clear dome, Amber LEDs
	Accessory
LP800-BASE	Din Mount

MicroPulse。Wide Angle

- Utilizes (9) or (18) LEDs; 180-degree light spread
- (12) flash patterns
- UV resistant polycarbonate lens
- Synchronizes with other MicroPulse products
- Three-year warranty



MPSW9-A

MODEL	DESCRIPTION
	Surface mount, 12/24 Vdc, Single-Color
MPSW6-A	(6) LED light head, Amber
MPSW6-W	(6) LED light head, White
	Surface mount, 12/24 Vdc, Single-Color
MPSW9-A	(9) LED light head, Amber
MPSW9-W	(9) LED light head, White
	Surface mount, 12/24 Vdc, Dual-Color
MPSW9-BA	(18) LED light head, Blue/Amber
MPSW9-RA	(18) LED light head, Red/Amber
MPSW9-AW	(18) LED light head, Amber/White
	Accessory
MPSW6-1	Chrome bezel for MPSW6
MPSMW9-1	Chrome bezel for (1) MPSW9

MicroPulse Ultra

- Multiple mounting options for various applications
- Superior warning with high-powered LEDs
- Low-profile design offers wider range of mounting locations, only 0.35" thick
- Single/multi-unit synchronization
- Three-year warranty



M	IPS	30	ΛI	1-4

MODEL	DESCRIPTION
	MicroPulse _® Ultra 3
MPS300U-A	(3) LED light head, Amber
MPS300U-W	(3) LED light head, White
	MicroPulse _® Ultra 6
MPS600U-AA	(6) LED light head, Amber/Amber
MPS600U-WW	(6) LED light head, White/White
	MicroPulse _® Ultra 12
MPS1200U-AA	(12) LED light head, Amber/Amber
	Accessories
MPSUM6-1	Chrome bezel for (1) MicroPulse Ultra 6
MPSUM6-2	White bezel for (1) MicroPulse Ultra 6
MPSUM12-1	Chrome bezel for (1) MicroPulse Ultra 12
MPSUM12-2	White bezel for (1) MicroPulse Ultra 12
MPSUM3-1	Chrome bezel for (1) MicroPulse Ultra 3
MPSUM3-2	White bezel for (1) MicroPulse Ultra 3

MicroPulse_® Ultra Dual

- Super low-profile design offers wide range of mounting options
- Flash as a solid or dual color lighthead
- Superior warning with (12) and (24) high-powered LEDs
- Multiple units are synchronizable and can flash simultaneously or alternately
- (18) selectable flash patterns
- Three-year warranty



MPS1220U-AW

CLASS 1

MODEL	DESCRIPTION
	MicroPulse 6 Ultra, Dual-Color
MPS620U-BA	12-LED light head, (6) Blue/(6) Amber
MPS620U-RA	12-LED light head, (6) Red/(6) Amber
MPS620U-WA	12-LED light head, (6) White/(6) Amber
	MicroPulse 12 Ultra, Dual-Color
MPS1220U-BA	24-LED light head, (12) Blue/(12) Amber
MPS1220U-RA	24-LED Light head, (12) Red/(12) Amber
MPS1220U-AW	24-LED light head, (12) White/(12) Amber
	Accessories
MPSUM6-1	Chrome bezel for (1) MicroPulse Ultra 6
MPSUM6-2	White bezel for (1) MicroPulse Ultra 6
MPSUM12-1	Chrome bezel for (1) MicroPulse Ultra 12
MPSUM12-2	White bezel for (1) MicroPulse Ultra 12
MPSUM3-1	Chrome bezel for (1) MicroPulse Ultra 3
MPSUM3-2	White bezel for (1) MicroPulse Ultra 3

IMPAXX_® 6

- SpectraLux™ multi-color LED technology
- Solaris_® LED reflector technology
- Fully-encapsulated waterproof housing
- (25) flash patterns
- Five-year warranty



IPX600B-A

	CLASS 1) CACTitle 13 SOLARIS
MODEL	DESCRIPTION
IPX600B-A	(6) LEDs Amber, Single color, Clear off-axis lens, horizontal mount
IPX620B-WA	(6) Amber/(6) White LEDs, Clear off-axis lens, horizontal mount

SignalTech... LED Lights

- Reflector cell technology enhances brightness and reduces sunlight washout
- Enhances lens design for uniform pattern
- Solid-state components are potted to withstand rugged road conditions





607106-02SB

607102-02SB

CLASS 1 CAC Title 13

MODEL	DESCRIPTION
	Random Flashing Light Kits, 12-24V, 71 quad FPM
607123-02SB	Amber, 4" round (PAR 36) kit
607101-02SB	Amber, 6" oval kit
	STT, Turn, and Backup LED Light Kit Models, 12-24V
607100-04SB	Red, 4" round STT
607102-02SB	Amber, 4" round, turn
607124-05SB	White, 4" round Backup light
607105-04SB	Red, 6" oval STT
607106-02SB	Amber, 6" oval turn
607125-05SB	White, 6" oval Backup light

Corner LED System (416910/416900)

- Suitable for external and internal use
- (19) built-in selectable flash patterns
- Multiple heads can be synchronized and can flash simultaneously or alternately
- 12-LEDs per light head
- Available in single and dual color models
- Two mounting options; bezel for surface mounting or can be installed in a head lamp
- Three-year warranty



MODEL DESCRIPTION	
	Single color, single-head in-line Corner LED: (1) LED head with in-line flash and cables and black bezel
416910-A	Single corner LED light head with in-line flasher, Amber
416910-W	Single corner LED light head with in-line flasher, White
	Dual color, single-head in-line Corner LED: (1) LED head with in-line flash and cables and black bezel
416900-BA	Dual corner LED light head with in-line flasher, Blue/Amber
416900-RA	Dual corner LED light head with in-line flasher, Red/Amber
416900-AW	Dual corner LED light head with in-line flasher, Amber/White
	Accessories
416900-BZC	Chrome bezel for 416900/416910 series
416900-BZW	White bezel for 416900/416910 series





QuadraFlare_® 4x3

- Enhanced lens design provides outstanding performance to meet various industry lighting specifications
- Offered with built-in flasher featuring a variety of selectable patterns
- Single model offers both "split" and "solid" flashing capabilities
- LEDs offered in Amber, Blue, Green, Red or White
- Optional chrome-plated trim bezel available
- Five-year warranty



QL43-AA

CLASS 1	CAC Title 13	SOLARIS

MODEL	DESCRIPTION
	Warning lights with color lens and built-in flasher
QL43-AA	Amber LEDs, Amber len
QL43-BB	Blue LEDs, Blue lens
QL43-GG	Green LEDs, Green lens
QL43-RR	Red LEDs, Red lens
	Warning lights with Clear lens and built-in flasher
QL43C-AA	Amber LEDs, Clear lens
QL43C-BB	Blue LEDs, Clear lens
QL43C-GG	Green LEDs, Clear lens
QL43C-RR	Red LEDs, Clear lens
QL43C-WW	White LEDs, Clear lens
	Warning lights, split color with clear lens and built-in flasher
QL43C-AW	Amber/White LEDs, Clear lens
QL43C-RA	Red/Amber LEDs, Clear lens
QL43C -RW	Red/White LEDs, Clear lens
	Brake/Tail/Turn, Backup and Turn Lights
QL43-BACKUP	Backup light, White LEDs, Clear Lens
QL43-BTT	Brake/Tail/Turn, Red LEDs, Red Lens
QL43-TURN	Turn light, Amber LEDs, Amber Lens
	Accessory
QL43MC	Trim bezel, Chrome with gasket

QuadraFlare_® 6x4

- Offered with built-in flasher featuring a variety of selectable patterns
- Single model offers both "split" and "solid" flashing capabilities
- Stop/Tail/Turn, Turn Arrow and Backup light models also available
- LEDs offered in Amber, Blue, Green, Red and White
- Optional chrome-plated trim bezel available
- Five-year warranty



QL64-AA



MODEL	DESCRIPTION
	Warning lights with color lens and built-in flasher
QL64-AA	Amber LEDs, Amber lens
QL64-BB	Blue LEDs, Blue lens
QL64-GG	Green LEDs, Green lens
QL64-RR	Red LEDs, Red lens
	Warning lights with Clear lens and built-in flasher
QL64C-A	Amber LEDs, Clear lens
QL64C-B	Blue LEDs, Clear lens
QL64C-G	Green LEDs, Clear lens
QL64C-R	Red LEDs, Clear lens
QL64C-W	White LEDs, Clear lens
	Brake/Tail/Turn, Arrow, Turn, and Backup lights
QL64-BTT	Stop/Tail/Turn, Red LED, Red lens
QL64-ARROW	Turn arrow, Amber LED, Amber lens
QL64-TURN	Turn light, Amber LED, Amber lens
QL64-BACKUP	Backup light, White LED, Clear lens
	Accessory
QL64MC	Trim bezel, Chrome with gasket

QuadraFlare_® 7x3

- Available with built-in flasher featuring a variety of OEM friendly selectable patterns
- LEDs offered in Amber, Blue, Green, Red and White
- Optional chrome-plated trim bezel available
- Five-year warranty



CLASS 1 CAC Title 13

SOLARIS

MODEL	DESCRIPTION
	Warning lights with color lens and built-in flasher
QL73-AA	Amber LEDs, Amber lens
QL73-BB	Blue LEDs, Blue lens
QL73-GG	Green LEDs, Green lens
QL73-RR	Red LEDs, Red lens
	Warning lights with Clear lens and built-in flasher
QL73C-AA	Amber LEDs, Clear lens
QL73C-BB	Blue LEDs, Clear lens
QL73C-GG	Green LEDs, Clear lens
QL73C-RR	Red LEDs, Clear lens
QL73C-WW	White LEDs, Clear lens
	Split-LED warning lights with Clear lens and built-in flasher
QL73C-AW	Amber/White LEDs, Clear lens
QL73C-BA	Blue/Amber LEDs, Clear lens
QL73C-RA	Red/Amber LEDs, Clear lens
	Accessory
QL73MC	Trim bezel, Chrome with gasket

QuadraFlare_® 9x7

- Features unique Quad-X patterns
- Available with built-in flasher featuring a variety of OEM friendly selectable patterns
- LEDs offered in Amber, Blue, Green, Red and White
- Optional chrome-plated trim bezel available
- Five-year warranty



QL97XF-A

CLASS 1 CAC Title 13

MODEL	DESCRIPTION
	9x7 Warning lights with color lens and built-in flasher
QL97-AA	Amber LEDs, Amber lens
QL97-BB	Blue LEDs, Blue lens
QL97-GG	Green LEDs, Green Lens
QL97-RR	Red LEDs, Red lens
	9x7 Warning lights with Clear lens and built-in flasher
QL97C-AA	Amber LEDs, Clear lens
QL97C-BB	Blue LEDs, Clear lens
QL97C-GG	Green LEDs, Clear lens
QL97C-RR	Red LEDs, Clear lens
QL97C-WW	White LEDs, Clear lens
	9x7 Split-LED warning lights with Clear lens and built-in flasher
QL97C-AW	Amber/White LEDs, Clear lens
QL97C-BA	Blue/Amber LEDs, Clear lens
QL97C-BW	Blue/White LEDs, Clear lens
QL97C-RA	Red/Amber LEDs, Clear lens
QL97C-RB	Red/Blue LEDs, Clear lens
QL97C-RG	Red/Green LEDs, Clear lens
QL97C-RW	Red/White LEDs, Clear lens
	Brake/Tail/Turn, Arrow, Turn, and Backup lights
QL97-BTT	Brake/Tail/Turn, Red LEDs, Red lens
QL97-ARROW	Arrow, Amber LEDs, Amber lens
QL97-BACKUP	White LEDs, Clear lens
	Accessory
QL97MC	Trim bezel, Chrome with gasket

QuadraFlare_® DOT

- Enhanced lens design provides outstanding performance to meet various industry lighting specifications
- DOT lens for use in backend boxes
- Flasher required for operation
- Weather tight connecter
- Sync flashing capability with DOT system flasher
- LEDs offered in Amber, Blue, Green, Red or White
- Brake/Tail/Turn and Backup light models also available
- Five-year warranty



CLASS 1 CACTITLE 13 SOLARIS

		CLASS I CACTITIE 13 SOLARIS
MODEL	DESCRIPTION	
	4x3 DOT, Single Color, Color DOT lens (No built-in flasher) with Weather tight Connector	
QL43D-A	Amber LEDs, Amber lens	
QL43D-B	Blue LEDs, Blue lens	
QL43D-G	Green LEDs, Green lens	
QL43D-R	Red LEDs, Red lens	
QL43D-W	White LEDs, White lens	
	4x3 DOT, Dual Color, Clear DOT lens (No built-in flasher) with Weather tight Connector	
QL43DD-AB	Amber/Blue LEDs, Clear lens	
QL43DD-AG	Amber/Green LEDs, Clear lens	
QL43DD-AW	Amber/White LEDs, Clear lens	
QL43D-RA	Red/Amber LEDs, Clear lens	
	4x3 DOT Brake/Tail/Turn and Backup lights	
QL43D-BTT	Brake/Tail/Turn, Red LEDs, Red lens	
QL43D-BACKUP	Backup, White LEDs, Clear lens	
	7x3 DOT, Dual Color, Clear DOT lens (No built-in flasher) with Weather tight Connector	
QL73DD-AB	Amber/Blue LEDs, Clear lens	
QL73DD -AG	Amber/Green LEDs, Clear lens	
QL73DD -AW	Amber/White LEDs, Clear lens	
QL73DD -RA	Red/Amber LEDs, Clear lens	
	7x3 DOT Brake/Tail/Turn and Backup lights	
QL73D -BTT	Brake/Tail/Turn, Red LEDs, Red lens	
QL73D -BACKUP	Backup, White LEDs, Clear lens	

XStream™

- Low-profile design
- Available in single or dual head models
- Each model features two recessed buttons, one to change flash pattern and other for color mode
- (25) flash patterns
- Choice of cigarette plug or wired models
- Five-year warranty



XSM1-WAG

MODEL	DESCRIPTION	
	Single head, multicolor LEDs, wire leads, sync capability, Includes versatile mounting brackets	
XSM1-WAG	18-LED light head; 6-LED White, 6-LED Amber, 6-LED Green	
	Single head, multicolor LEDs cigarette plug, on/off and steady burn switches, Includes versatile mounting brackets	
XSM1C-WAG	18-LED light heads; 6-LED White, 6-LED Amber, 6-LED Green	
	Dual head, multicolor LEDs, wire leads, sync capability, Includes versatile mounting brackets	
XSM2-WAG	(2) 18-LED light heads; 6-LED White, 6-LED Amber, 6-LED Green	
	Dual head, multicolor LEDs, cigarette plug, on/off and steady burn switches, Includes versatile mounting brackets	
XSM2C-WAG	(2) 18-LED light heads; 6-LED White, 6-LED Amber, 6-LED Green	
	Accessories	
XSMBKT01	Visor mount kit for use with single or dual head models	
XSMBKT02	Adjustable, swivel mount for single or dual head models	
XSMBKT03	Headline mount bracket for single or dual head models	

SL8S-A

Latitude... SignalMaster...

- Solaris_® LED reflector technology
- ROC (Reliable Onboard Circuitry™) technology
- Available in 6-head or 8-head models
- Three-LEDs per light head
- Both interior and exterior mounting brackets are available; compatible with Federal Signal's SignalMaster™ brackets
- Innovative co-extrusion, polycarbonate housing provides moisture resistance

(6) Amber LED reflectors, SignalMaster Economy Controller

(8) Amber LED reflectors, SignalMaster Economy Controller

(8) Amber LED reflectors, SignalMaster Economy Controller

(8) Amber LED reflectors, SignalMaster Economy Controller, 50-ft cable

• Each model includes left, right and center-out warning signals

DESCRIPTION 6-head, 24.2" model

8-head, 31.6" model

8-head, 48" model

Five-year warranty


SL6S-A

SL8S-A

SL8S-A-50

SI 8S-A48

SL8S-A48-50



8200S	Si	gna	lMa	ster _™
8200S	Si	gna	lMa	ster _™

- Available in 6-head or 8-head models
- Three-LEDs per light head
- 18" whip with water-tight connector standard on all units
- Selectable 15-ft and 30-ft extension cables required
- (14) selectable flash patterns
- Aluminum housing with rail design compatible with (7) mounting brackets
- Optional 8-button controller available
- 12 Vdc Nominal
- Three-year warranty



8200SM8-A-51

MODEL	DESCRIPTION
8200SM8-A-51	8200S SignalMaster, 8-head, Amber, 51"
8200SM8-A-42	8200S SignalMaster, 8-head, Amber, 42"
8200SM6-A	8200S SignalMaster, 6-head, Amber, 31"
	Accessories
SMCABLE-15	15-ft SignalMaster cable, discrete
SMCABLE-30	30-ft SignalMaster cable, discrete
SMCONTROL	SignalMaster controller, cable length 20-ft

8200S SignalMaster... Arrow

• Arrow style lights available in 16-head and 10-head versions

15-ft SignalMaster cable, discrete

30-ft SignalMaster cable, discrete

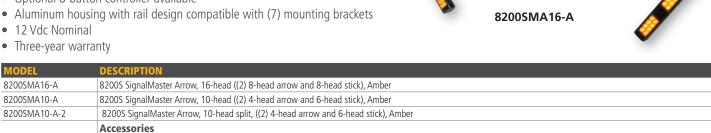
SignalMaster controller, cable length 20-ft

- 18" whip with water-tight connector standard on all units
- Selectable 15-ft and 30ft extension cables required
- (7) selectable flash patterns
- Optional 8-button controller available

SMCABIF-15

SMCABLE-30

SMCONTROL





Wireless VisiBeam_®

- Ergonomically designed wireless transmitter operates at over 100-ft
- Up to (4) transmitters programmable to operate (1) light
- "Gradual start" enables pinpoint light beam placement
- Continuous 360-degree horizontal and 140-degree vertical adjustment



MODEL	DESCRIPTION
	Permanent Mount
620200	12 Vdc, 100W, (1) wireless control
	Magnetic Mount with cigarette lighter plug
620201	12 Vdc, 100W, (1) wireless control

Commander. Series Work Lights

- High powered LED work light
- Effective flood light solution
- Adjustable vertical and horizontal mounts
- Vibration resistant construction
- Stainless steel hardware kit and u-bracket included
- 12/24 Vdc
- Three-year warranty



MODEL	DESCRIPTION	
COM1200-RND	1200 Lumen, Round	
COM1200-SQ	1200 Lumen, Square	
COM750-RND	750 Lumen, Round	
COM750-SQ-SB	750 Lumen, Square	

LED Scene Lights

- Features Solaris_® LED reflector technology
- Industry standard mounting dimensions
- Meets GSA K-spec for scene lighting
- Five year warranty



QL97LEDSCENE

	SOLARIS
MODEL	DESCRIPTION
QL97LEDSCENE	Scene light, 9x7, LED, surface mount
QL97LEDSCENE-D	Scene light, 9x7, LED, surface mount with Deutch connector
QL73LEDSCENE	Scene light, 7x3, LED, surface mount
	Accessories
QL97MC	Trim bezel, 9x7, chrome with gasket
QL73MC	Trim bezel, 7x3, chrome with gasket

Commander_® Series

- Generates up to 28K lumens of super bright white light
- Available in 12/24Vdc, 120VAC, or 240VAC
- Regardless of power source same high-powered light output
- Slimmest LED lamp head profile in the industry
- Innovative cooling fins provide higher efficiency and more light
- Advanced lens and arrangement of LEDs generate a uniform flood and spot combination light pattern
- Instant-on at full intensity
- White bezel standard, chrome or Black bezel is optional (select models)
- Five-year warranty





MODEL	DESCRIPTION
	Commander, 20K Lumens
COM120	Spot/flood LED light head, 120VAC
COM120-ON-530SW	On/off switch, side mount bottom-raise pole, 2.75" offset brackets, raised pole indicator, 120VAC
COM120-ON-600-603	On/off switch, tri-pod and quick release bracket, 120VAC
COM20K	Spot/flood LED lighthead, 12/24Vdc
COM20K-ON-530SW	On/off switch, side mount bottom-raise pole, 2.75" offset brackets, raised pole indicator, 12/24Vdc
	Commander, 15K Lumens, 12/24Vdc
COM15K	Spot/flood LED light head
COM15K-530	Side mount bottom-raise pole, 2.75" offset brackets
	Commander LC, 11K Lumens, 12/24Vdc
COMLC11K	Flood LED light head
COMLC11K-540-TW	Side mount pull-up pole, 3.5' offset brackets, top wire exit
COMLC11K-570-ON	Fixed top mount, on/off switch
	Commander LC, 20K Lumens, 12/24Vdc
COMLC20K	Flood LED lamphead
COMLC20K-530SW-H	Side mount bottom-raise pole, 3.5" offset brackets, raised pole indicator
	Commander M, 14K Lumens
COMMS-120	Spot/flood LED light head, 120VAC
COMMS-120-0N-530	On/off switch, side mount bottom-raise pole, 2.75" offset brackets, 120VAC
COMMS-DC	Spot/flood LED light head, 12/24Vdc
COMMS-DC-ON-530	On/off switch, side mount bottom-raise pole, 2.75" offset brackets, 12/24Vdc
	Commander Plus, 28K Lumens
COMX-120	Spot/flood LED light head, 120VAC
COMX-DC	Spot/flood LED light head, 12/24Vdc
	Commander SB, 7K Lumens, 12/24Vdc (Black housing option: -BLA)
COMSB-FLD-CD	Flood lens, white housing, Collins mount
COMSB-FLD-YM	Flood lens, white housing, yoke mount
COMSB-TRP-CD	Trapezoid lens, white housing, Collins mount
COMSB-TRP-YM	Trapezoid lens, white housing, yoke mount
	Commander Strip Lighting
COMSTR-9	9-inch, Compartment light strip, LED
COMSTR-18	18-inch, Compartment light strip, LED
COMSTR-27	27-inch, Compartment light strip, LED
COMSTR-36	36-inch, Compartment light strip, LED
COMSTR-45	45-inch, Compartment light strip, LED
COMSTR-54	54-inch, Compartment light strip, LED
COMSTR-63	63-inch, Compartment light strip, LED
	FireFly Compartment Light, 650 Lumens
COMFF100	Focused Lens, DC, Surface Mount
COMFF110	Flood Lens, DC, Surface Mount

MB1 LED Message Board

- Includes hardware kit with mount brackets and carriage bolts
- Board connects to controller via CAT5 serial cable
- LED display can be "dimmed" to adjust message contrast
- System comes equipped with a default message set
- PC software allows administrator to create custom message sets
- MB1 memory capacity can hold over 500 messages



MB1-A

MODEL	DESCRIPTION
MB1-A	Public Safety messaging system with Amber LED message display and controller, 12-Vdc
MB1-G	Public Safety messaging system with Green LED message display and controller, 12-Vdc

PBX Series Push Bumper

- Mount kit and hardware included
- Center cross plate and uprights are pre-drilled for mounting extra lights
- Heavy duty 4 gauge steel uprights
- 14-gauge steel top channels
- Wide rubber strips measure 2-3/4 inches
- Does not interfere with SRS airbag system
- Lower tube for extra protection and strength
- Includes black stainless steel hardware used on all visible fasteners
- E-coated / Black powder coat for bumpers and top channels
- Three year warranty



PBX06 (lights and speaker, sold separately)

MODEL	DESCRIPTION	
	Push Bumper	
PBX06	Ford F150, Push Bumper	
	Top Channels – order one with each push bumper	
PBX-TC2L-4	Two-light top channel for Chevy Tahoe/ Ford F150 truck bumpers, use with two MPS600, MPS600U, or MPS620U lights (sold separately)	
PBX-TC4L-4	Four-light top channel for Chevy Tahoe/ Ford F150 truck bumpers, use with four MPS600, MPS600U, or MPS620U lights (sold separately)	
	Wing Wrap	
PBXW-FRD15	Ford F150 Wing Wrap	

4300SS Quad Mounting Box

- 3/16-inch stainless steel
- Ideal for weld-on, bolt-on or flat-mount kit mounting
- Includes internal steel mounting frame for use with QL43Z lights
- Quadraflares available in single and dual head versions (sole separately)
- Three year warranty



MODEL	DESCRIPTION	
	4x3 DOT Mounting Box	
4300SS	4-head mount box for QL43Z models	
	Wires and Connectors	
605015-30	30-ft-TPR cable with weather tight connector, for single color heads	
605015-30-D	30-ft-TPR cable with weather tight connector, for dual color heads	
605200D	Kit, weather tight connector, two pin (for single color heads)	
605300D	Kit, weather tight connector, three pin (for dual color heads)	

Mounting Boxes

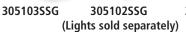
4x3and 7x3 QuadraFlare DOT Mounting Boxes

- Available in 1-, 2- and 3-up versions
- Constructed with 3/16" stainless steel
- Welds to vehicle body
- Sold in pairs
- Includes internal steel mounting frame for 4x3 and 7x3 QuadraFlare DOT
- Pre-punched mounting holes on side for MicroPulse, Ultra 3 (horizontal orientation)
- Open corners to allow for drainage
- Three-year warranty

SignalTech Oval Mounting Boxes

- 1-up, 2-up and 3-up versions
- Cold rolled steel (with zinc plating)
- Welds or bolts to vehicle body
- Sold in pairs
- Fits SignalTech_® LED oval lights
- Three-year warranty







304303SSG (Lights sold separately)

MODEL	DESCRIPTION
	7x3 DOT Quadraflare Mounting Boxes
307301SSG	1-up pair for QL73D models
307302SSG	2-up pair for QL73D models
307303SSG	3-up pair for QL73D models
	4x3 DOT QuadraFlare Mounting Boxes
304301SSG	1-up pair for QL43D models
304302SSG	2-up pair for QL43D models
304303SSG	3-up pair for QL43D models
	SignalTech Oval Mounting Boxes
305101SSG	1-up pair for SignalTech LED oval models
305102SSG	2-up pair for SignalTech LED oval models
305103SSG	3-up pair for SignalTech LED oval models

DOT System Flasher

- Two-programmable modes of operation, priority to mode 2
- Power pass-through feature
- (14) Flash patterns
- SAE compliant, true random flash pattern
- Potted PC board in polycarbonate housing
- Removable wiring headers and fast disconnect power block for easy serviceability
- Individual zone activation
- Supports Spectralux_® dual color feature
- Total system power up to 35 Amps
- Three-year warranty



MODEL	DESCRIPTION		
605010	8-channel, 4-zone flasher		
	Cables		
605010-30	30-ft TPR cable with weather tight connector		
605010-60	60-ft TPR cable with weather tight connector		
605010-30-D	30-ft TPR cable with weather tight connector		
605010-60-D	60-ft-TPR cable with weather tight connector, for single color heads		
605200D	Kit, weather tight connector, two pin (for single color heads)		
605300D	Kit, weather tight connector, three pin (for dual color heads)		

25

IPX602B-WPL

IMPAXX® Wing Plow Light

- Solaris LED reflector technology
- Superior warning with (6) high-powered LEDs
- Lighthead is fully encapsulated in a cast aluminum housing
- Suitable for mounting on wing plow tips
- Rugged weather resistant TPR cable with weather tight connector
- Flasher required for operation as part of a complete DOT lighting package
- SAE Class 1, J595
- Five-year warranty

MODEL	DESCRIPTION
IPX602B-WPL	Horizontal IPX Wing Plow Light, Clear lens, Amber

2012 Series Backup Alarms

- Alarms have a wide range of decibel and voltage options
- Solid-state design protects and resists the effects of vibration
- Sealed unit protects internal components from moisture and contaminants



MODEL	DESCRIPTION
210238-S	2012 Alarm, 87 dB(A), 12-24 Vdc, stud terminals
210239-S	2012 Alarm, 97 dB(A), 12-24 Vdc, stud terminals
210240-S	2012 Alarm, 102 dB(A), 12-24 Vdc, stud terminals

Evacuator_® Plus and Specialty Alarms

- Alarms have a wide range of decibel and voltage options
- Solid-state design protects and resists the effects of vibration
- Sealed unit protects internal components from moisture and contaminants







2103330SSG

DESCRIPTION
Evacuator Plus Models
Dual-function, 12-48 Vdc, 87 dB
Dual-function, 12-48 Vdc, 97 dB
Dual-function, 12-48 Vdc, 107 dB
Dual-function, 12-48 Vdc, 112 dB
Reactor Model
107 dB and 112 dB (manually adjustable), 12-24 Vdc

Mobile Camera Systems

- 5.6" TFT color LCD monitor
- Automatic triggering through individual camera trigger wires
- Individual camera setting that is normal view or mirror-image view
- Easy to set-up with minimal connections
- Two-year warranty



MODEL	DESCRIPTION		
	Mobile Camera System Kit		
CAMSET56-NTSC-2	5.6" Monitor Mobile Camera System (5.6" Monitor, (1) CAMCCD-REARNTSC, (1) 65.5-ft camera cable)		
CAMSET70-NTSC4B	7.0" Monitor Mobile Camera System (7.0" Monitor, (1) CAMCCD-REARNTSC, (1) 65.5-ft camera cable)		
	Additional Camera options		
CAMCCD-REARNTSC	Rear-view camera, Sony CCD, 16 IR LEDs and photosensor for night vision, microphone, IP68		
CAMCCD-FLSHNTSC	Flush-mount camera, Sony CCD, IP68		
	Additional Cable options		
CAMCABLE-5	16.5' (5 m) camera extension cable with waterproof connector		
CAMCABLE-10	33' (10 m) camera extension cable with waterproof connector		
CAMCABLE-15	49' (15 m) camera extension cable with waterproof connector		
CAMCABLE-20	65.6' (20 m) camera extension cable with waterproof connector		
CAMCABLE-40	131.2' (40 m) camera extension cable with waterproof connector		

27

www.fedsig.com





Main Office / Factory

2645 Federal Signal Drive, University Park, IL 60484

Tel.: 800-824-0254

E-Mail: amberorders@fedsig.com

Web: www.fedsig.com